

CREATING BLOG USING WORDPRESS

A PROJECT REPORT

Submitted by

APARNASAKTHI V (2020311006)

in partial fulfillment for the course of

DIGITAL MARKETING

for

NAAN MUDHALVAN

B. TECH-PETROLEUM ENGINEERING AND TECHNOLOGY

7th SEMESTER

DEPARTMENT OF APPLIED SCIENCE AND TECHNOLOGY

ALAGAPPA COLLEGE OF TECHNOLOGY

ANNA UNIVERSITY: CHENNAI 600025

ACKNOWLEDGEMENTS

First and foremost, we would like to express our deep sense of gratitude to our faculty mentor **Dr. M. YUVARANI**, Department of Applied Science and Technology, Anna University, for her excellent guidance, counsel, continuous support and patience.

We are thankful to the Industrial mentor **MR. ABDUL MALICK** for the valuable suggestions, which helped us to improve the quality of this project work.

TABLE OF CONTENTS

CHAPTER NO.	TITLE	PAGE NO.
1	INTRODUCTION	
	1.1 BLOG	1
	1.2 WORDPRESS	1
	1.3 BLOG USING WORDPRESS	1
2	PROJECT DEFENITION	
	2.1 ABOUT APZ N VINZ	4
3	METHODOLOGY	7
4	RESULT	
	4.1 ADVANTAGES	24
	4.2 DISADVANTAGES	24
	4.3 APPLICATIONS	25
4	CONCLUSION	27

CHAPTER 1

INTRODUCTION

1.1 BLOG: A blog is a type of website or online platform that primarily focuses on written content in the form of articles, posts, or entries. These entries, often called "blog posts," are typically displayed in reverse chronological order, with the most recent post appearing at the top of the page. Blogs can cover a wide range of topics, including personal experiences, hobbies, interests, professional expertise, news, and more.

Key Aspects of Blog:

- **Written Content:** Blogs feature written articles or posts.
- **Reverse Chronological Order:** Posts are displayed with the newest at the top.
- **Interactivity:** Readers can leave comments on posts.
- **Categories and Tags:** Posts are categorized or tagged for easy navigation.
- **Personal or Professional:** Blogs can be personal or used for professional purposes.
- **Customization:** Bloggers can customize the design and layout.

1.2 WORDPRESS: WordPress is a popular, open-source content management system (CMS) used for creating and managing websites and blogs. It is known for its flexibility, user-friendliness, and extensibility, making it one of the most widely used platforms for building websites of all types, from simple personal blogs to complex e-commerce sites and corporate web portals.

1.3 BLOG USING WORDPRESS: Creating a blog using WordPress is a straightforward process. WordPress is a popular content management system (CMS) that offers a user-friendly interface and a wide range of customization options. Here's a step-by-step guide on how to set up your own blog using WordPress:

Step 1: Choose a Domain and Hosting

- **Domain Name:** Decide on a domain name that represents your blog's topic or brand. Try to keep it short, memorable, and relevant to your niche.
- **Hosting Provider:** Choose a reliable hosting provider. Some popular options are Bluehost, Site Ground, and HostGator. You'll need to sign up for a hosting plan and a domain name (many hosting providers offer domain registration services).

Step 2: Install WordPress

- **One-Click Install:** Most hosting providers offer a one-click installation for WordPress. Log in to your hosting account, navigate to your control panel (cPanel), and look for the "WordPress" or "One-Click Install" option. Follow the instructions to install WordPress on your domain.
- **Manual Installation:** If your hosting provider doesn't offer a one-click installation, you can install WordPress manually. Download the latest version of WordPress from WordPress.org, and follow the installation instructions provided on the website.

Step 3: Configure WordPress

- **Access Your WordPress Dashboard:** After installation, you can access your WordPress dashboard by visiting "yourdomain.com/wp-admin" and logging in with the credentials you set during the installation.
- **General Settings:** In the dashboard, go to "Settings" and configure the basic settings, including your site title, tagline, and time zone.

Step 4: Choose a Theme

Appearance: In the dashboard, go to "Appearance" and then "Themes." You can choose from the free themes available in the WordPress repository or purchase a premium theme from a marketplace like Theme Forest. Install and activate your chosen theme.

Step 5: Install Essential Plugins

- **Plugins:** Plugins enhance the functionality of your blog. Some essential plugins to consider include:

- Yoast SEO: For search engine optimization.
- A kismet Anti-Spam: To combat comment spam.
- Updraft Plus: For automated backups.
- Word fence Security: To improve site security.

Step 6: Create Your Blog Posts

Posts: Start creating your blog content. In the dashboard, go to "Posts" and click "Add New." Write and format your blog posts using the built-in editor.

Step 7: Organize Content

Categories and Tags: Categorize your posts to make it easier for readers to navigate your blog. Use tags to further classify content.

Step 8: Customize Your Blog

Customizer: In the dashboard, go to "Appearance" and then "Customize." Here, you can change your site's colors, fonts, and other design elements.

Step 9: Add Essential Pages

Pages: Create essential pages such as "About," "Contact," and a "Privacy Policy" page. These can be added through "Pages" in the dashboard.

Step 10: Configure SEO Settings

SEO Optimization: Use the Yoast SEO plugin to optimize your blog for search engines. This includes adding meta titles, descriptions, and optimizing your content.

Step 11: Promote Your Blog

- Social Media Integration: Connect your blog to your social media profiles to promote your content.
- Email Marketing: Consider setting up an email newsletter to keep your readers engaged.
- Engage with Your Audience: Respond to comments, engage on social media, and build a community around your blog.

CHAPTER 2

PROJECT DEFENITION

The project involves developing a WordPress blog for APZ N VINZ Elite Fashion Store, aimed at showcasing fashion trends and engaging with their target audience. It encompasses WordPress setup, theme customization, content creation, SEO optimization, and the integration of essential plugins. The goal is to enhance the store's online presence and position the blog as a valuable resource in the fashion industry, catering to both existing and potential customers.

2.1 ABOUT APZ N VINZ:



Are you searching for the perfect fashion destination that will cater to your desire for style and elegance? Look no further than APZ N VINZ Elite Fashion Store. This high-end fashion boutique is a haven for fashion enthusiasts who want to stay ahead of the trends and embrace the utmost sophistication.

A World of Fashion Excellence

APZ N VINZ Elite Fashion Store stands out for its commitment to curating the best and most exclusive clothing, accessories, and footwear. It is a store that blends opulence and class, offering a diverse range of products that are sure to cater to any fashion lover's taste.

Impeccable Collections for All Occasions

Whether you're attending a red-carpet event or simply want to elevate your everyday style, APZ N VINZ Elite Fashion Store has got you covered. Their collection features an array of clothing items for both men and women, ranging from formal wear to casual outfits.

For women, you can find elegant dresses, tailored suits, stylish tops, and chic skirts. Men can choose from dapper suits, impeccably tailored shirts, and stylish trousers. The store also offers a selection of accessories, including handbags, belts, and jewellery, to complete your perfect look.

Quality and Craftsmanship

At APZ N VINZ Elite Fashion Store, quality is never compromised. Each garment is crafted with precision and made from the finest materials available. From the fabric to the stitching, every detail is taken into account to ensure the highest standards of excellence.

With a focus on craftsmanship, the store collaborates with talented designers and artisans who have a passion for creating garments that exude elegance and style. APZ N VINZ Elite Fashion Store is your guarantee of impeccable craftsmanship that you can rely on.

A Personalized Shopping Experience

At APZ N VINZ Elite Fashion Store, customers are treated to a personalized shopping experience. The knowledgeable and friendly staff are always ready to assist you in finding the perfect outfit or accessory that suits your taste and style.

Visit APZ N VINZ Elite Fashion Store Today

If you're in search of a fashion store that embodies style, elegance, and luxury, look no further than APZ N VINZ Elite Fashion Store. From opulent dresses to sophisticated suits, this store has everything you need to create a fashion statement that is truly your own.

Visit APZ N VINZ Elite Fashion Store's website or their physical location to explore their exquisite collections and discover a world of fashion that celebrates individuality and grace.



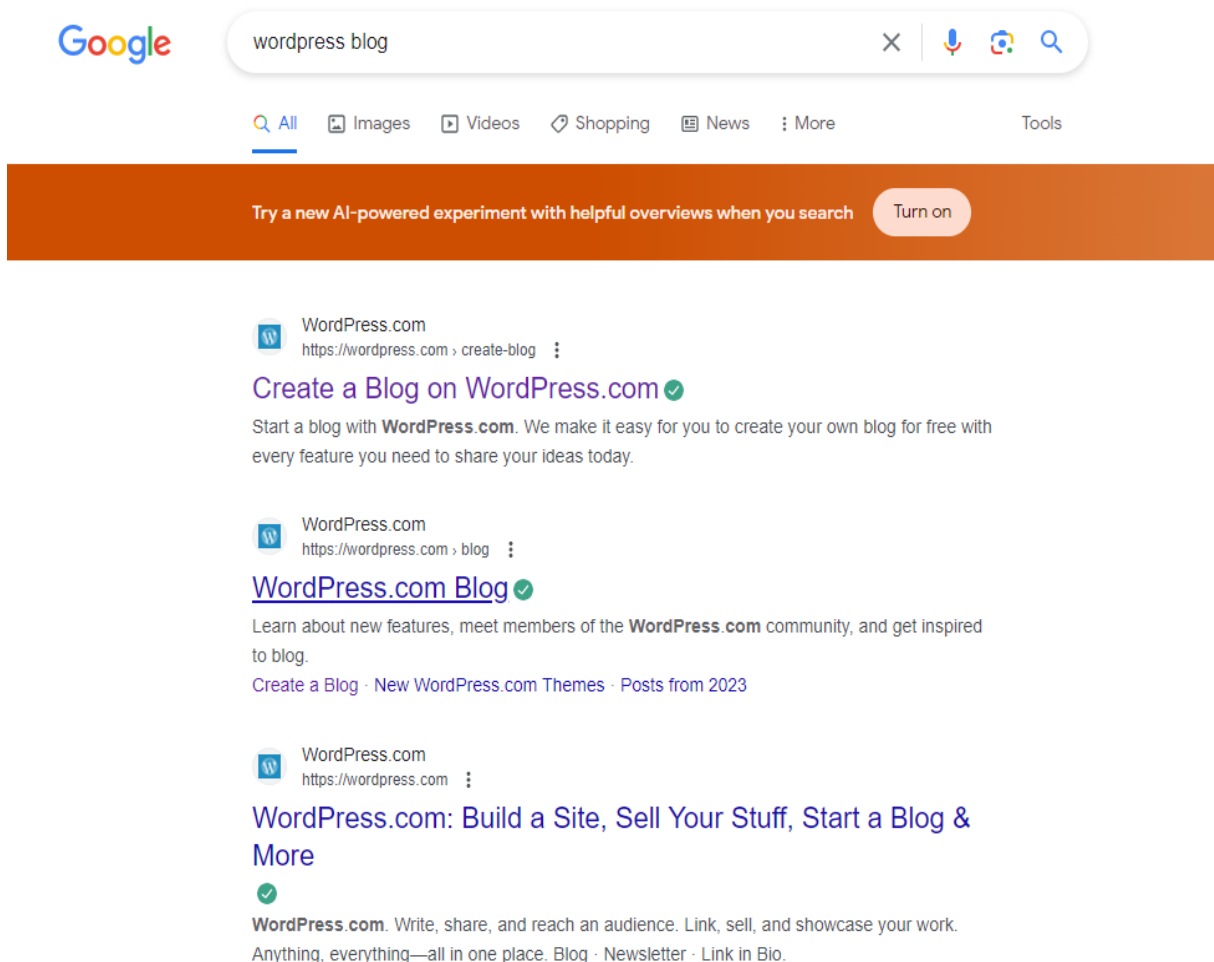
CHAPTER 3

METHODOLOGY

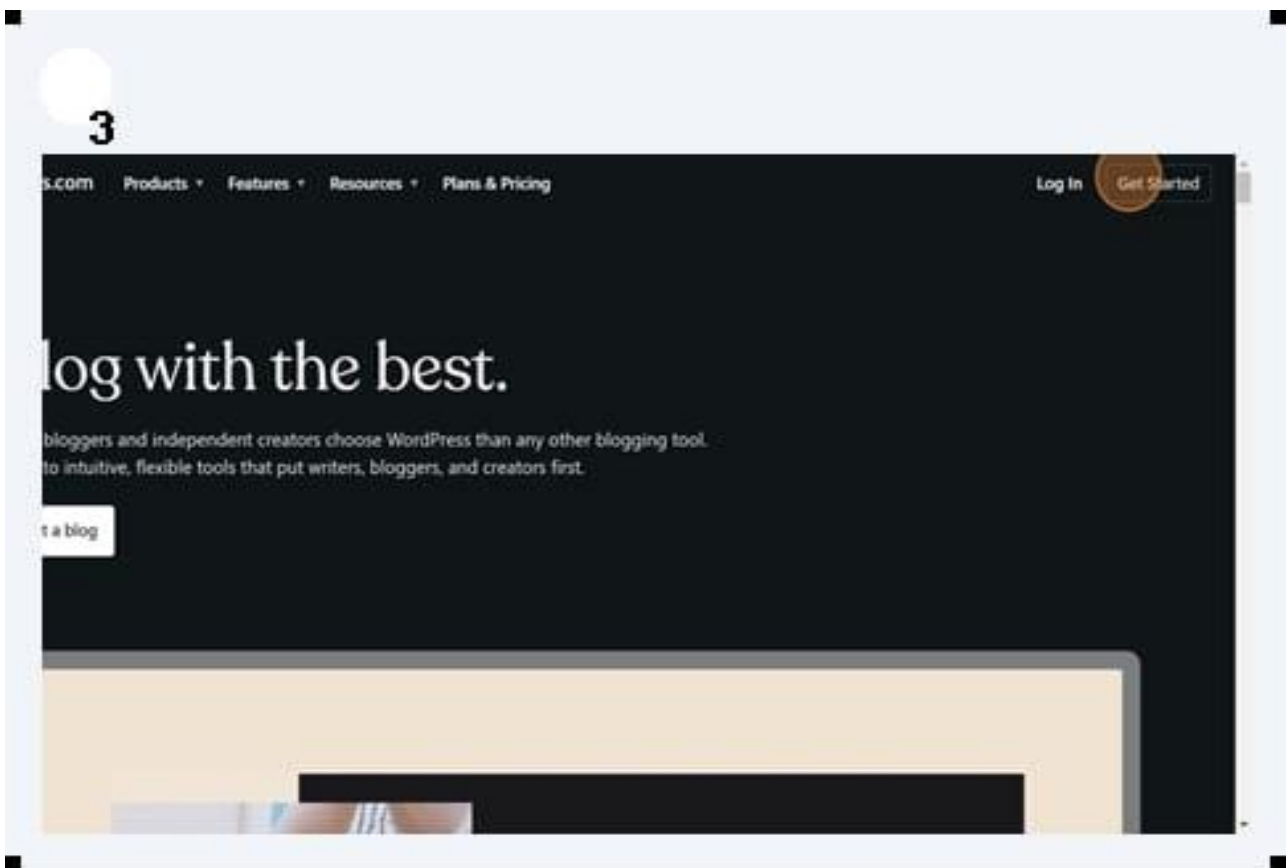
In this project, we aim to create a dynamic and user-friendly blog using the WordPress platform. Our goal is to design an appealing and responsive website that not only showcases compelling content but also offers a seamless user experience. We will customize the theme, configure essential plugins, optimize for SEO, and implement a user-friendly content management system, enabling effortless content creation and management. This WordPress blog will serve as a platform to share valuable information, engage with the audience, and establish an online presence effectively.

The following methods are followed in the project:

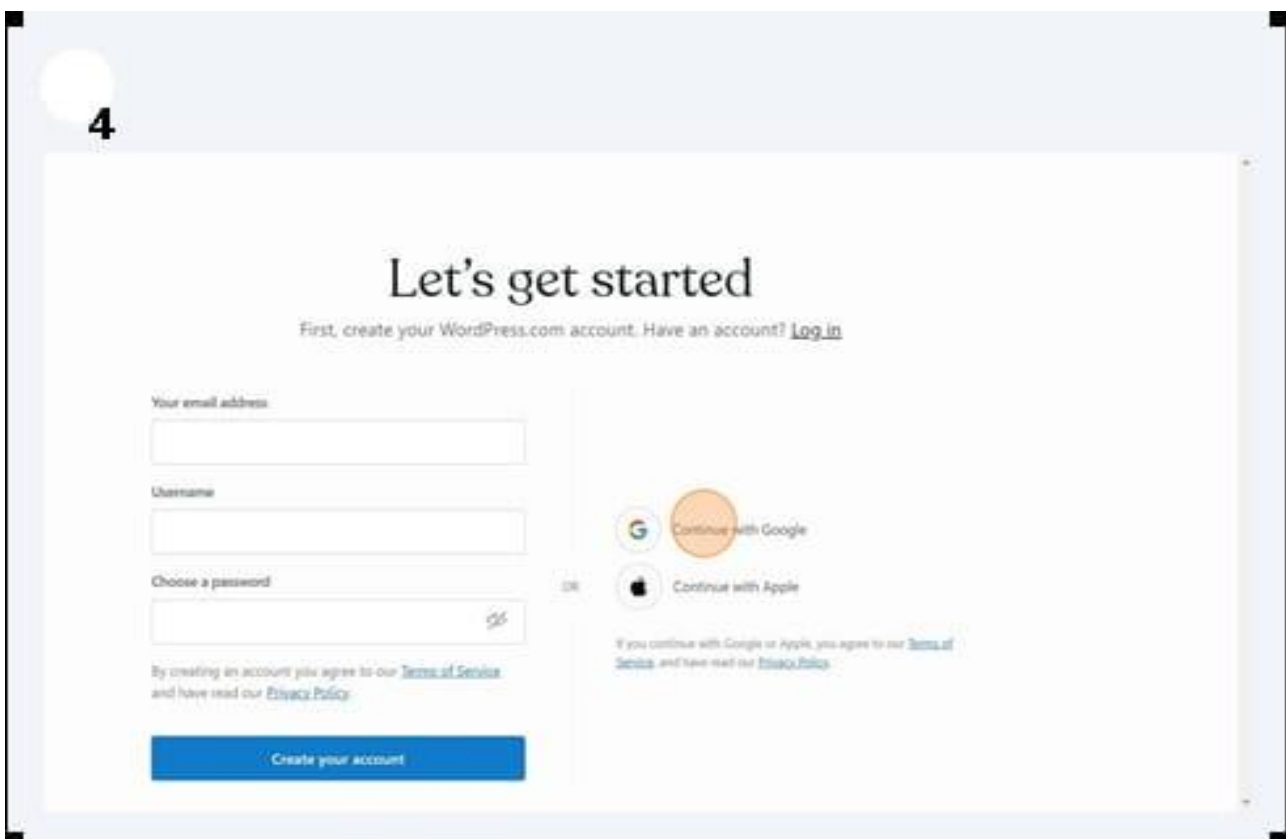
1. Navigation: <https://wordpress.com/create-blog/>
2. Search for “WordPress Blog”:



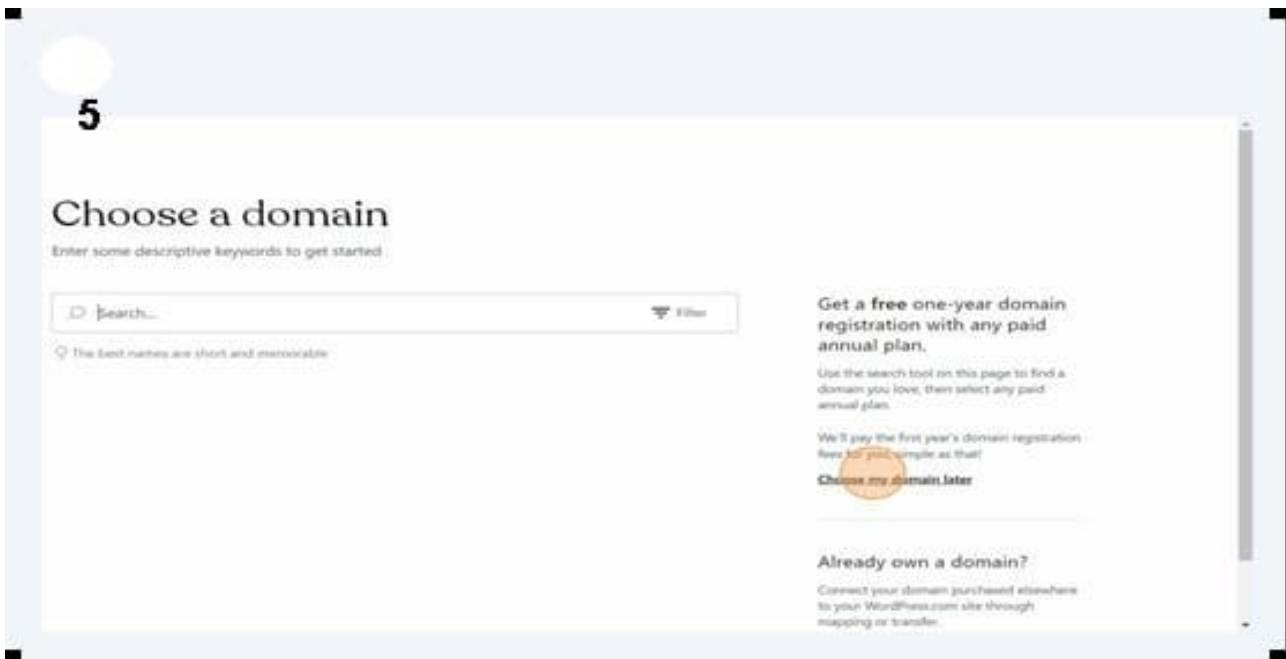
3. Click “Get started”:



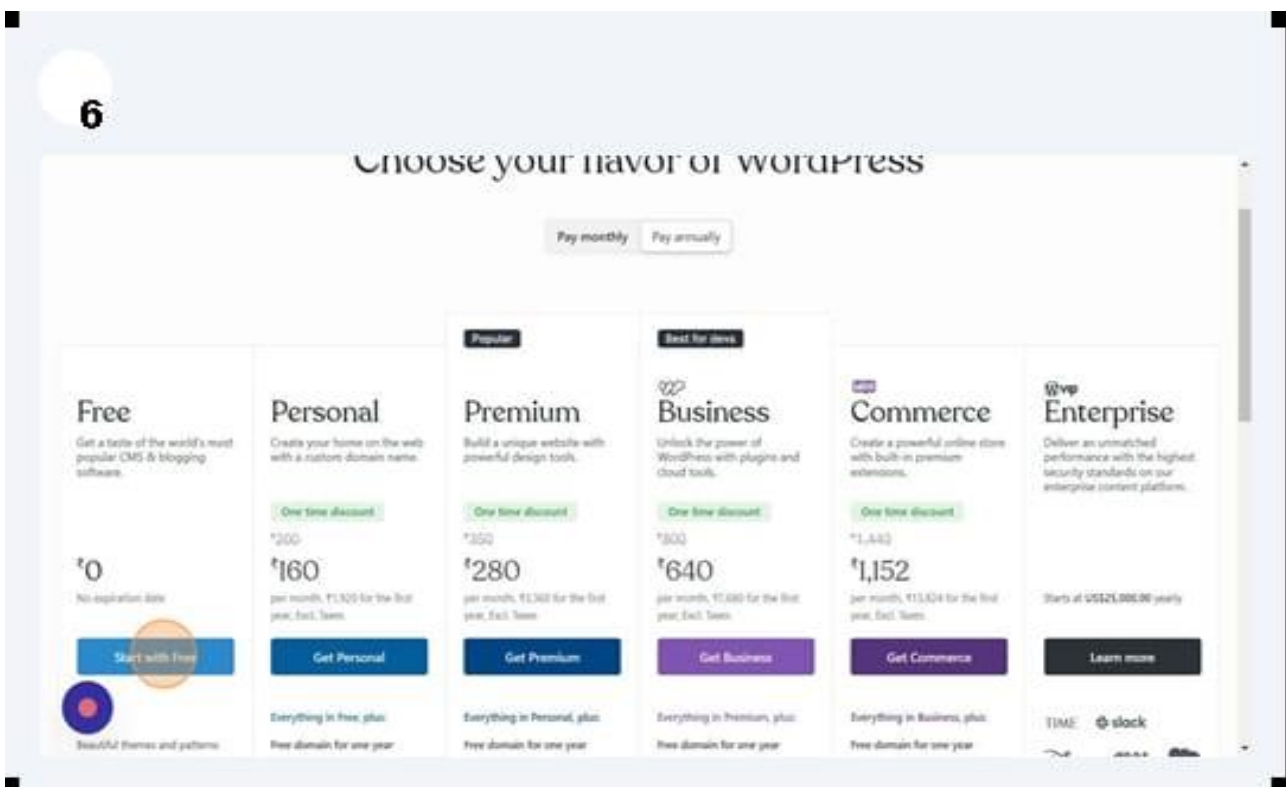
4. Sign up with Google or Email:



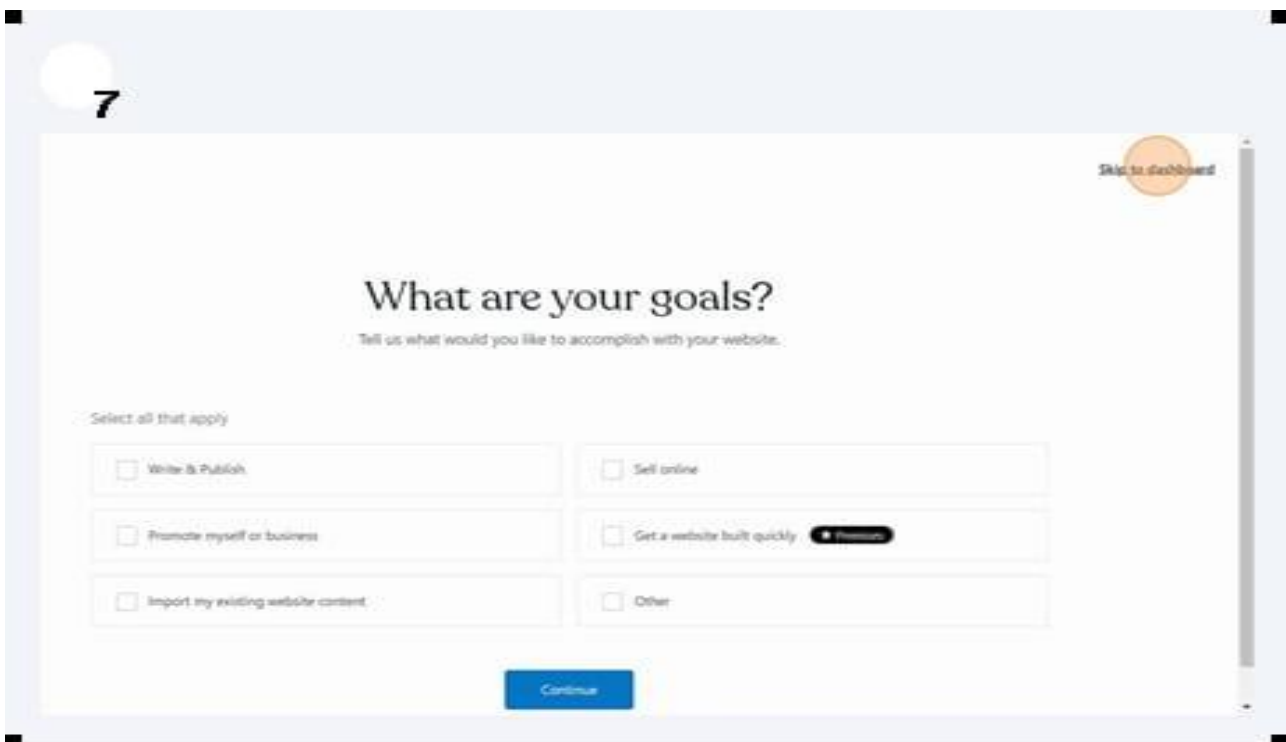
5. Click “Choose my domain”:



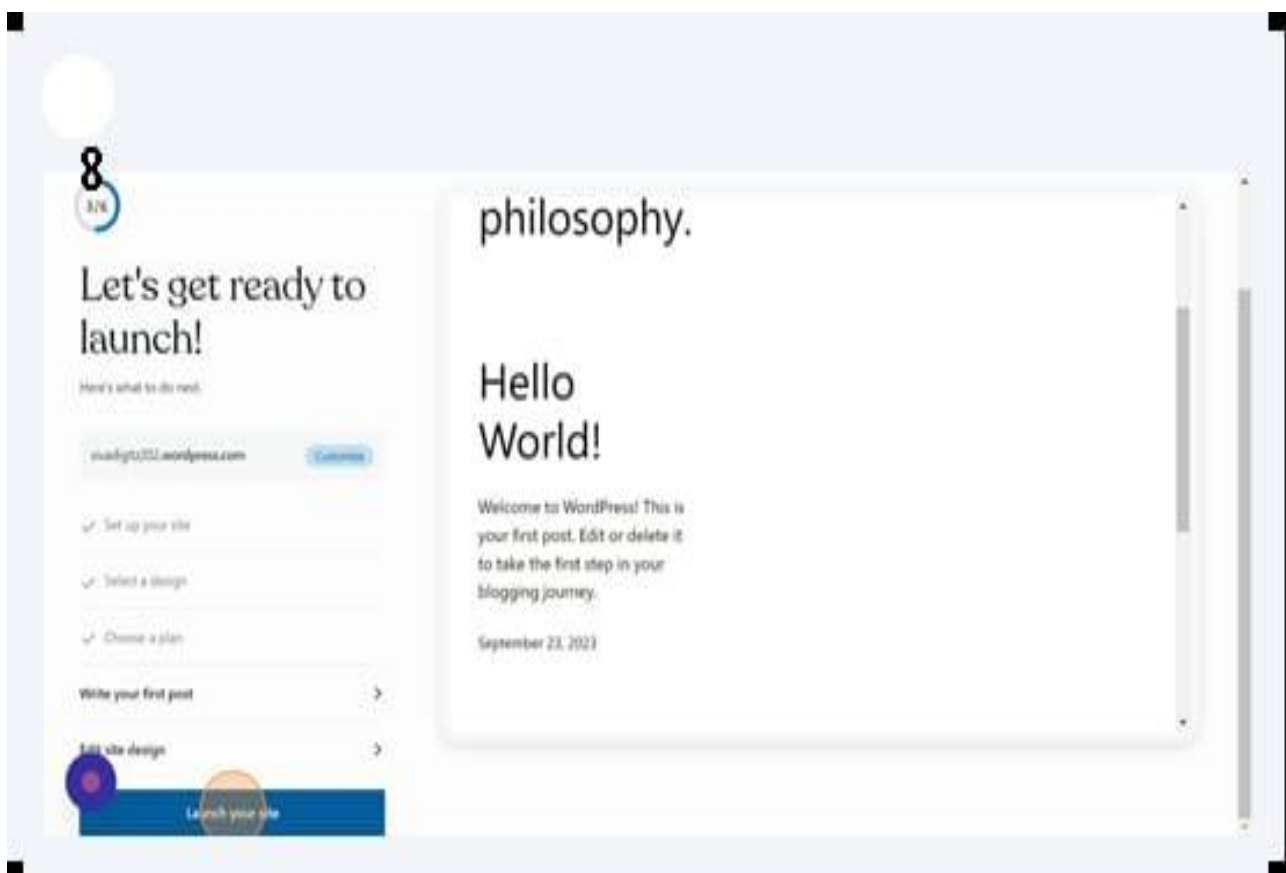
6. Click “Start with free”:



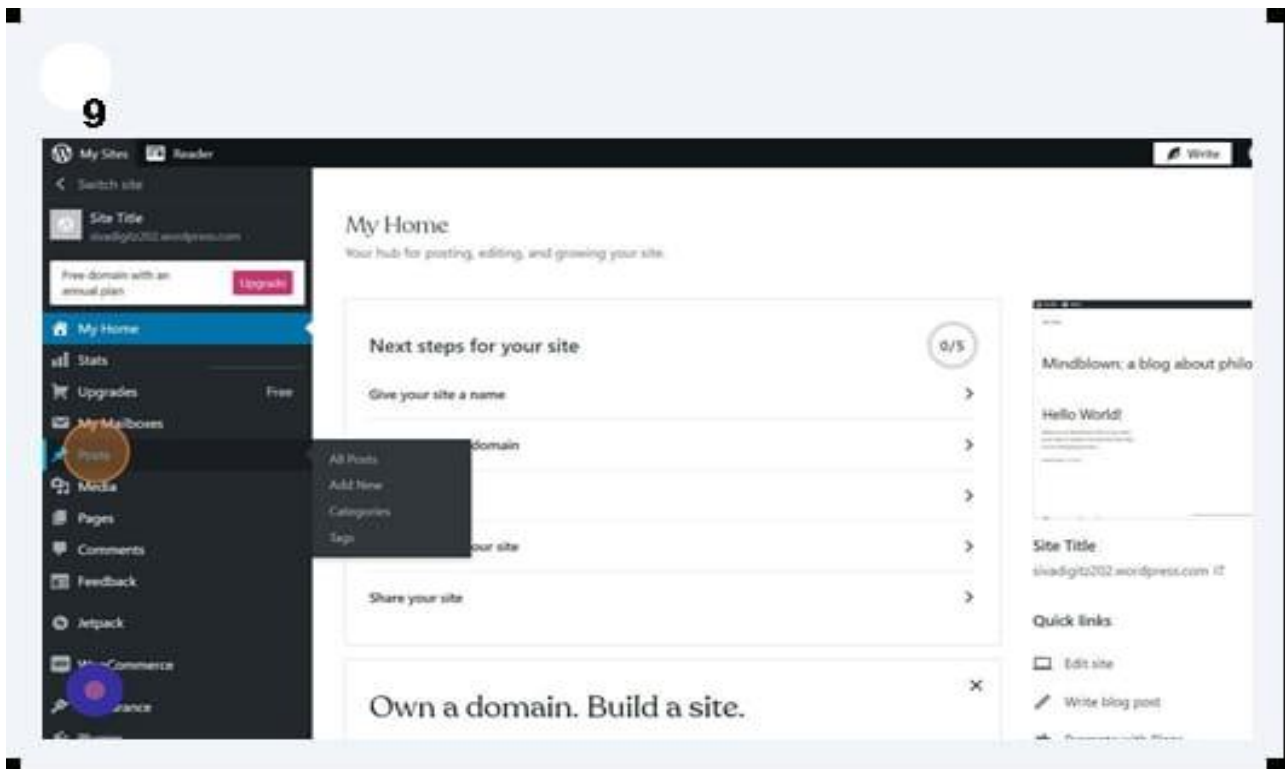
7. Click “Skip to Dashboard”:



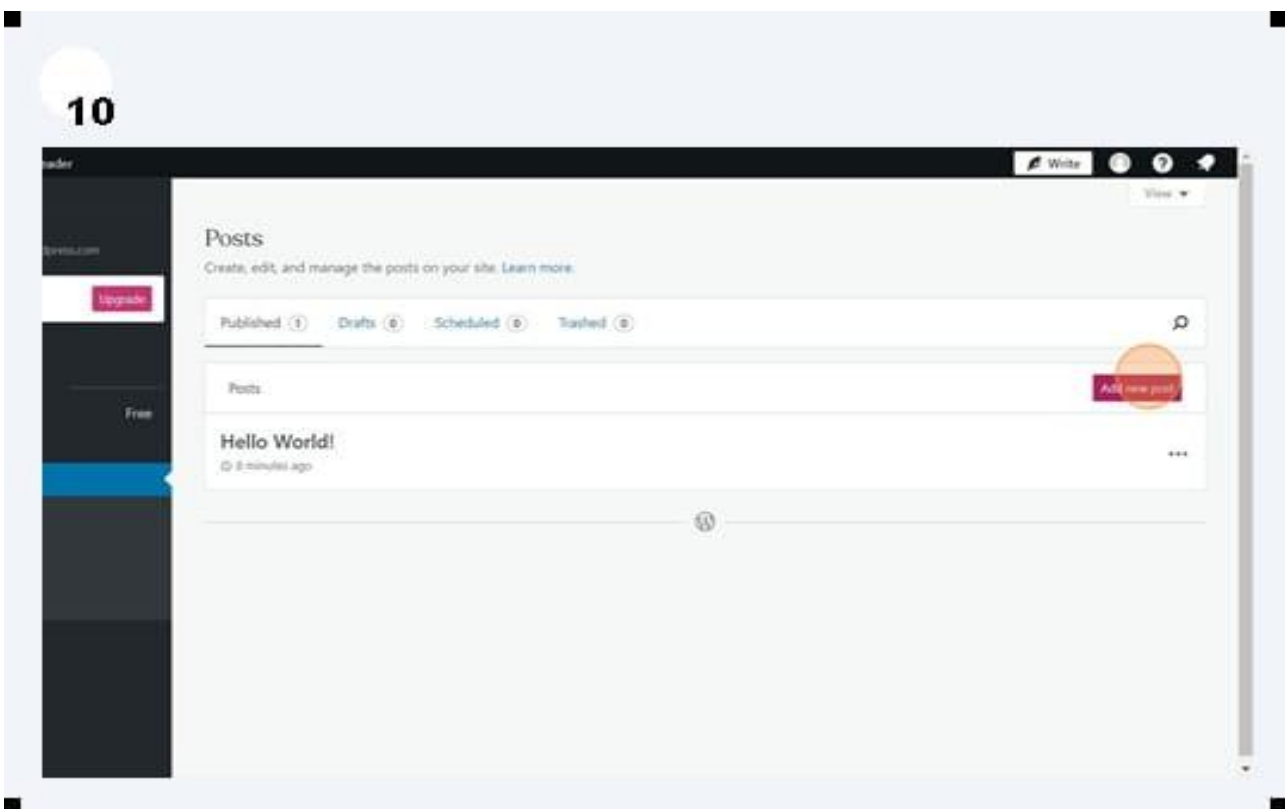
8. Click “Launch your site”:



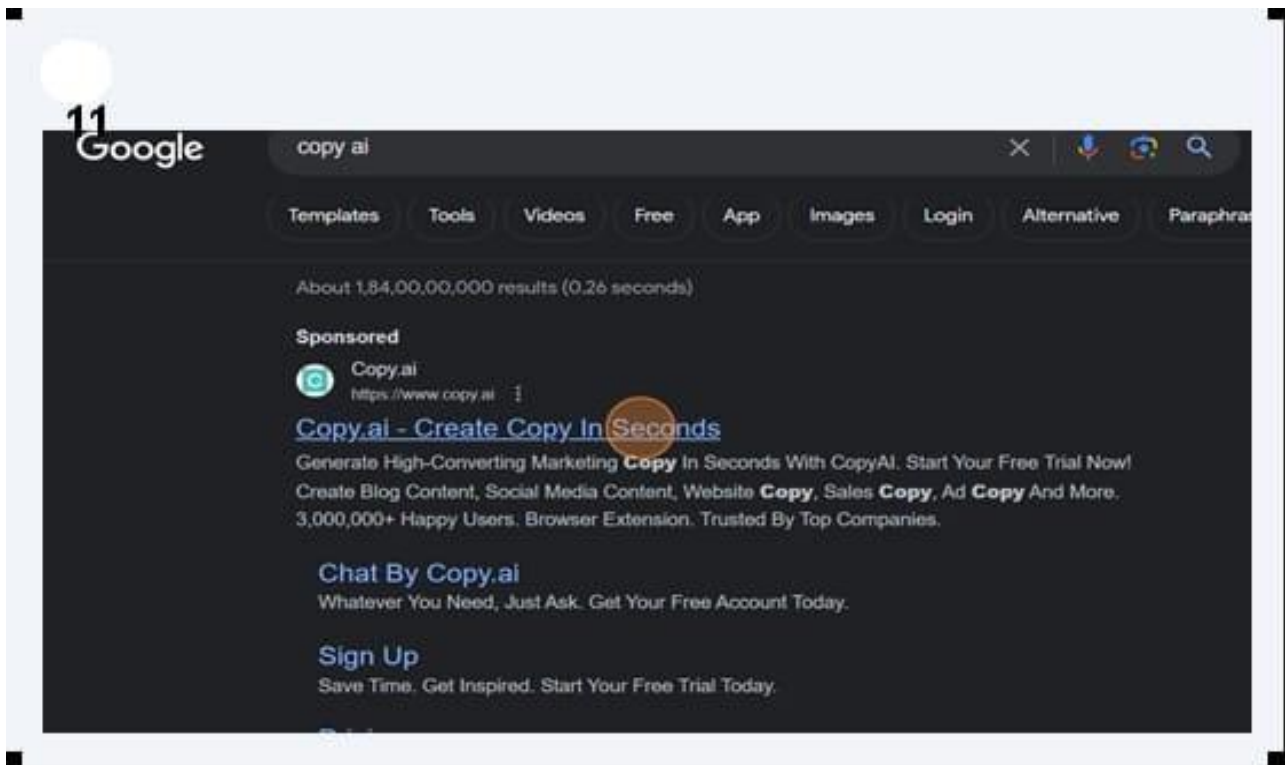
9. Click “Posts”:



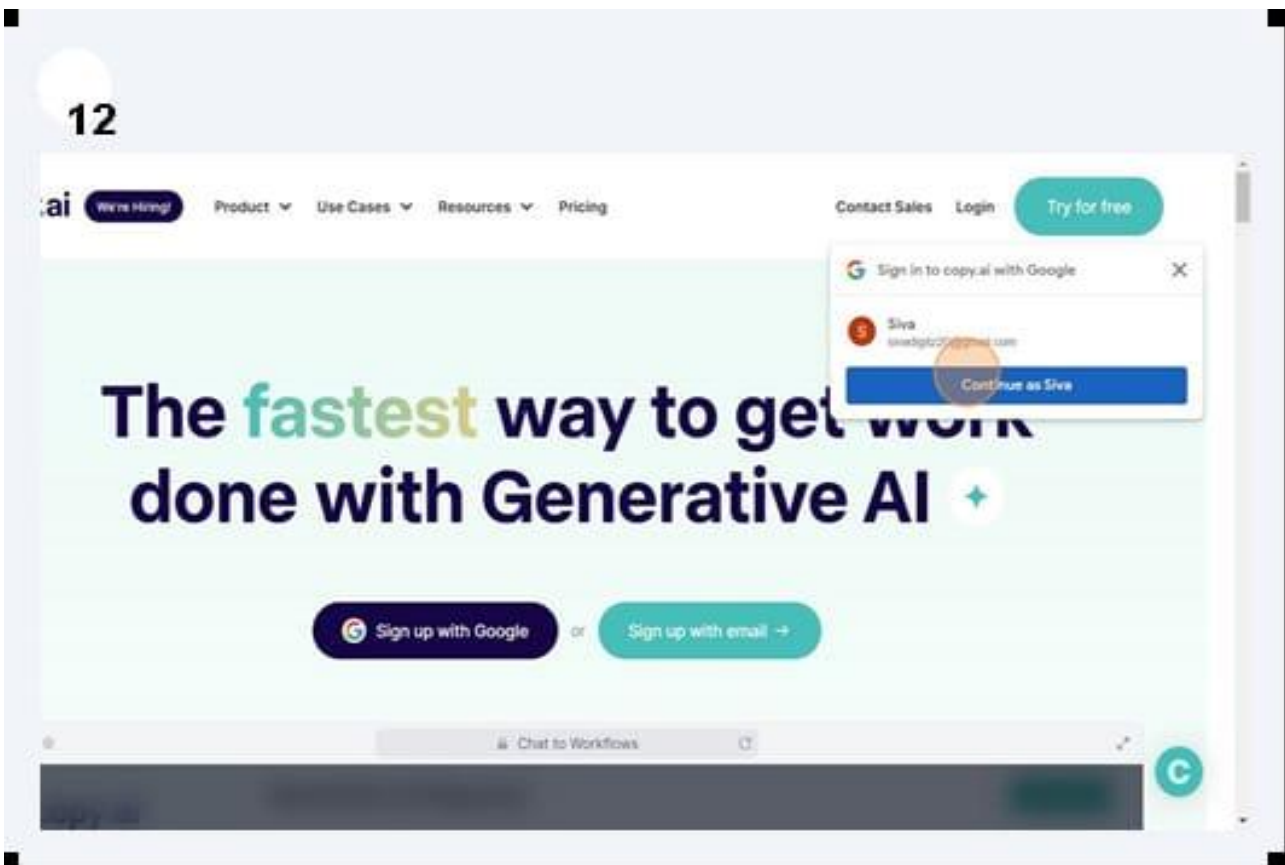
10. Click “Add New Post”:



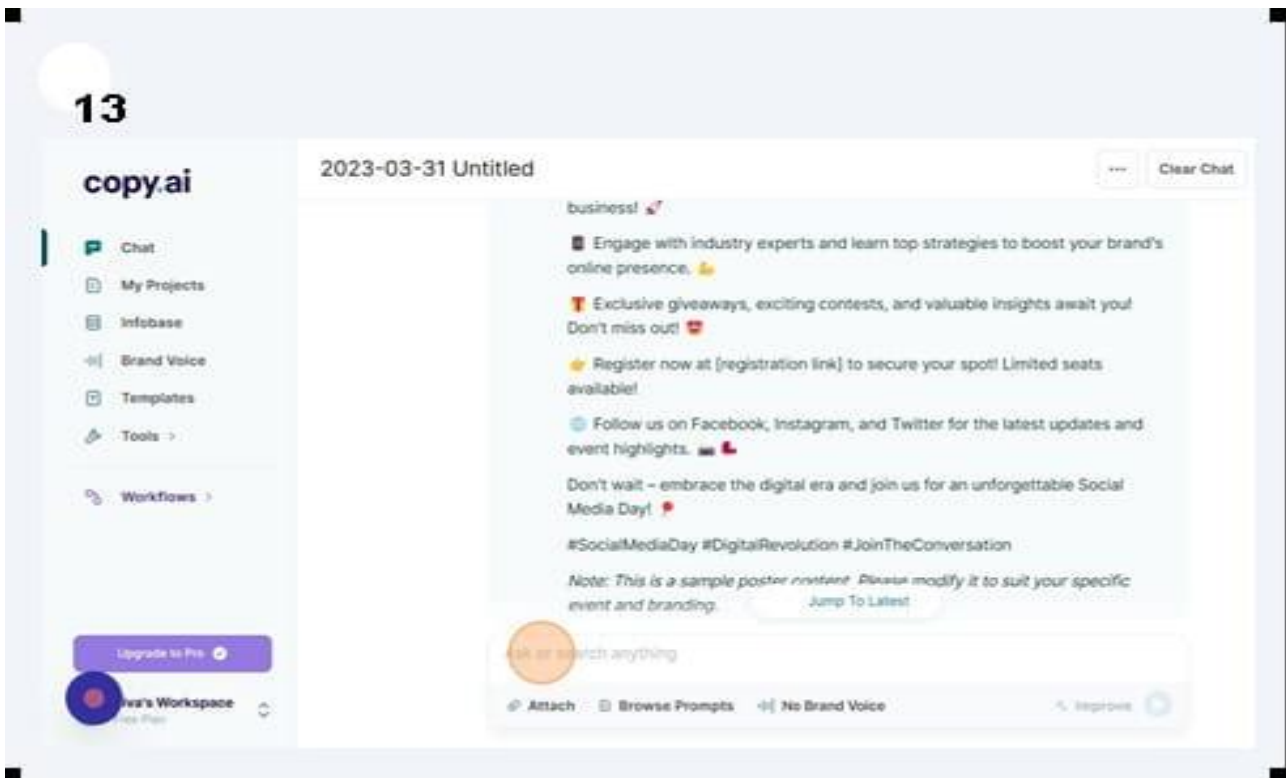
11. Click “Copy. Ai-Create copy in seconds”:



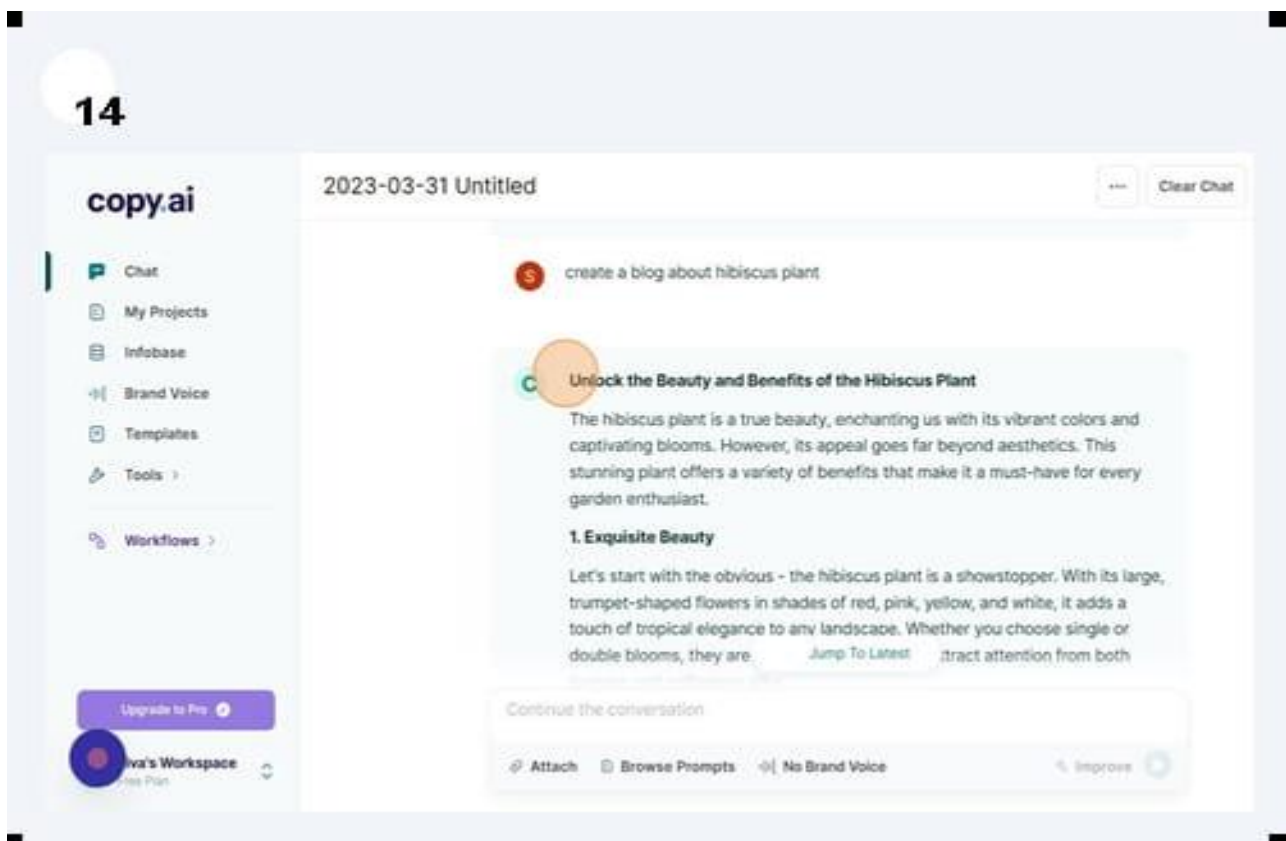
12. Sign up or Login:



13. Click here and type the blog title:



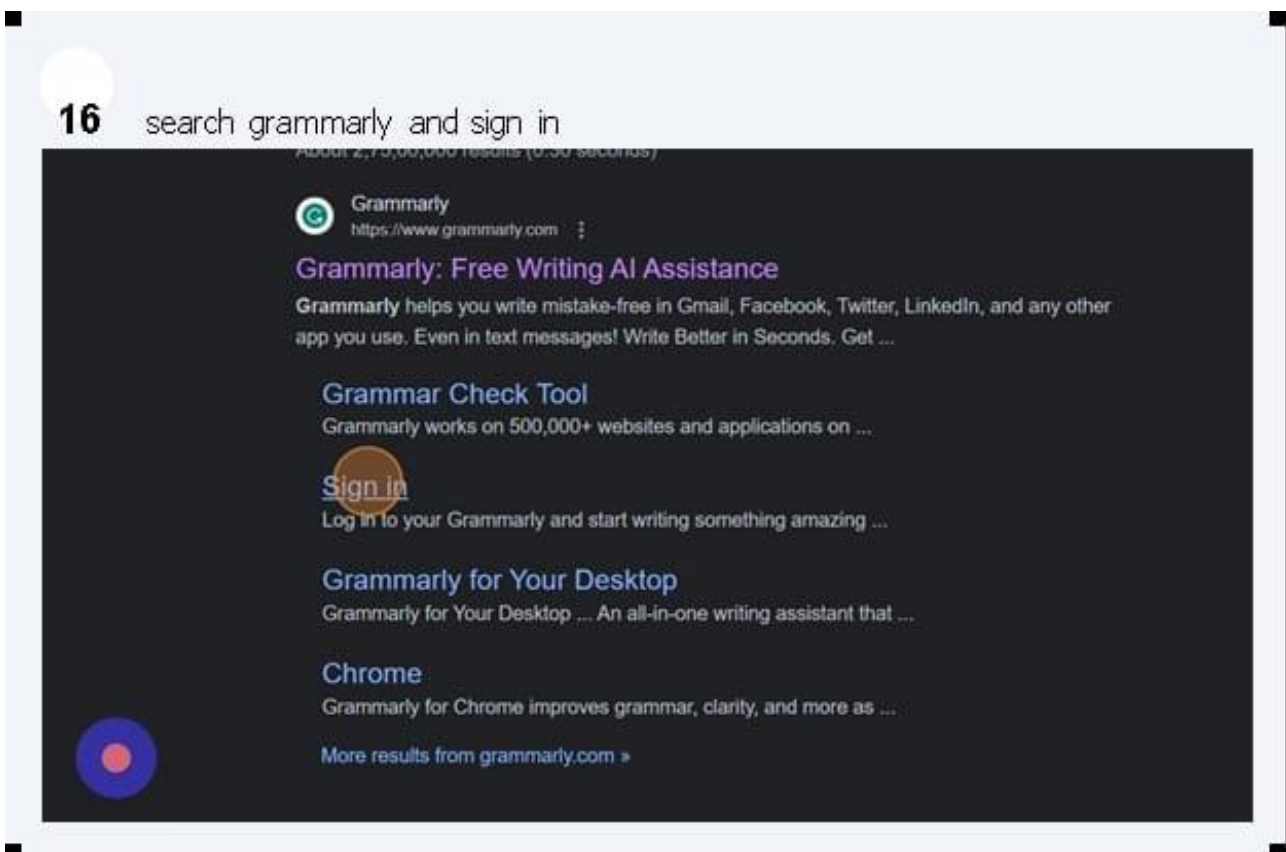
14. After The Copy. Ai Generated the Blog Scroll Down:



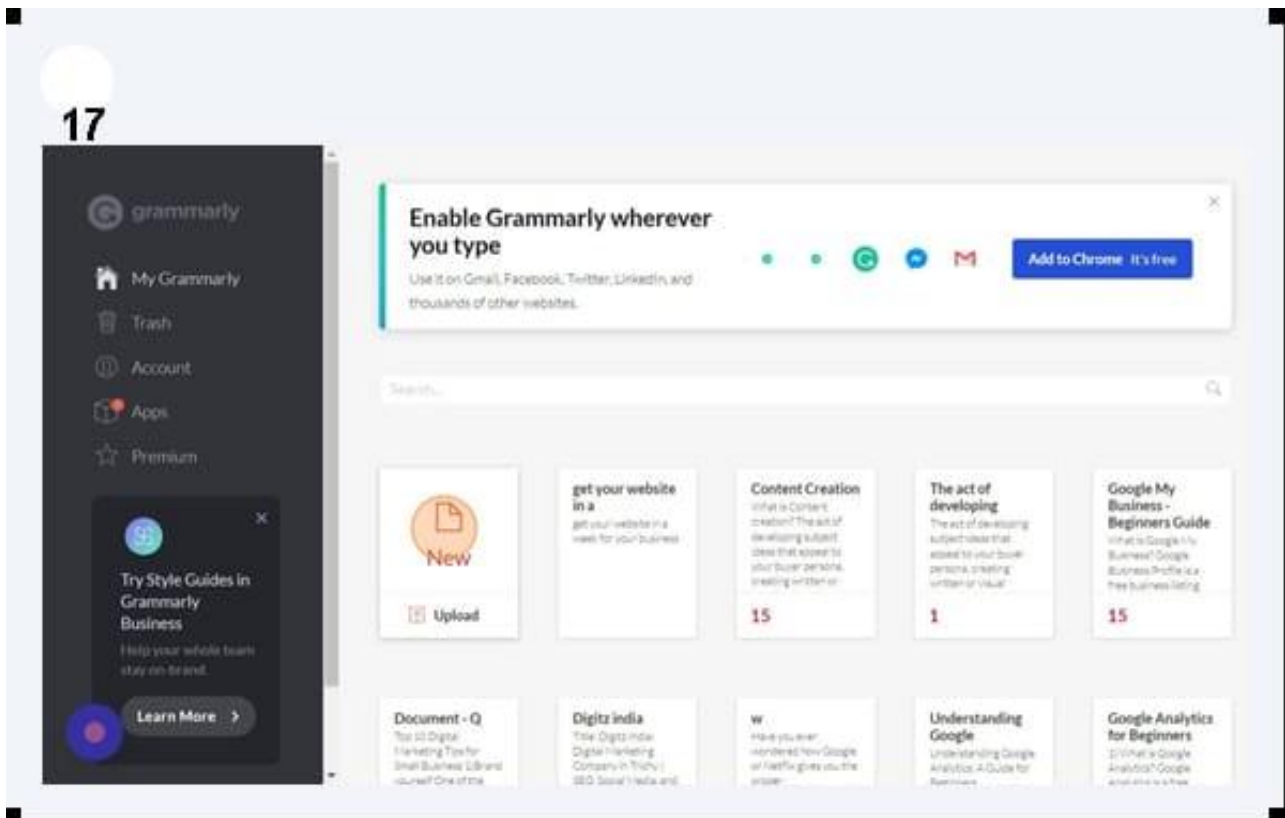
15. Click “Copy”:



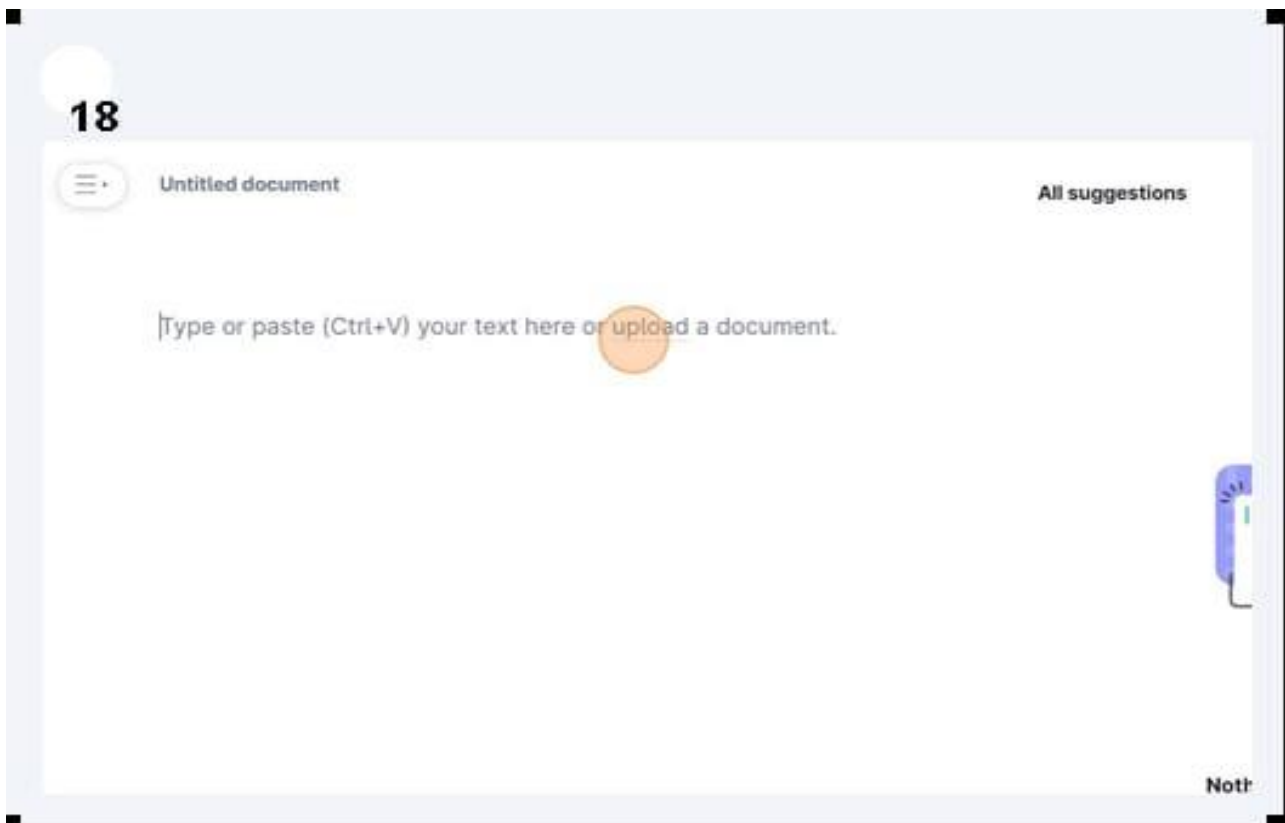
16. Search Grammarly and sign in:



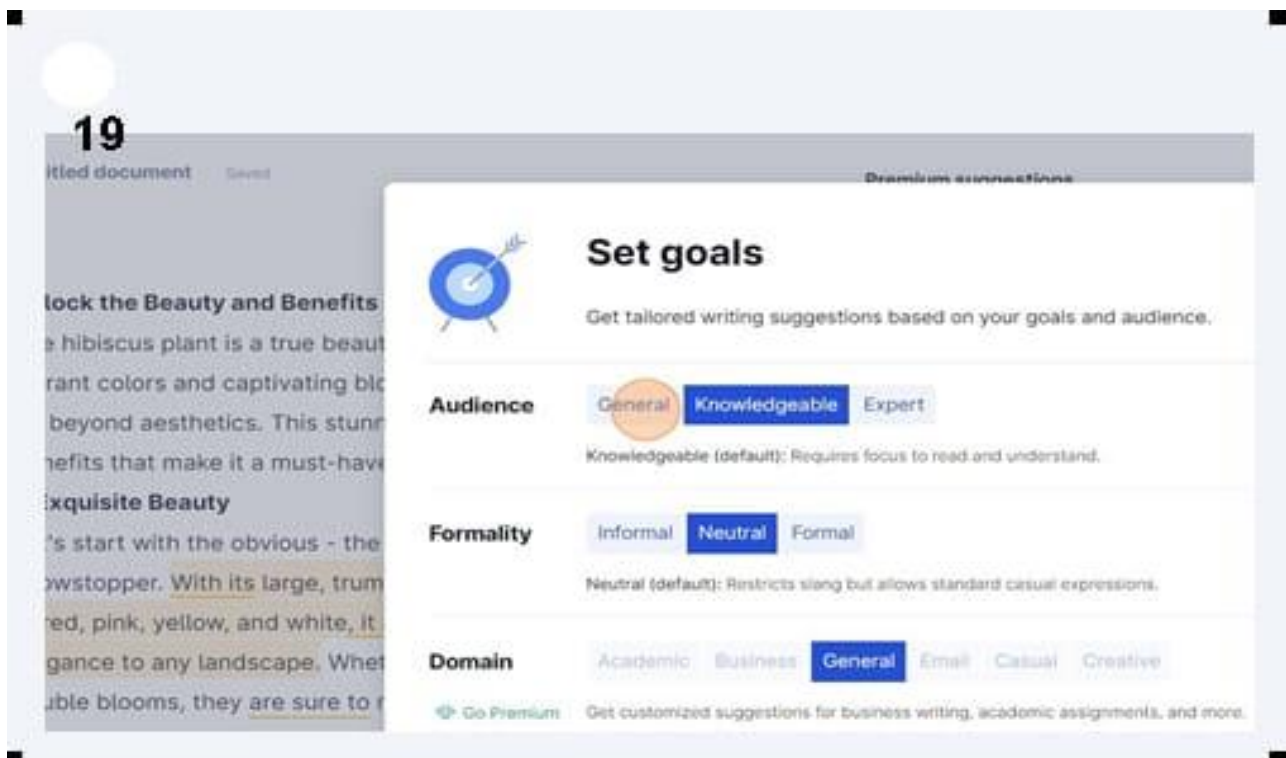
17.Click “New”:



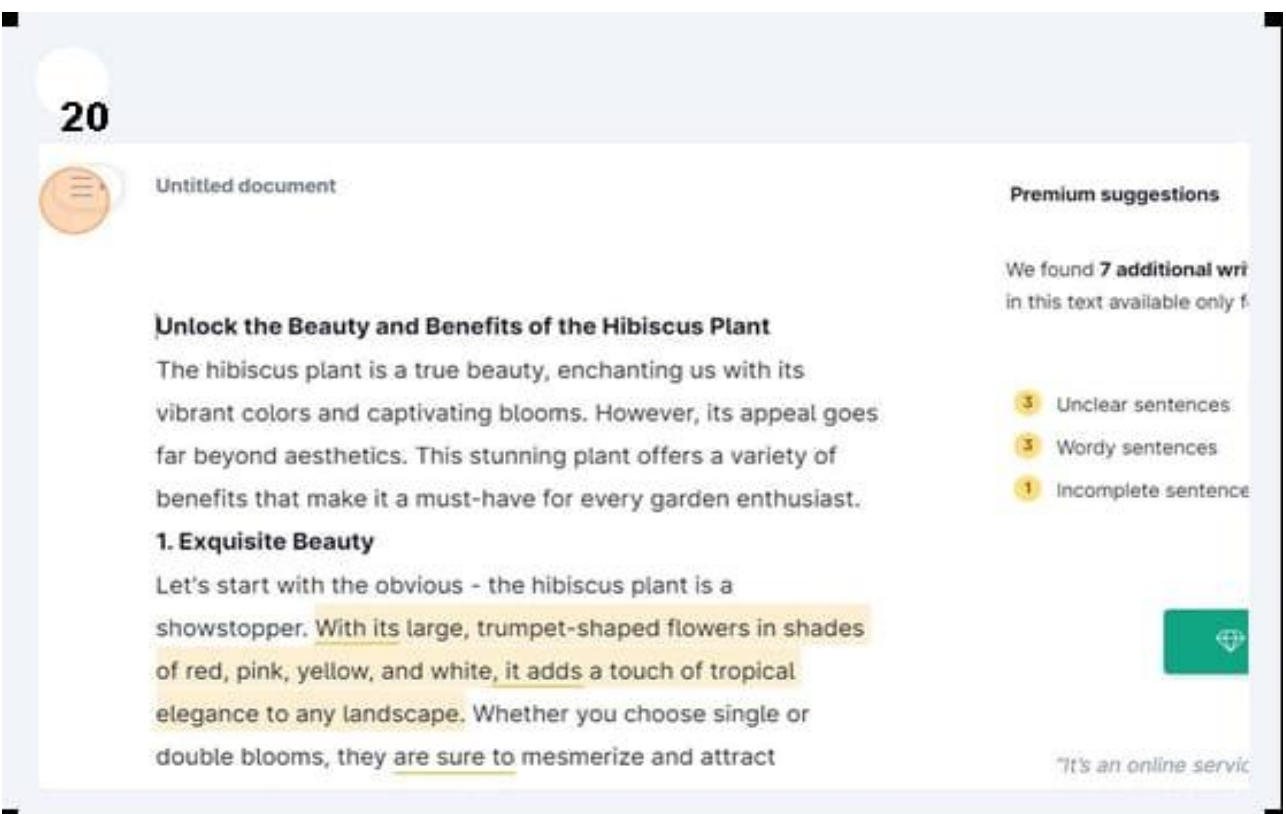
18.Paste the blog copied earlier from the Copy. Ai:



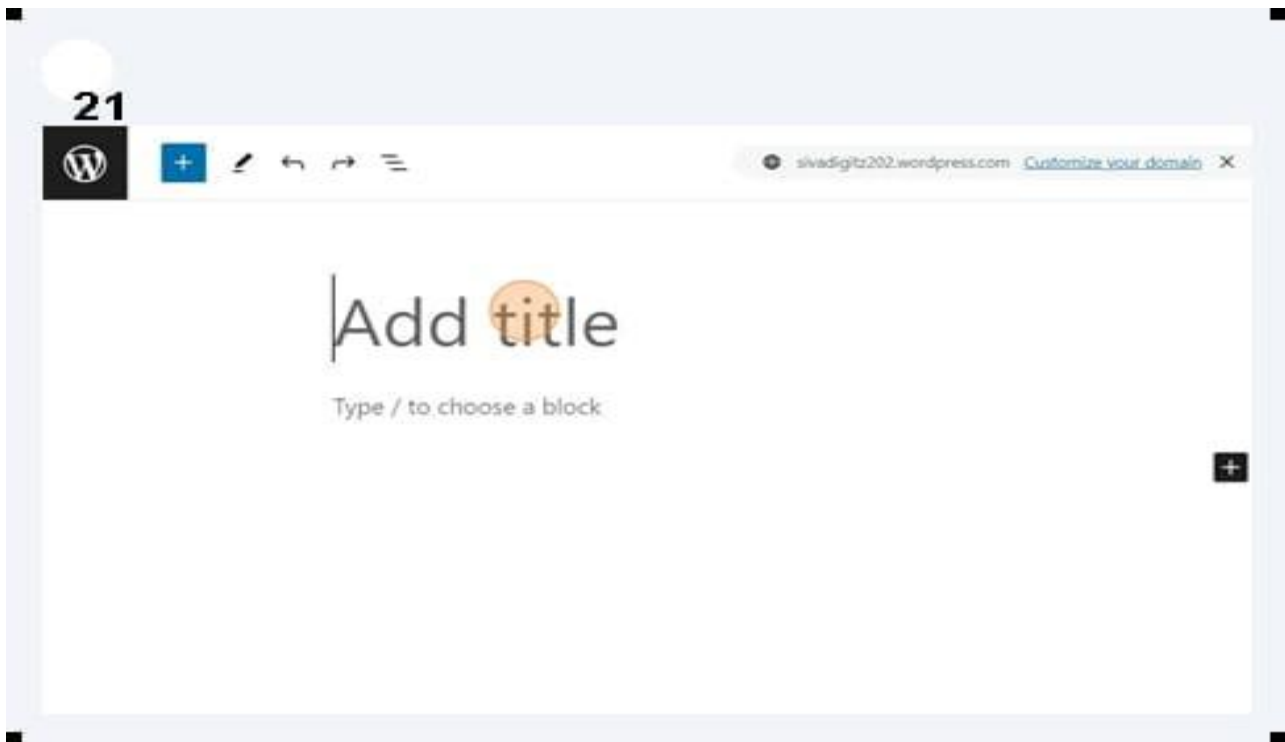
19. Select your goals and Grammarly will check grammar errors and will give suggestions:



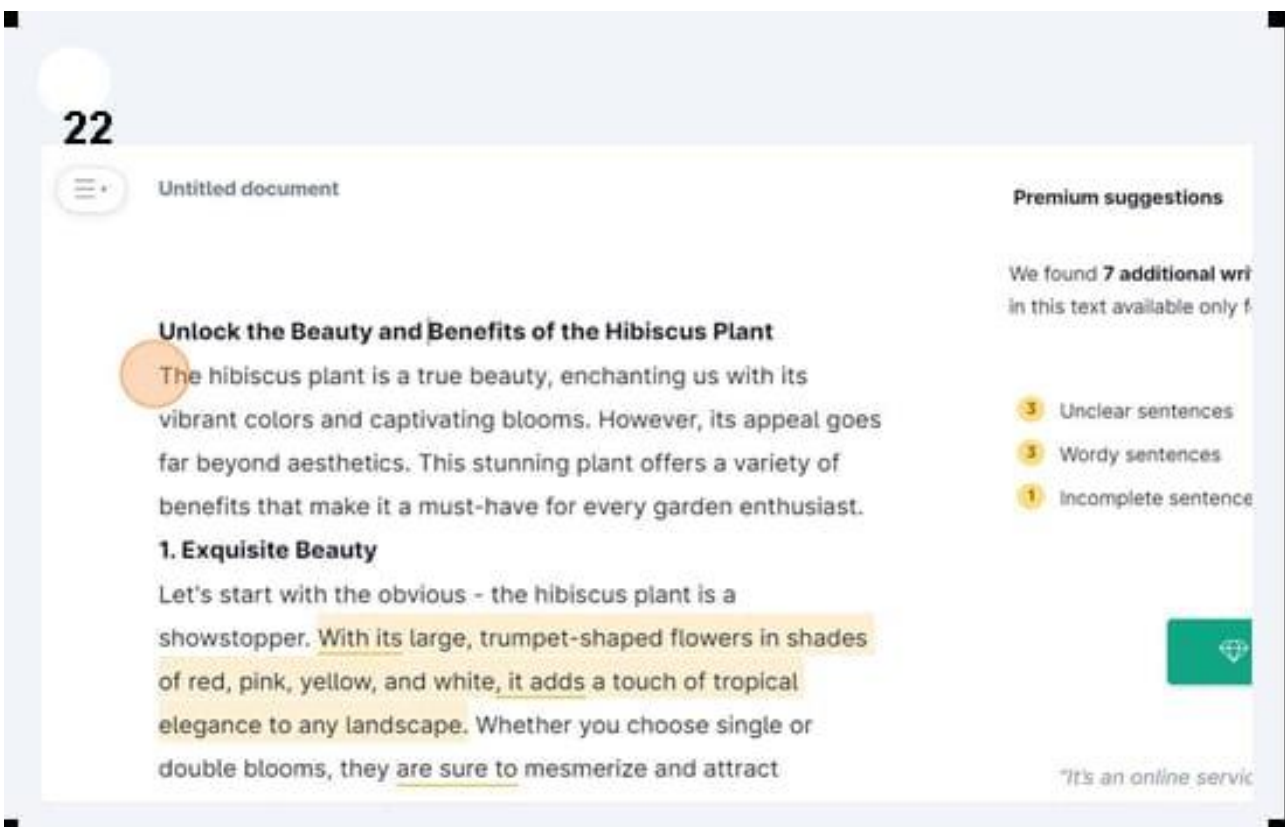
20. Now copy the title and paste it in your blog:



21. Paste the title here:



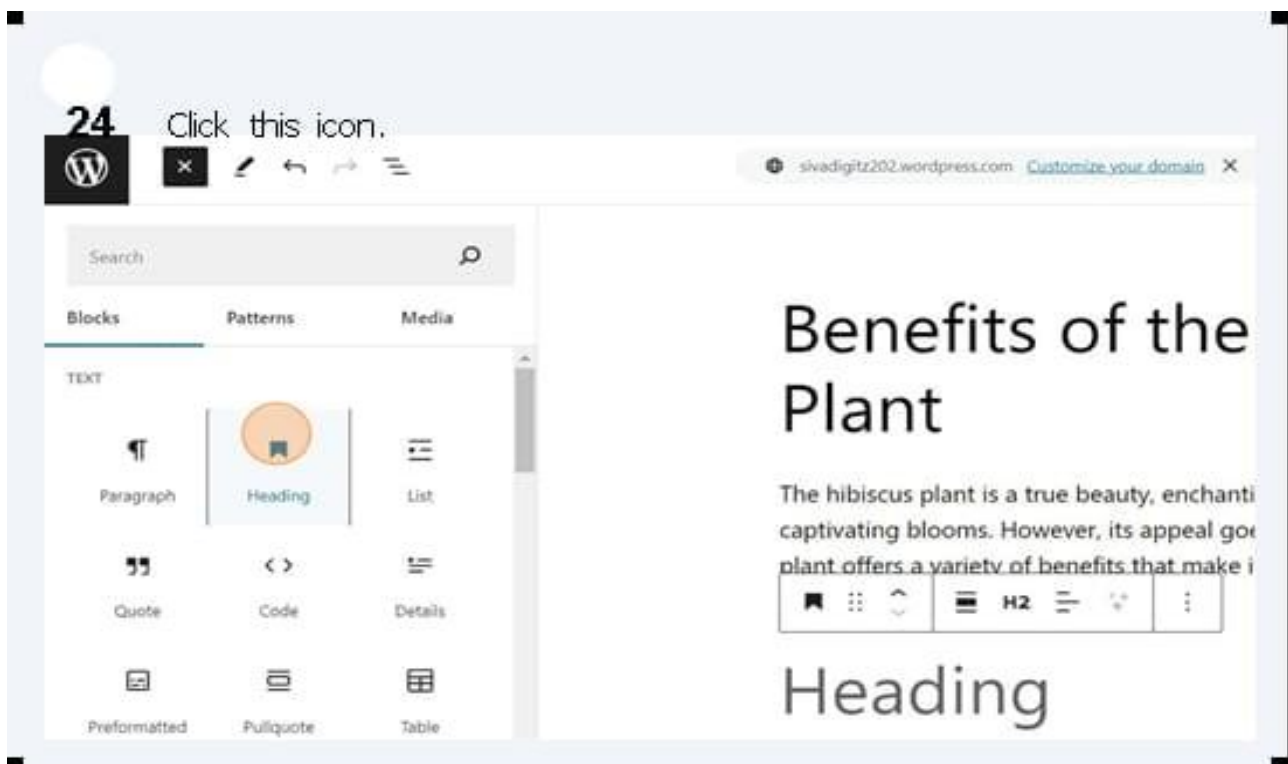
22. Now copy the intro section and paste it in your blog:



23. Click this button to add headings:



24. Click this icon:



25. Select and copy the sub heading:

25

Unlock the Beauty and Benefits of the Hibiscus Plant

The hibiscus plant is a true beauty, enchanting us with its vibrant colors and captivating blooms. However, its appeal goes far beyond aesthetics. This stunning plant offers a variety of benefits that make it a must-have for every garden enthusiast.

1. Exquisite Beauty

Let's start with the obvious - the hibiscus plant is a showstopper. With its large, trumpet-shaped flowers in shades of red, pink, yellow, and white, it adds a touch of tropical elegance to any landscape. Whether you choose single or double blooms, they are sure to mesmerize and attract attention from both humans and pollinators alike.

2. Medicinal Marvel

We found **7 additional** writing issues in this text available only for Pro users

- 3 Unclear sentences
- 3 Wordy sentences
- 1 Incomplete sentence

"It's an online service that helps you write better, or at least helps."

26. Paste it in your blog:

26

BENEFITS OF THE HIBISCUS Plant

The hibiscus plant is a true beauty, enchanting us with its vibrant colors and captivating blooms. However, its appeal goes far beyond aesthetics. This stunning plant offers a variety of benefits that make it a must-have for every garden

■

⋮

↑

≡

H2

≡

✎

B

/

🔄

▼

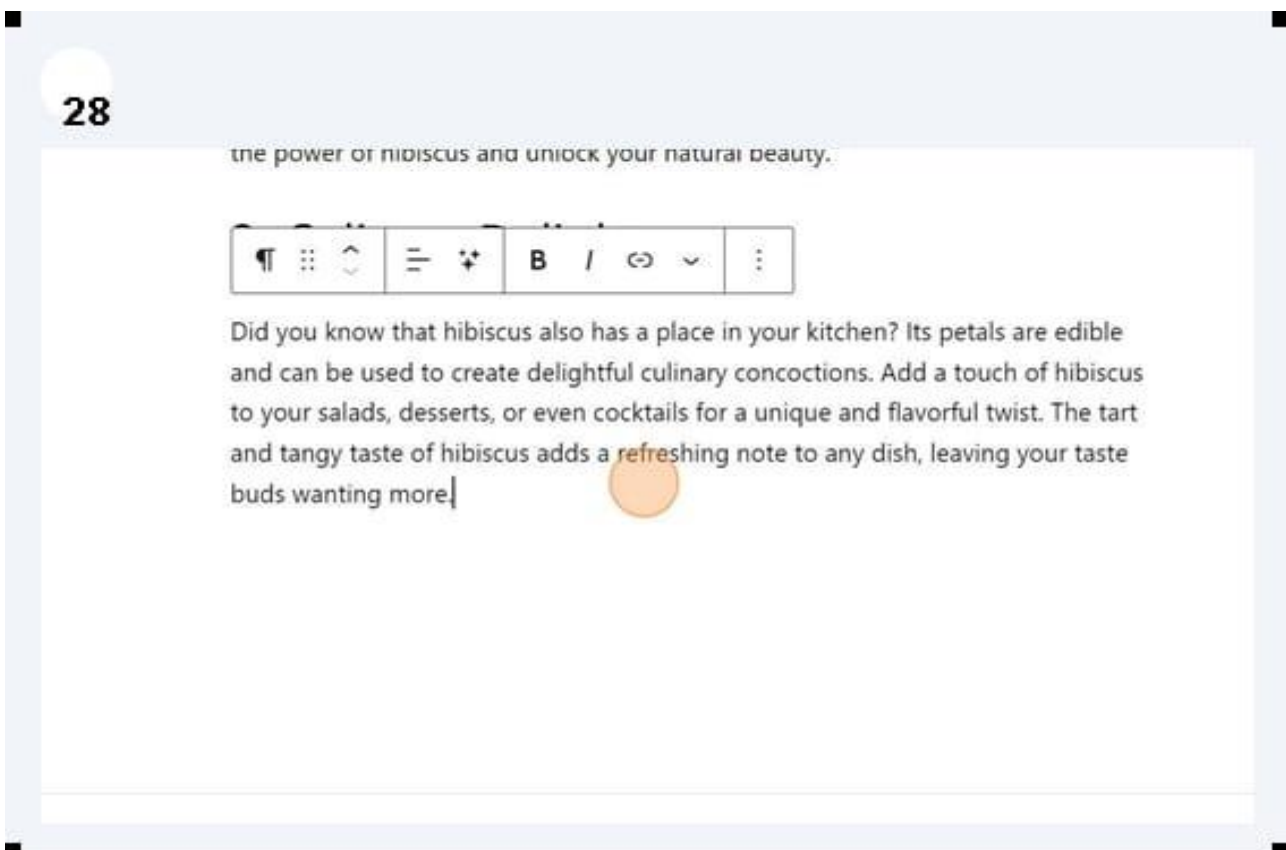
⋮

Heading

27. You can change the font style by clicking it:



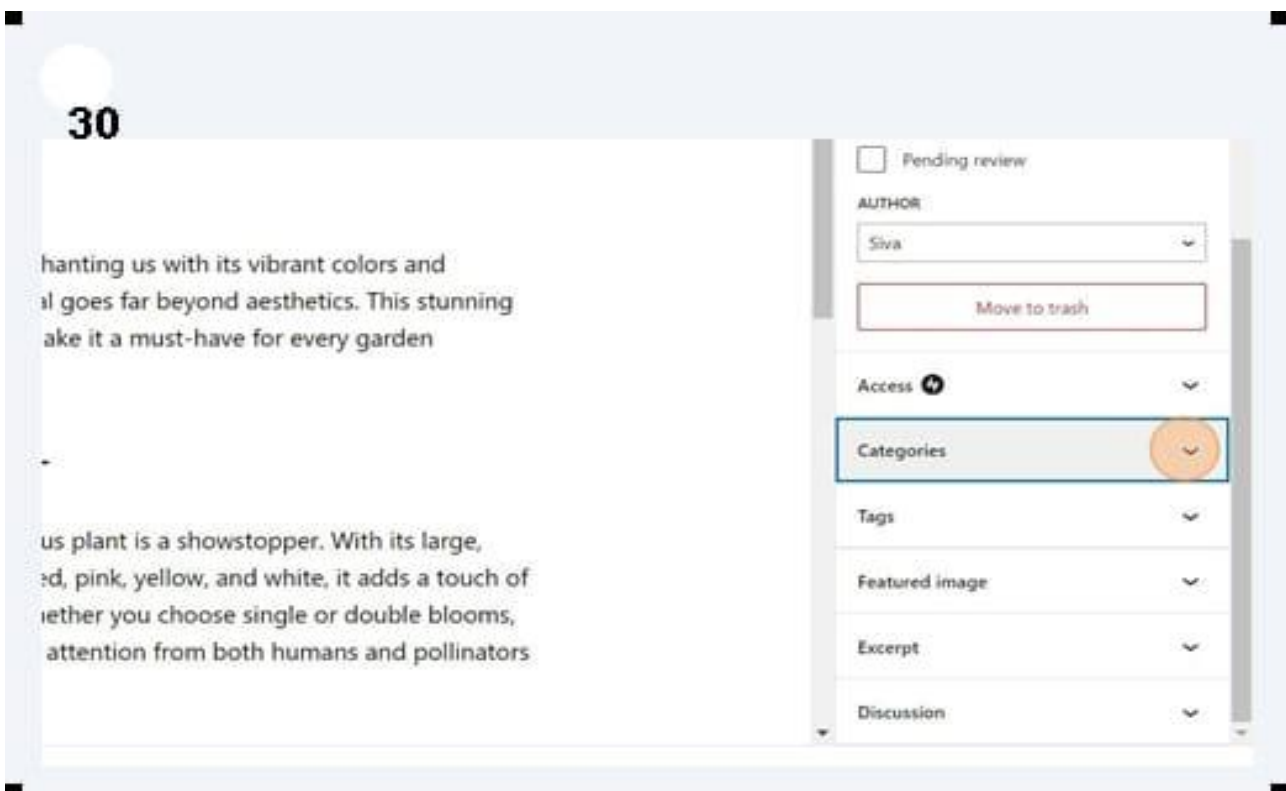
28. Paste all the content from Grammarly:



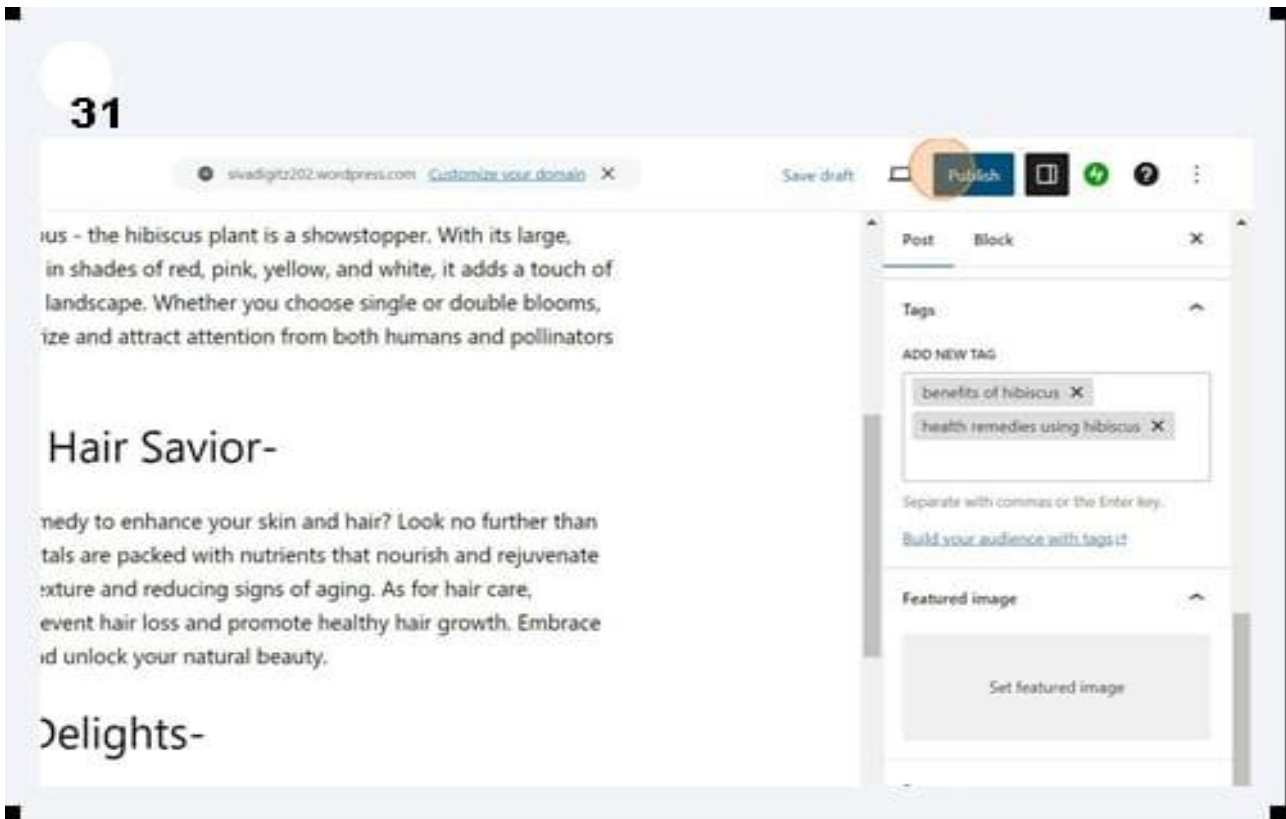
29. Click this setting button:



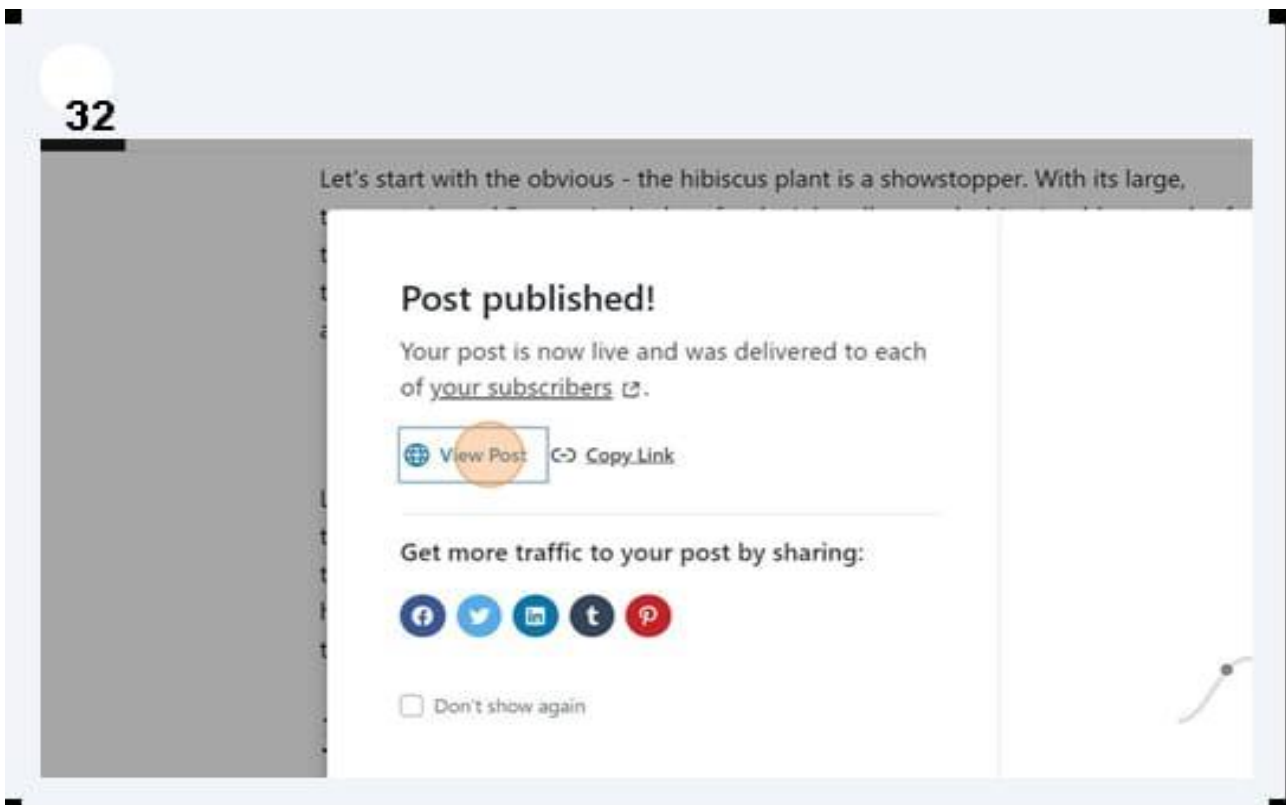
30. Scroll down and add categories, tags, and featured images:



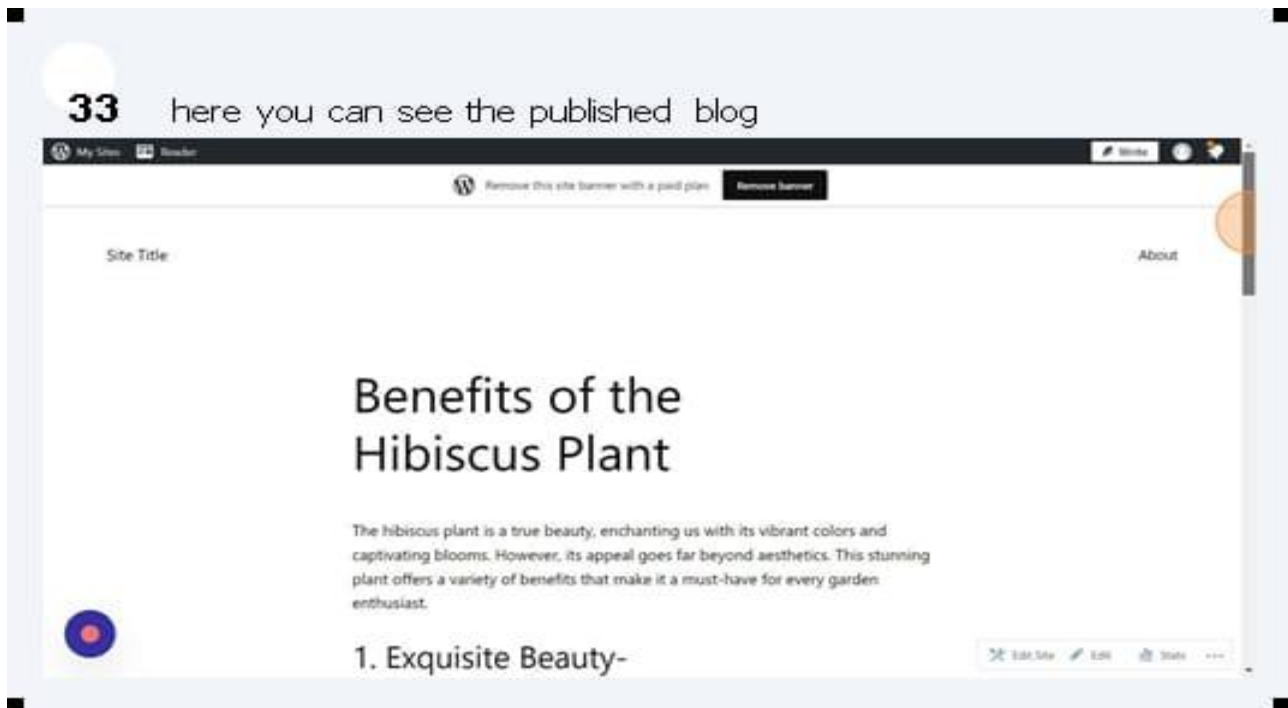
31. After full editing it and click publish button:



32. Click view post:



33. Here you can see the blog published:



CHAPTER 4

RESULT

4.1 ADVANTAGES:

- **User-Friendly Interface:** WordPress offers an intuitive and user-friendly dashboard, making it accessible for beginners to manage and publish content.
- **Customization:** You can choose from a vast selection of themes and plugins to customize your blog's appearance and functionality. This flexibility allows you to create a unique and professional-looking blog.
- **SEO-Friendly:** WordPress is well-optimized for search engines, with plugins like Yoast SEO to help improve your blog's visibility in search results.
- **Responsive Design:** Most WordPress themes are responsive, ensuring your blog looks great and functions well on various devices and screen sizes.
- **Content Management:** It's easy to organize and categorize content, making it simple for readers to find what they're looking for.
- **Community and Support:** WordPress has a large and active community of users and developers, so you can find plenty of resources, support, and documentation.

4.2 DISADVANTAGES:

- Complexity for beginners, which can be overwhelming.
- Regular maintenance is necessary for updates, security, and functionality.
- Security concerns due to its popularity among hackers.
- Reliability of plugins may vary, causing potential conflicts or issues.
- Site speed can be slow depending on themes and plugins.
- Limited customization options with free themes.
- Risk of site bloat as you add plugins and content.
- Backup and restore processes can be challenging.
- Compatibility issues may arise with updates.

- Costs can add up with domain registration, hosting, premium themes, and plugins.

Despite these disadvantages, many bloggers and website owners find that the benefits of using WordPress far outweigh the drawbacks. With proper maintenance, security measures, and a commitment to learning, WordPress remains a powerful and flexible platform for creating and managing blogs and websites.

4.3 APPLICATIONS:

- **Personal Blogs:** Individuals can use WordPress to share their thoughts, experiences, and expertise on various topics, from travel and food to lifestyle and hobbies.
- **Business Blogs:** Many businesses use WordPress to create blogs to connect with their audience, share industry insights, and promote their products or services.
- **News and Media Outlets:** WordPress can power news websites, magazines, and online journals, allowing them to publish and organize content efficiently.
- **E-commerce Blogs:** Online stores can integrate blogs to share product updates, customer stories, and industry news, enhancing their online presence.
- **Educational Blogs:** WordPress is used by educators and institutions to create educational resources, course materials, and student blogs.
- **Niche Blogs:** Blogs dedicated to specific niches, such as technology, fashion, health, or food, often use WordPress to cater to a targeted audience.
- **Portfolio Blogs:** Artists, photographers, and creatives can showcase their work and build an online portfolio with WordPress.
- **Nonprofits and Charities:** Organizations can use WordPress to share their

missions, events, and stories, helping them connect with supporters.

- Travel Blogs: Travel enthusiasts use WordPress to document their journeys, share travel tips, and connect with other travelers.

CHAPTER 5

CONCLUSION

- The creation of a WordPress blog for APZ N VINZ Elite Fashion Store is poised to be a transformative step in enhancing the store's digital presence and customer engagement.
- With the powerful and flexible platform that WordPress provides, the blog will serve as a dynamic hub for sharing the latest fashion trends, style insights, and stories that resonate with the brand's audience.
- By leveraging WordPress's user-friendly interface, we'll craft a visually appealing and informative blog, equipped with SEO optimization, integrated social media sharing, and responsive design.
- This endeavor promises to fortify APZ N VINZ Elite Fashion Store's standing in the fashion industry, fostering deeper connections with its existing customers and attracting new ones.
- As this project unfolds, we anticipate substantial improvements in website traffic, heightened brand recognition, and a loyal readership, all contributing to the store's growth and success in the highly competitive world of fashion retail.