

MULTIACCESSORIES PRO - MANUAL



*Thank you for checking out this awesome module.
This document will guide you through setting up
and using it in your Prestashop shopping site.*

Contents

1	Module info	2
2	Install module	4
3	How to use	6
3.1	Configuration	6
3.1.1	Module settings	6
3.1.2	Manage accessory groups.....	7
3.2	Add products as accessories	7
3.3	Select accessories at frontend	9
3.4	Show price table at frontend	14
3.5	Volume discounts are taken into account	15
3.6	Display Multi-Accessories block anywhere on product page	15

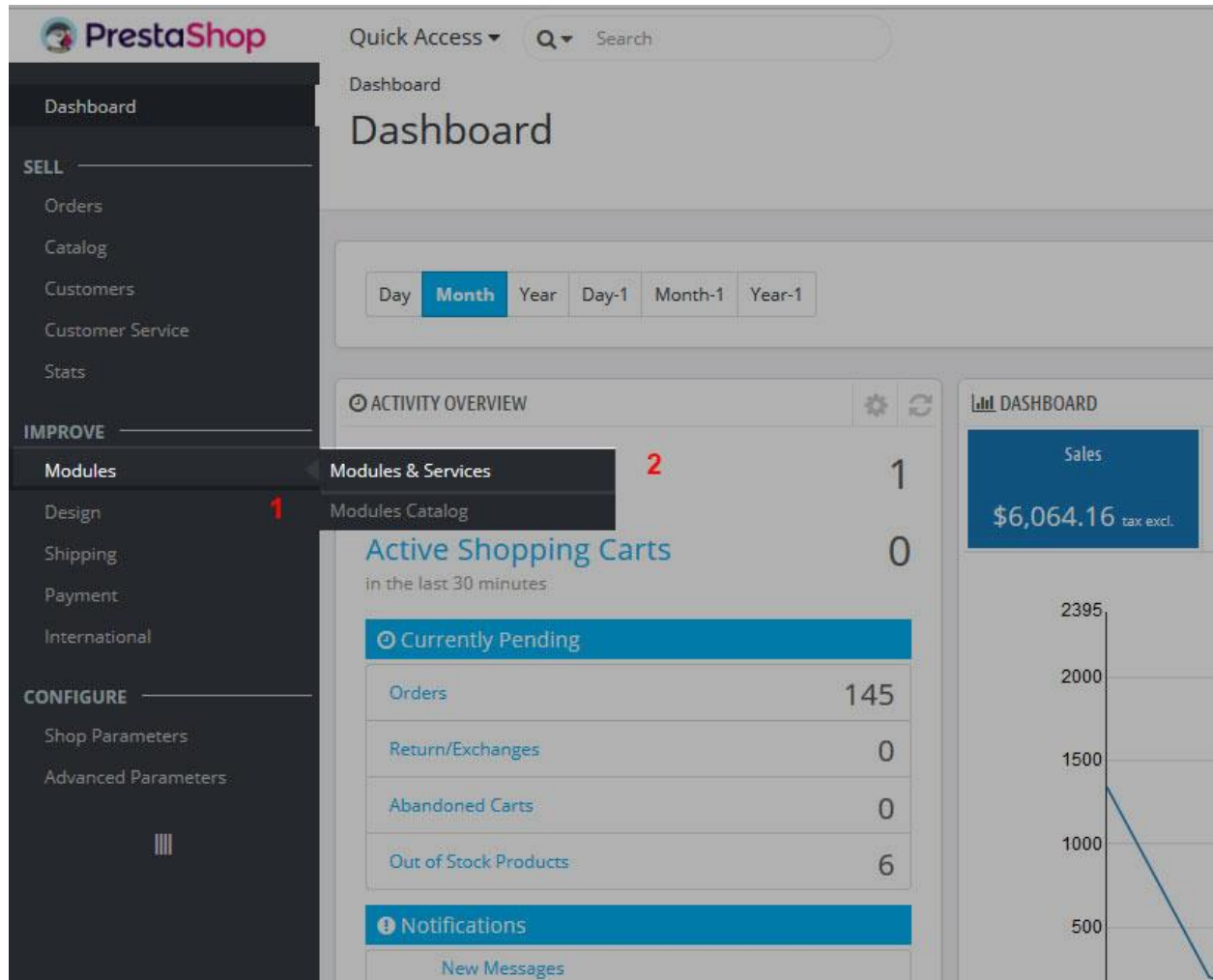
Module info

Module name	MultiAccessories Pro
Description	Manage accessories of a product in groups and offer ability to check out the main product and its accessories in just 1 click.
Merchant benefits	<ul style="list-style-type: none">▪ Offer a bundle of products, therefore increase sales amazingly.▪ Does it sound like combinations? Yes, it seems, but it's totally different. A product and its accessories are separated products; they are not different attributes of the product.▪ Does it also sounds like a packed product? Yes it seems too. But your customers are free to choose one or more or even not choose any accessories to be checked out. It's very flexible.▪ Don't you see any differences in compare to built-in accessory feature? Alright, it's very similar to, but instead of adding accessories, now you can add them in different groups of accessories. This is good suggestion for your customers in case they don't know what to buy with.▪ And what about related product feature? Accessories are a kind of "related" and more structural.▪ Beyond all of them, shopping has never been easy like this. Just choose accessories and click "Add to basket". All of accessories and the main product now are already in shopping cart!
Customer benefits	<ul style="list-style-type: none">▪ Be easy to find out what they should check out▪ Be flexible and has full right to select different accessories (or not) and add to shopping cart so quickly.▪ Save time to get a bundle of their favorite products
Features	<ul style="list-style-type: none">▪ Option to show accessory groups in dropdown or checkbox list style▪ Options to show price or image or both with accessories label▪ Manage groups of accessories▪ Activate or deactivate a group▪ Add accessories to different groups of a product▪ Change the name of an accessory - which will be displayed at

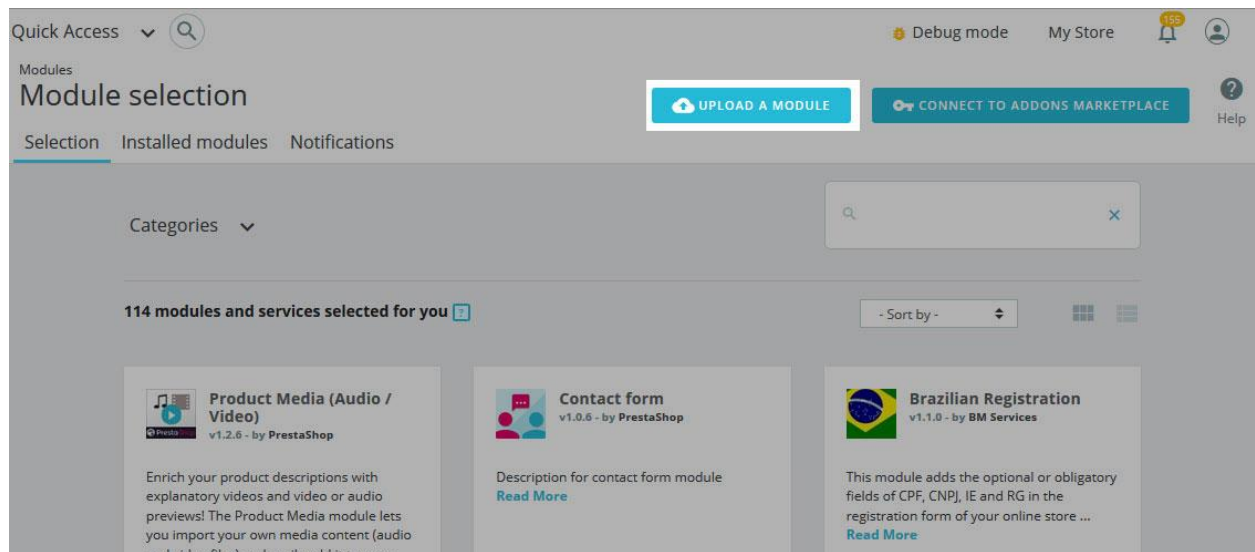
	<p>product page</p> <ul style="list-style-type: none"> ▪ Visitors can select one or some accessories to be added with the main product and proceed to checkout ▪ Orders then are processed as usual, it sounds like orders of different products
Version	2.9.1
Compatibility	Prestashop 1.5.x, 1.6.x, 1.7.x

1 Install module

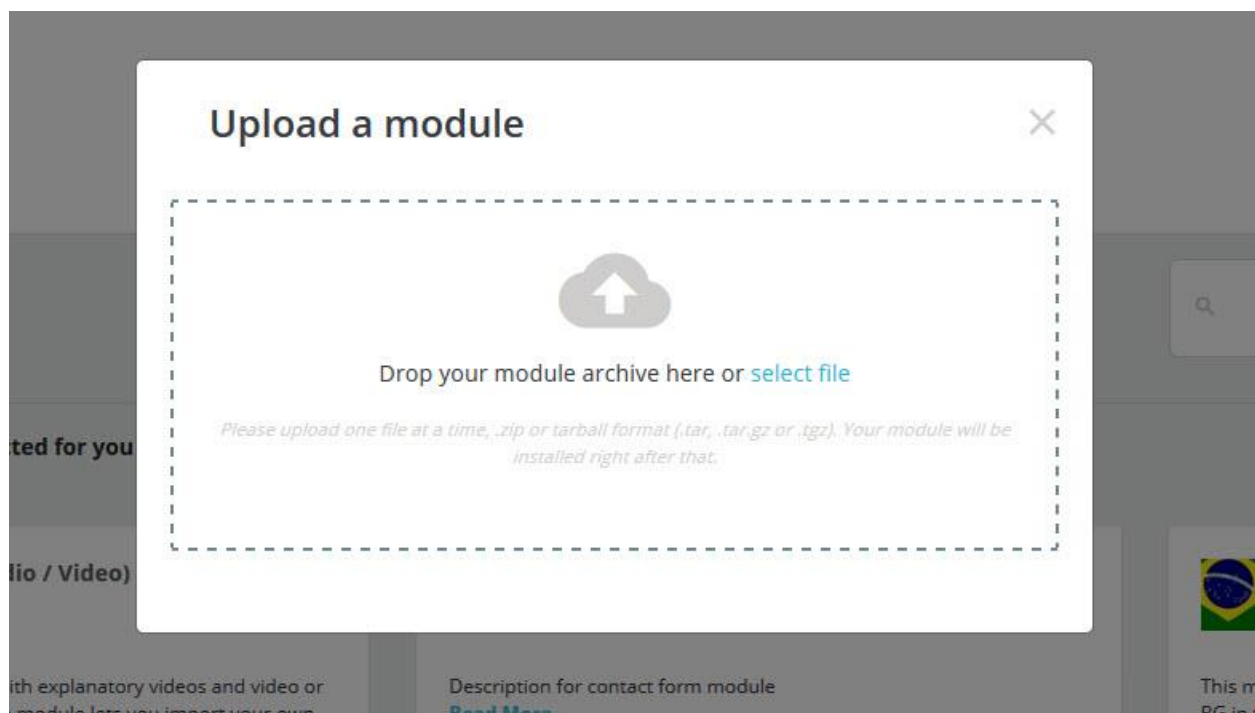
- In the Back Office, go to Modules



- Click on **Add new modules** in the upper right hand side



- In Add new module page, click “**Browse**” button and locate the package downloaded from us.



- Click on “**Upload this module**” button.
- In the “**Modules**” tab, search for “**Multi Accessories**” to locate to the module. Click “**Install**”

2 How to use

2.1 Configuration

Once this module is installed, there will be an extra menu named “**Accessory groups**” right under “**Catalog**” menu. This menu will link you to **Multi Accessories** configuration page as screenshot below:

Catalog > Accessory groups + Add new

Settings

Display style:

Show images: ☒ Yes ☐ No

Show price: ☒ Yes ☐ No

Title:

Page 1 / 1 | Display 50 / 3 result(s) Filter Reset

<input type="checkbox"/>	ID	Group Name	Active	Actions
<input type="checkbox"/>	1	Mouse	<input checked="" type="checkbox"/>	
<input type="checkbox"/>	2	Keyboard	<input checked="" type="checkbox"/>	
<input type="checkbox"/>	3	Speaker	<input checked="" type="checkbox"/>	

In this page, you can configure how the accessory content will show on Front-end as well as manage the accessories group.

2.1.1 Module settings

In box settings of module page, you can choose to configure:

- **Display style:** How list of accessories will be shown. There are 2 types to choose: Checkbox (multi selection) or Dropdown (single selection)
- **Show images:** Option to decide whether to show accessory image in list accessories or not. This is only available for **Checkbox** display type.

- **Show price:** Option to decide whether to show accessory price in list accessories or not.
- **Title:** The heading text for accessory group. You can leave it blank if you do not want to show this info.

2.1.2 Manage accessory groups

Each accessory product will have to belong into one accessory group. You can create as many groups as you wish. In this configuration page, you can add new, edit or delete any accessory group.

2.2 Add products as accessories

When managing one product, Prestashop already offers a feature to add one or more products as accessories. However, this default feature only shows accessory products in a separated tab.


With “**Multi Accessories**” module you are offered a total new way to manage accessory products just like combinations. You now can:


- Categorize accessory products into different groups.
- Search for products
- Edit the name of accessory product to whatever


To add one product as an accessory product, please follow below steps:


- i. In product edit page (BO > catalog > product), click on tab “**Multi accessories**”
- ii. For each accessory group, there’s an input field to search product. We can search any products by name or reference. A search suggestion dropdown will be shown based on keyword you entered.
- iii. Select product you want to add as accessory product
- iv. Do not forget to save all your work


After saving, you’ll notice that there’s an icon edit next to every accessory product. This icon is for editing accessory’s label (texts will show at front-end).


 Save


 Back to list


 Save and stay


 Duplicate

 Preview









 Product sales

 Delete this product

 Modules List

 Help

Catalog > Products > Edit (MacBook)

Information	Mouse <input type="text"/>
Prices	Logitech M515   Mitsumi wireless  
SEO	
Associations	Keyboard <input type="text"/>
Shipping	Logitech K27  
Combinations	Speaker <input type="text"/>
Quantities	Sony 4.1  
Images	
Features	
Customization	
Attachments	
Suppliers	
Multi Accessories	Do not forget to save the product.

**Search for products and add them to different groups so quickly.
Unlimited accessories in each group.**

2.3 Select accessories at frontend


Once being added to accessory groups of the current product, at frontend (product page) these groups (and accessories) look like combinations of the product.

Based on module setting, you will have different layout/style at front-end. You can choose to show your accessories in dropdown lists or in check box lists. Each accessory group will be formed in a list.

You can select one or more accessories to buy with the current product. Actually, when you click on “**Add to basket**” button, you’re checking out one main product (current one) and all its accessories that you chose as separated products. You can easily remove any of them later.

See how different configuration values create different layouts in screenshots below:

Dropdown accessory list with price



MAXIMIZE

16GB

Color: White Blue Pink Green Orange Black Purple Yellow

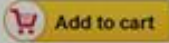
Reference demo_1

Quantity

Availability: **IN STOCK**

10 items in stock

\$173.88
~~\$183.03~~ -5%

 Add to cart

Must-have accessories

Upgrade

Warranty

MacBook Air
MacBook Air is ultra-thin and ultra-unlike any other laptop.
[Read more >](#)


MacBook
MacBook makes it easy to work, thanks to its tough aluminum case.
[Read more >](#)

iPod touch
Revolutionary Multi-Touch. 3.5-inch widescreen Retina display.
[Read more >](#)

Belkin Leather Folio
Black / Chocolate
Lorem ipsum
[Read more >](#)

Shure SE210 So
Earphones for iPod
Evolved from personal
road-tested by professional
[Read more >](#)

SPECIALS

 iPod
\$449
\$173.88

Dropdown accessory list without price

iPod Nano
New design. New features. Now in 8GB and 16GB.
iPod nano rocks like never before.

Disk space: 16GB

Color:


Reference demo_1

Quantity: 1

Availability: **IN STOCK**

10 items in stock

\$173.88
~~\$183.03~~ -5%

 **Add to cart**

Must-have accessories

Upgrade:

Warranty:

Share on Facebook
Print

MacBook Air
MacBook Air is ultrathin and ultra unlike anything else.
[Read more >](#)


MacBook
MacBook makes it easy to work, thanks to its tough polycarbonate shell.
[Read more >](#)

iPod touch
Revolutionary Multi-Touch. 3.5-inch widescreen Retina display.
[Read more >](#)

Belkin Leather Folio
Black / Chocolate
Lorem ipsum.
[Read more >](#)

Shure SE210 Sound Earphones for iPod
Evolved from personal music road-tested by professional musicians.
[Read more >](#)

SPECIALS

 iPod Nano
~~\$183.03~~
\$173.88

[illegible]

Checkbox accessory list with price & image

PRODUCTS

i shuffle

shuffle, the world's most wearable...

i Nano

New design. New features. Now in 8GB and 16GB.

ERS

er, Inc

rated


Manufacturers

Store




ers

ditions of use

nt



MAXIMIZE



Share on Facebook

Print

Disk space : 16GB

Color :

Reference demo_1


Quantity 1

Availability: **IN STOCK**

10 items in stock

\$173.88

~~\$183.03~~ **-5%**

 **Add to cart**

MacBook Air is ultrathin, ultra-light, and ultra unlike anything else.

[Read more >](#)

MacBook

MacBook makes it easy to work, thanks to its tough polycarbonate case.

[Read more >](#)

iPod touch

Revolutionary Multi-Touch interface. 3.5-inch widescreen color display.

[Read more >](#)

Belkin Leather Folio for iPod touch

Black / Chocolate

Lorem ipsum

[Read more >](#)

[Shure SE210 Sound Isolating Earphones for iPod and iPhone](#)


Evolved from personal monitor to road-tested by pro musicians.


[Read more >](#)

[All products](#)


Must-have accessories


Upgrade

☐  iPod shuffle - \$72.66 (view)


☐  MacBook Air - \$1,654.60 (view)

Warranty

☐  MacBook - \$1,287.63 (view)


☐  Belkin Folio - \$27.55 (view)

SPECIALS

 iPod Nano

~~\$183.03~~ **\$173.88**

OUR STORE(S)




[Discover](#)


CONTACT US


2.4 Show price table at frontend


You now can show a table of price at frontend, so your customers know how much it would cost exactly before purchase.





 Write a review

Faded Short Sleeve T-shirts :	\$14.86
Printed Dress :	\$50.99
Printed Summer Dress :	\$30.51
Sub total :	\$96.36

 Add to cart


 Add to my wishlist


 Quote this item


   

Must-have accessories

Cuuongnp

☒  Printed Dress - \$50.99 (view) Add to cart

☒  Printed Summer Dress - \$30.51 (view) Add to cart

☐  Printed Summer Dress - \$30.50 (view) Add to cart

2.5 Volume discounts are taken into account

Despite of the main items or accessory items, their volume discounts (specific prices) are applied on fly.

The screenshot shows a product page for a 'Faded Short Sleeves T-shirt'. The page includes a main image of a woman wearing the shirt, a 'View larger' button, and a 'Display all pictures' link. The product details section shows the item name, reference, condition, and a description. It also displays the price of \$78.42 and a quantity selector set to 5. A 'Must-have accessories' section lists two groups of items with their respective prices. A 'VOLUME DISCOUNTS' table shows the discount applied for the quantity of 5. A 'DATA SHEET' button is located at the bottom of the product details section. A red text overlay reads 'Take volume discounts into account'.

Take volume discounts into account

Quantity	Discount	You Save
5	5%	Up to \$4.13
10	10%	Up to \$16.51

Must-have accessories

Group 1 Printed Dress - \$27.04

Group 2 Printed Chiffon Dress - \$17.0

VOLUME DISCOUNTS


Quantity	Discount	You Save
5	5%	Up to \$4.13
10	10%	Up to \$16.51


DATA SHEET

2.6 Display Multi-Accessories block anywhere on product page

Since 2.1.2, we support a custom hook so that you can place this block anywhere in your product page. This is a case study.

On product page, except for left column and right column (if any), the main area is divided into 2 sub columns, left product column and right product column as below.




Cart (empty)

WOMEN

DRESSES

T-SHIRTS


Women

Tops





T-shirts

American

Left product column



View larger

Right product column

American

Model demo_1

Condition New

Faded short sleeve t-shirt with high neckline. Soft and stretchy material for a comfortable fit. Accessorize with a straw hat and you're ready for summer!

299 items
In stock

Tweet

Share

Google+

Pinterest

American:


 \$16.51

Sub total:


 \$16.51

Opciones de instalacion

American Crew Grooming Cream

☐

Modish Girls Braided Belts - \$26.00 (view)

Add to cart

☐

Girls Air Jordan 5m - \$50.99 (view)

Add to cart

\$16.51

Quantity

1



-

+

Size





S

Color

Add to cart

Add to wishlist

DATA SHEET	
Compositions	Cotton
Styles	Casual
Properties	Short Sleeve

MORE INFO	
<p>Fashion has been creating well-designed collections since 2010. The brand offers feminine designs delivering stylish separates and statement dresses which has since evolved into a full ready-to-wear collection in which every item is a vital part of a woman's wardrobe. The result? Cool, easy, chic looks with youthful elegance and unmistakable signature style. All the beautiful pieces are made in Italy and manufactured with the greatest attention. Now Fashion extends to a range of accessories including shoes, hats, belts and more!</p>	

REVIEWS	
No customer comments for the moment.	

What if you put the bock in other places?

Now, it's easy. Just add (or ask your developer) to add the following code in any place in product page (product.tpl).

```
{hook h="displayMultiAccessoriesProduct"}
```