



# WEATHER FORECAST DATA DASHBOARD

MONTH

All

YEAR

All

DATE

All

TEMPERATURE

All

-12.10

MIN TEMP

76.30

MAX TEMP

44.67

AVG TEMP

0.00

MIN RAINFALL

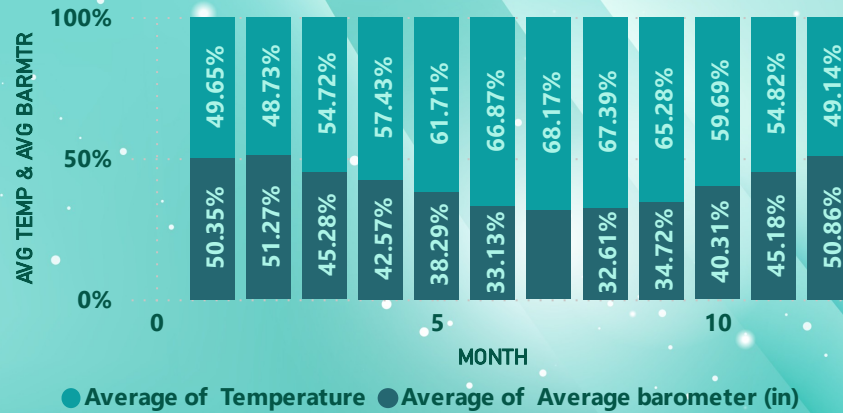
16.41

MAX RAINFALL

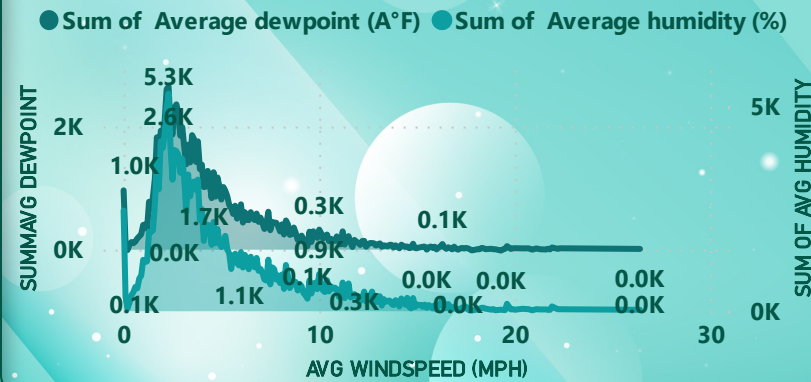
5.49

AVG RAINFALL

## MONTHLY AVG TEMP & AVG OF AVG BAROMETER (in)



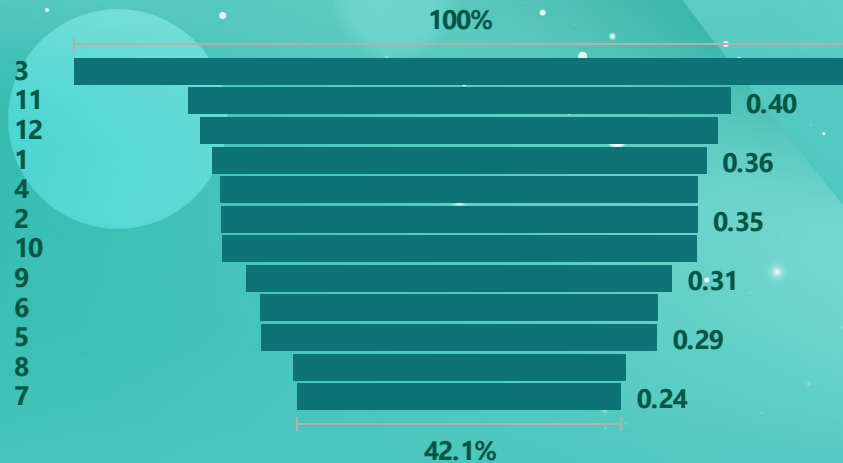
## SUM AVG DEWPOINT (A°F) & AVG HUMIDITY (%) by AVH WINDSPEED (MPH)



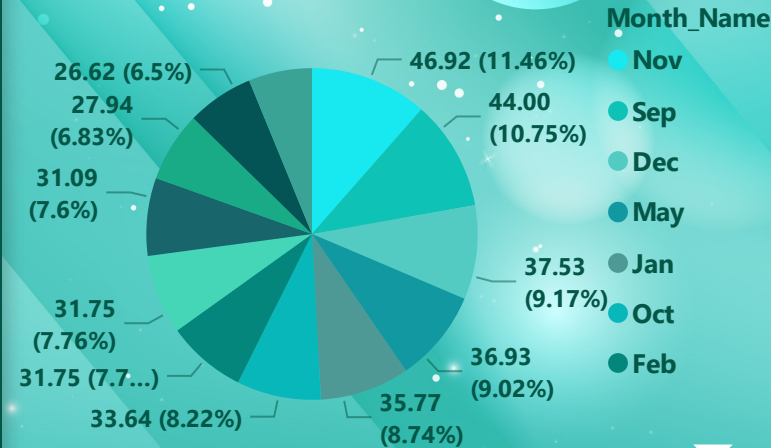
## YEARLY AVG OF MAX HEAT INDEX (A°F)

2025	2031	2023	2024	2027
62.52	59.20			
2022	2029	57.59	57.58	57.06
59.37	58.62	2032		2026
2030	2028	56.42		
		2033		
59.37	58.53	55.59		54.20

## AVG OF DIFF\_PRESSURE BY MONTH



## MAX GUST SPEED (MPH) AVG



## YEARLY RAINFALL SUM FOR MONTH

