

SN150



SN160



SN160 W



SN200



SN210



SN500



SN510



SN700



SN710



SN900



SN910




SN2000



SN3000






SN2100



SN3100



SN6000



SN6100



SN6100



SN210 W



SN300



SN310





SNi40



SN6000









**STORMSHIELD****STORMSHIELD**