






A

Method	N variants	OR	OR (95%CI)		P Value
MR Egger	12	0.984	0.984 (0.939 – 1.031)		0.510
Weighted median		1.016	1.016 (0.977 – 1.057)		0.421
Inverse variance weighted		1.012	1.012 (0.978 – 1.048)		0.482
Simple mode		1.035	1.035 (0.976 – 1.098)		0.274
Weighted mode		1.015	1.015 (0.977 – 1.054)		0.465

0.8 1 1.2