

Credit Card Transaction Report

REVENUE

55M

TOTAL INTEREST

8M

AMOUNT

45M

COUNT

656K

Week_Start_Date

All

Q4

Q3

Q2

Q1

Silver

Blue

Gold

Platin...

F

M

Med

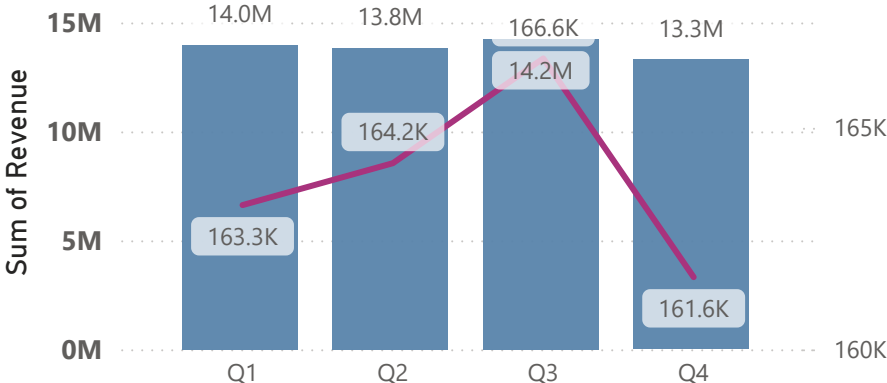
Low

High

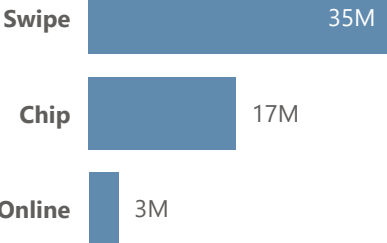
Card_Category	Sum of Revenue	Sum of Total_Trans_Vol	Sum of Interest_Earne
Blue	46139398	581338	649588
Silver	5586332	48599	81208
Gold	2454072	18224	37378
Platinum	1135608	7490	16162
Total	55315410	655651	784338

QTR revenue and total trans count

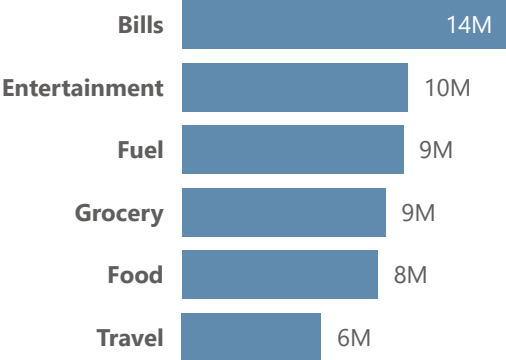
Sum of Revenue Sum of Total_Trans_Vol



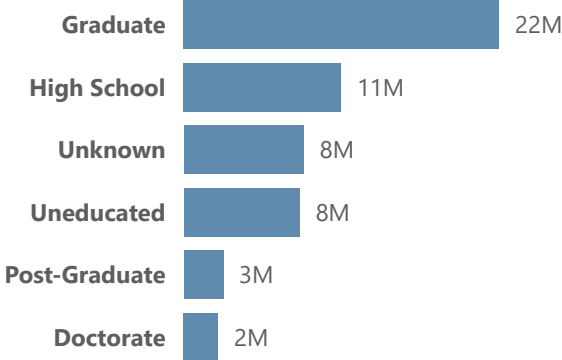
Revenue by Expenditure Type



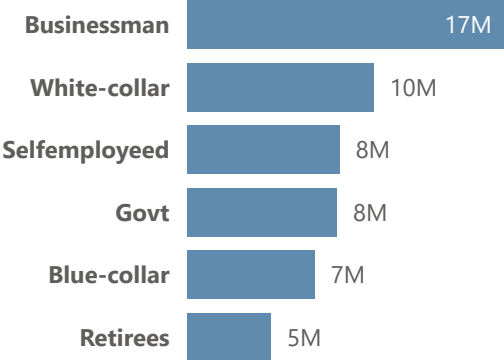
Revenue by Expenditure Type



Revenue by Education level



Revenue by Profession



Revenue by Card Category

