

HR Analytics Dashboard

Human Resources

Research &
Development

Sales

6.50K

Average of MonthlyIncome

7.01

Average of YearsAtCompany

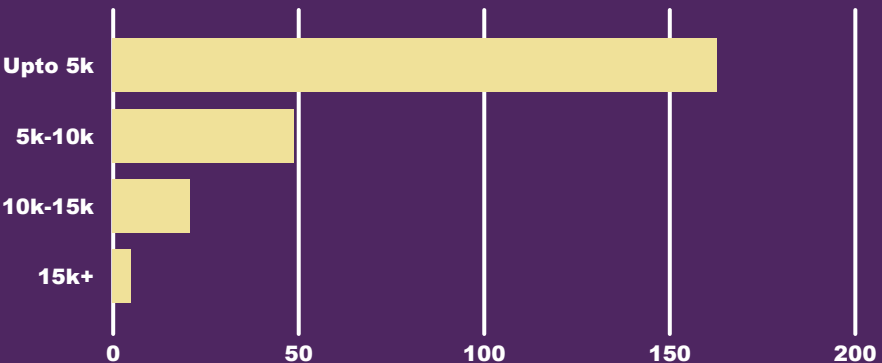
238

Sum of Attrition count

36.92

Average of Age

Sum of Attrition count by SalarySlab



JobRole	1	2	3	4	Total
Healthcare Representative	2	2	1	4	9
Human Resources	5	2	3	2	12
Laboratory Technician	20	8	21	13	62
Manager	1	2	1	1	5
Manufacturing Director	2	2	4	2	10
Research Director	0	1	1	0	2
Research Scientist	13	10	15	9	47
Sales Executive	17	9	18	14	58
Sales Representative	7	10	9	7	33
Total	67	46	73	52	238

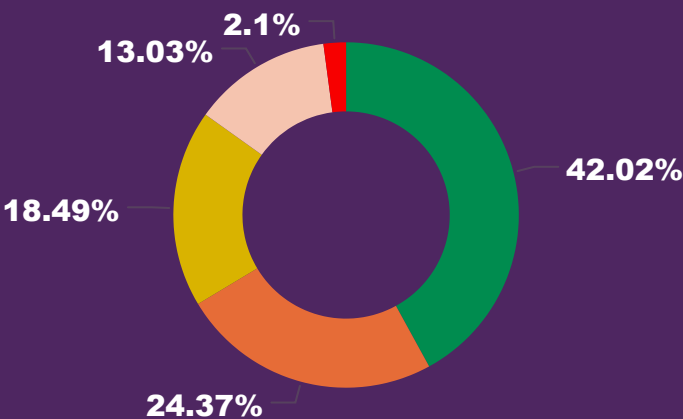
16%

Attrition Rate

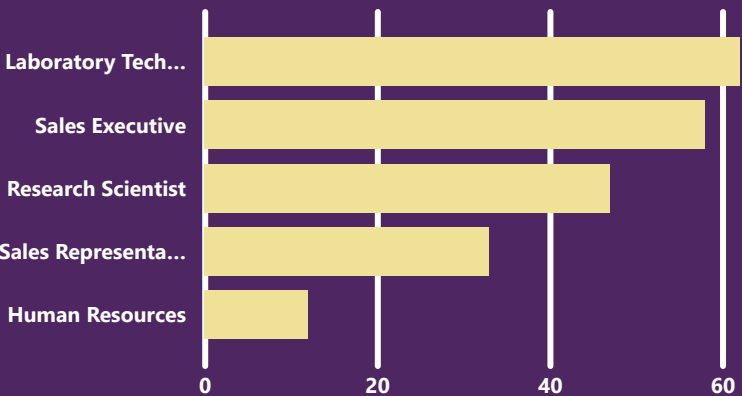
1480

Sum of EmployeeCount

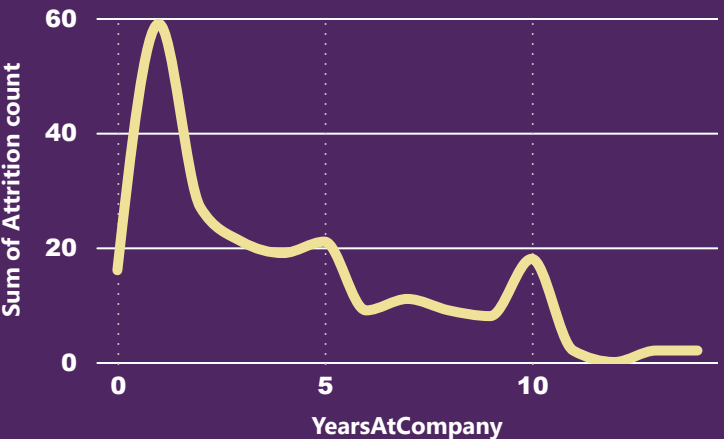
Attrition by Education



Sum of Attrition count by JobRole



Sum of Attrition count by
YearsAtCompany



Sum of Attrition count by AgeGroup

