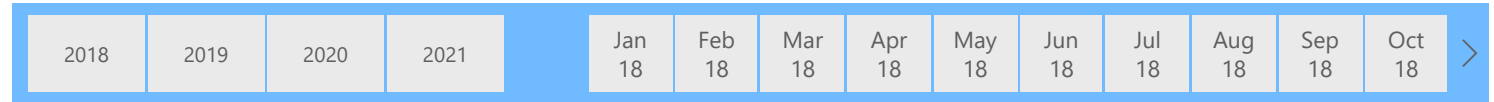


Finance Dashboard



₹ 1.51M

Income

78.41%

Expense %

21.59%

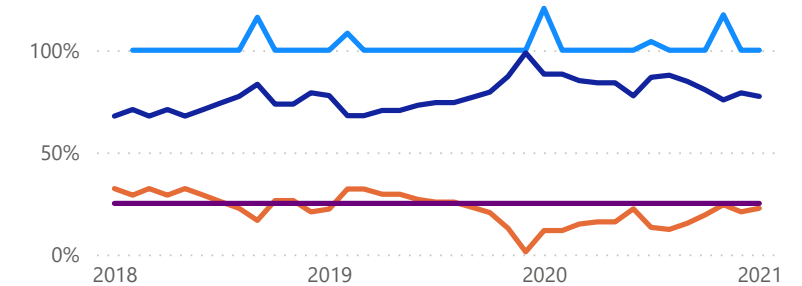
Savings %

₹ 325.5K

Net Worth Generated

Do I spend / save according to what I earn

Income Change MoM % Expense % Savings % Savings target



All time

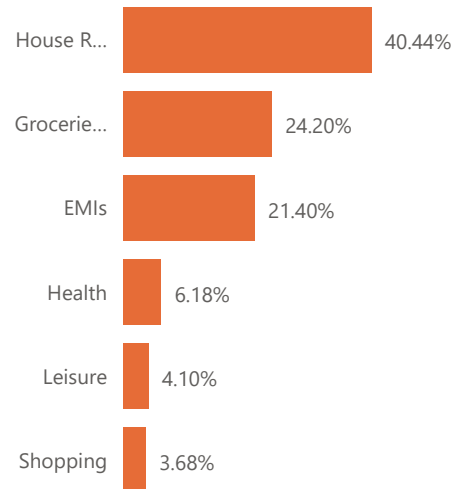
₹ 1.51M

78.41%

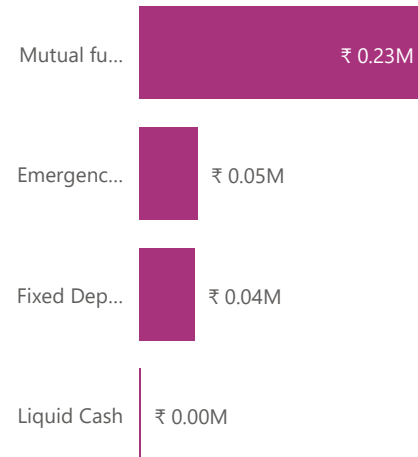
21.59%

₹ 325.5K

Where/ How do I spend ?



Where/ How do I Save?



Detailed Statement

Type	2018	2019	2020	2021	Total
Income	₹3,92,000.00	₹4,65,000.00	₹5,93,000.00	₹57,500.00	₹15,07,500.00
Savings	₹1,04,500.00	₹1,09,000.00	₹99,000.00	₹13,000.00	₹3,25,500.00
Expense	₹2,87,500.00	₹3,56,000.00	₹4,94,000.00	₹44,500.00	₹11,82,000.00
Total	₹7,84,000.00	₹9,30,000.00	₹11,86,000.00	₹1,15,000.00	₹30,15,000.00