

Tableau Dashboard

SALES

2,297,201

PROFIT

286,397

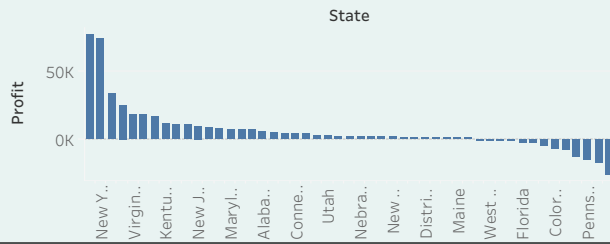
QUANTITY

37,873

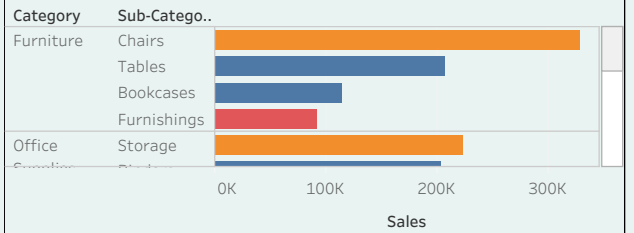
DISCOUNT

1,561

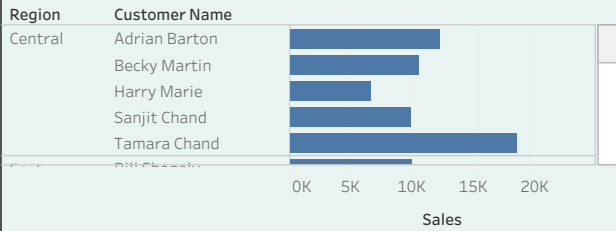
statewise porfit b/w data range using parameter



Max and Min sales in each category



Top 5 Customers in Each Region



Region Wise sale using donut

