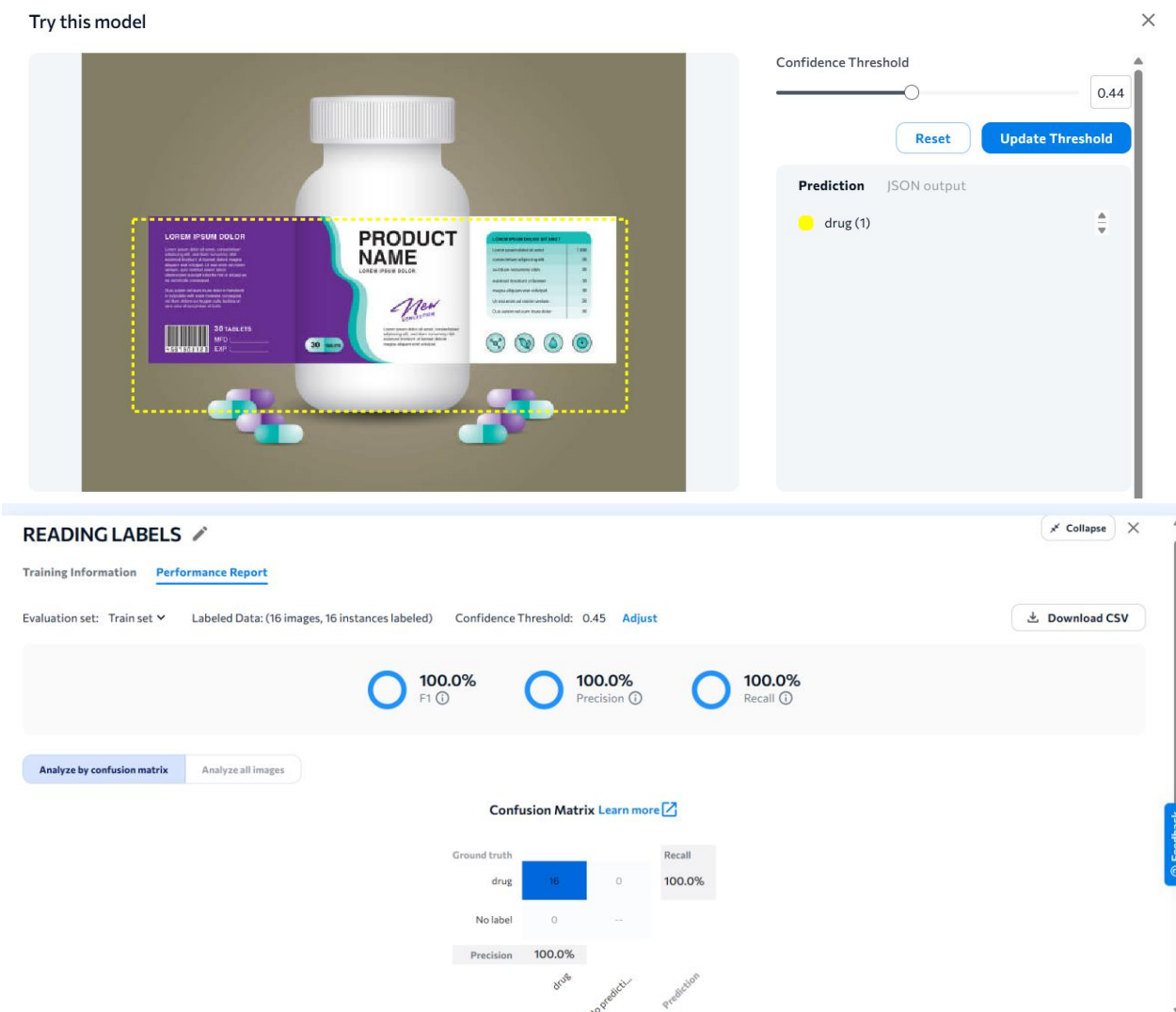


ANS 1.

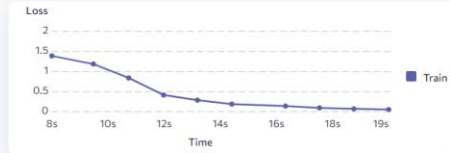


READING LABELS

 Collapse 

[Training Information](#) [Performance Report](#)

Loss Chart



Validation Chart

No data available. The Validation Chart only displays when the Dev set has at least 6 images.

Trained from AutoGenerated-05-16-2025_1

Split


Split distribution on labeled images

16 train 4 dev 0 test 1 unassigned

[View Images](#)

Deploy


Cloud Deployment


 Untitled endpo...

+ Create Endpoint

Self Hosted Deployment

 LandingEdge

 Container Deploy

Untitled endpoint  

Model
Model-05-16-2025_1

...

Confidence Threshold
0.45

Prediction Cost
1 credit / image

[Try this model](#)

...

Model

Apr 16 - May 16

Class

Confidence Score

Human Judgment

[More filters](#)

Labels: ☒

Label caption: ☒ Class Name ☒ Confidence score

OK/NG: ☐

Sort options: Upload time (Newest to Oldest)

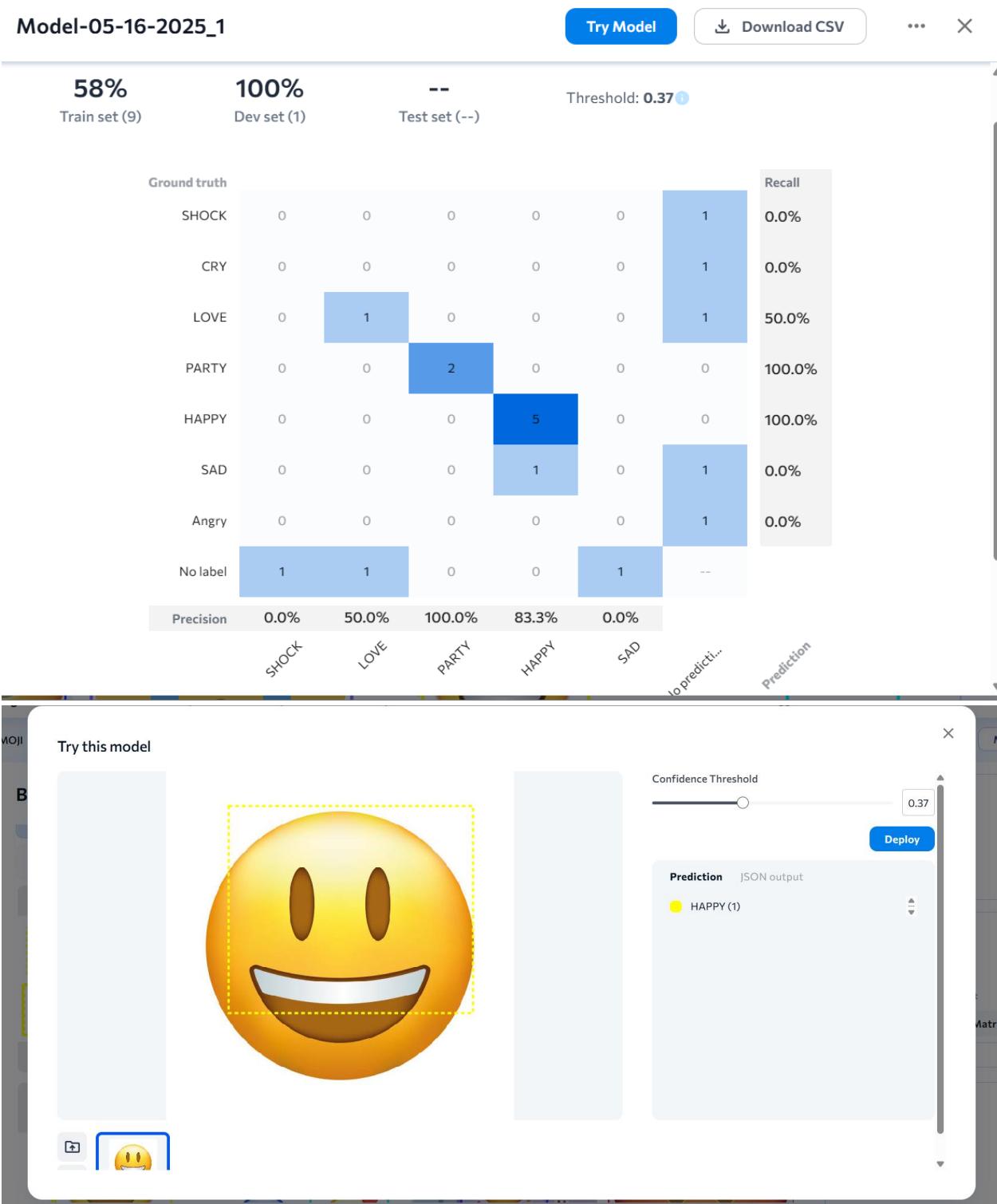
0 media

50 per page

1 of 0

API Inference

ANS 2.



Try this model





Confidence Threshold

0.37

Deploy

Prediction

JSON output

HAPPY (1)

Confusion Matrix [Learn more](#)

Ground truth							Recall
SHOCK	0	0	0	0	0	1	0.0%
CRY	0	0	0	0	0	1	0.0%
LOVE	0	1	0	0	0	1	50.0%
PARTY	0	0	2	0	0	0	100.0%
HAPPY	0	0	0	4	0	0	100.0%
SAD	0	0	0	1	0	1	0.0%
Angry	0	0	0	0	0	1	0.0%
No label	1	1	0	0	1	--	
Precision	0.0%	50.0%	100.0%	80.0%	0.0%		
	SHOCK	LOVE	PARTY	HAPPY	SAD	predicti...	Prediction