



Overall



Vehicle Type



Revenue



Cancellation



Ratings

Date

01-07-2024

08-07-2024

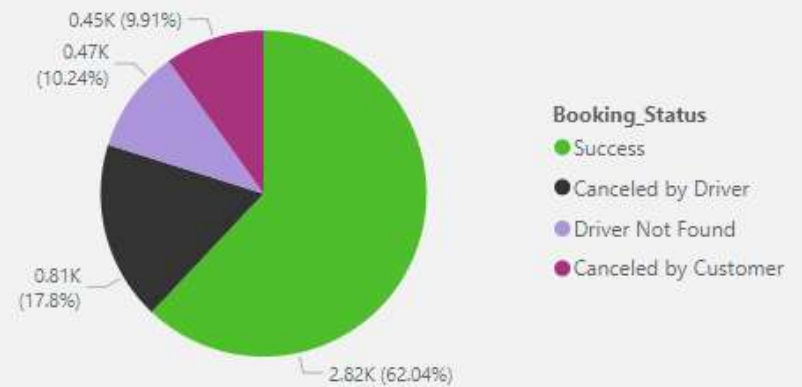
Total Bookings

4550

Total Booking Value

2M

Booking Status Breakdown



Ride Volume Over Time





Overall



Vehicle Type



Revenue










Cancellation



Ratings

01-07-2024

08-07-2024

Vehicle Type	Total Booking Value	Success Booking Value	Avg. Distance Travelled	Total Distance Travelled
 Prime Sedan	333K	219K	24.91	10K
 Prime SUV	327K	187K	24.35	9K
 Prime Plus	335K	202K	24.13	9K
 Mini	359K	233K	25.42	11K
 Auto	355K	225K	10.03	4K
 Bike	408K	233K	24.51	11K
 E-Bike	355K	218K	25.13	10K



Overall



Vehicle Type



Revenue



Cancellation

CTRL+click here to follow link



Ratings

Revenue By Payment Method



Date

01-07-2024

08-07-2024

Top 5 Customers

Customer_ID	Booking_Value
CID150442	2993
CID248583	2976
CID625295	2980
CID681264	2977
CID692096	2990
Total	14916

Revenue By Payment Method





Overall



Vehicle Type



Revenue



Cancellation



Ratings

Date

01-07-2024

08-07-2024

Total Bookings

4550

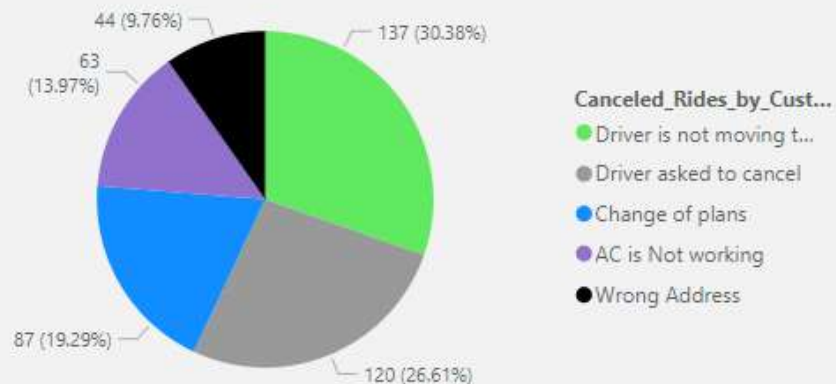
Succeeded Bookings

2823

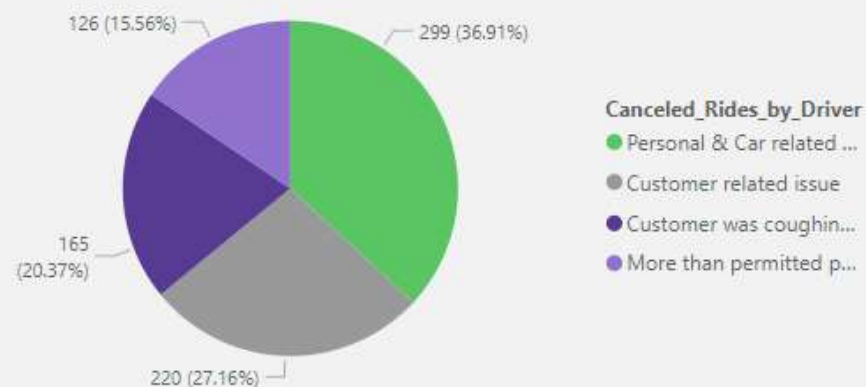
Canceled Bookings

1261

Canceled Rides By Customers



Canceled Rides By Drivers





Overall



Vehicle Type



Revenue

CTRL+click here to follow link



Cancellation



Ratings

01-07-2024

08-07-2024

Driver Ratings

Prime Sedan	Prime SUV	Prime Plus	Mini	Auto	Bike	E-Bike
3.99	4.04	3.99	3.96	4.01	4.03	3.98

Customer Rating

Prime Sedan	Prime SUV	Prime Plus	Mini	Auto	Bike	E-Bike
3.96	4.02	3.98	4.02	3.99	3.97	4.01