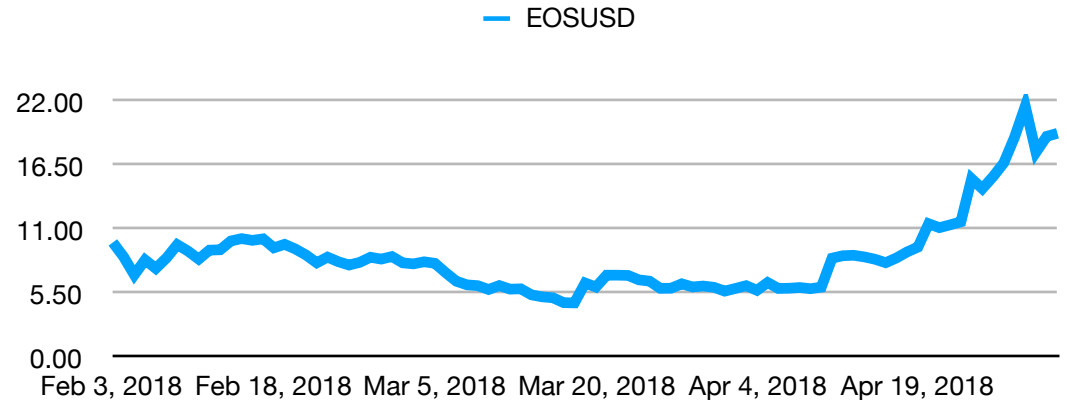
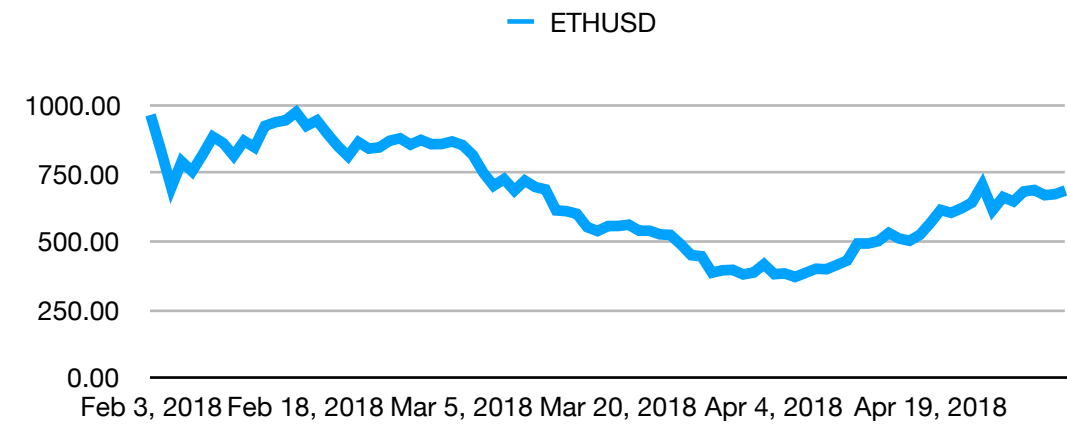
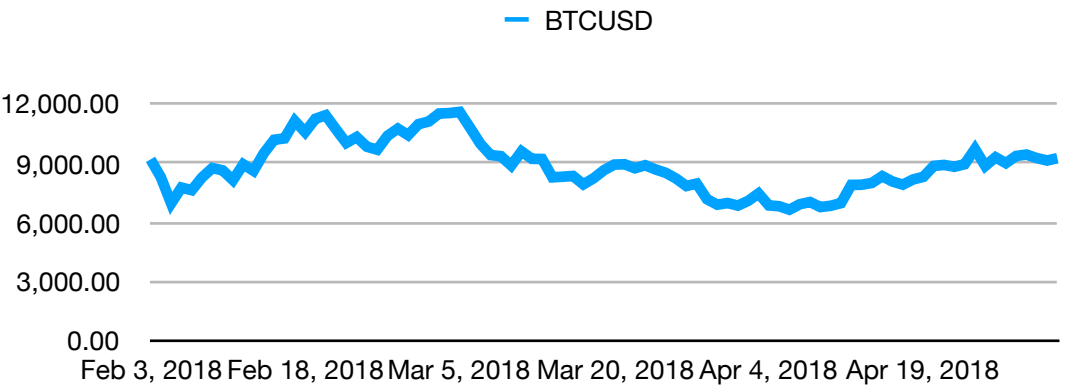
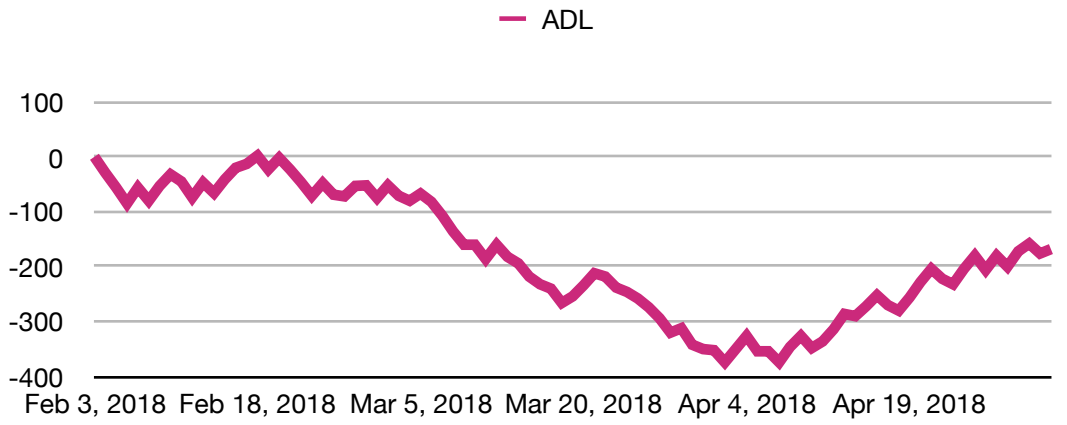


cci30_adl_2018-05-03				
Date	ADL	BTCUSD	ETHUSD	EOSUSD
Feb 3, 2018	0	9,174.91	964.02	9.84
Feb 4, 2018	-29	8,277.01	834.68	8.61
Feb 5, 2018	-56	6,955.27	697.95	7.06
Feb 6, 2018	-85	7,754	793.12	8.34
Feb 7, 2018	-56	7,621.3	757.07	7.61
Feb 8, 2018	-80	8,265.59	817.81	8.51
Feb 9, 2018	-53	8,736.98	883.87	9.65
Feb 10, 2018	-32	8,621.9	860.42	9.1
Feb 11, 2018	-45	8,129.97	814.66	8.41
Feb 12, 2018	-74	8,926.57	868.71	9.18
Feb 13, 2018	-47	8,598.31	845.26	9.21
Feb 14, 2018	-66	9,494.63	923.56	9.97
Feb 15, 2018	-41	10,166.4	936.98	10.17
Feb 16, 2018	-20	10,233.9	944.21	10.02
Feb 17, 2018	-13	11,112.7	974.12	10.15
Feb 18, 2018	2	10,551.8	923.92	9.38
Feb 19, 2018	-23	11,225.3	943.87	9.68
Feb 20, 2018	-2	11,403.7	895.37	9.28
Feb 21, 2018	-23	10,690.4	849.97	8.76
Feb 22, 2018	-46	10,005	812.85	8.09
Feb 23, 2018	-71	10,301.1	864.19	8.58
Feb 24, 2018	-48	9,813.07	840.52	8.19
Feb 25, 2018	-69	9,664.73	844.81	7.9
Feb 26, 2018	-72	10,366.7	869.32	8.13
Feb 27, 2018	-53	10,725.6	878.27	8.57
Feb 28, 2018	-52	10,397.9	855.2	8.41
Mar 1, 2018	-75	10,951	872.2	8.63
Mar 2, 2018	-52	11,086.4	856.85	8.09
Mar 3, 2018	-71	11,489.7	857.23	8
Mar 4, 2018	-80	11,512.6	866.68	8.18
Mar 5, 2018	-67	11,573.3	853.68	8.05
Mar 6, 2018	-82	10,779.9	816.95	7.25
Mar 7, 2018	-107	9,965.57	752.83	6.51
Mar 8, 2018	-136	9,395.01	704.6	6.2
Mar 9, 2018	-160	9,337.55	728.92	6.13
Mar 10, 2018	-160	8,866	686.89	5.8
Mar 11, 2018	-186	9,578.63	723.34	6.14
Mar 12, 2018	-160	9,205.12	699.83	5.83
Mar 13, 2018	-182	9,194.85	690.83	5.86
Mar 14, 2018	-194	8,269.81	614.29	5.34
Mar 15, 2018	-218	8,300.86	611.3	5.17
Mar 16, 2018	-232	8,338.35	601.67	5.09
Mar 17, 2018	-240	7,916.88	552.78	4.67
Mar 18, 2018	-266	8,223.68	538.64	4.65
Mar 19, 2018	-254	8,630.65	556.73	6.36
Mar 20, 2018	-234	8,913.47	557.18	6.01
Mar 21, 2018	-212	8,929.28	561.73	7.03
Mar 22, 2018	-218	8,728.47	539.7	7.03
Mar 23, 2018	-238	8,879.62	539.62	7.01
Mar 24, 2018	-246	8,668.12	526.44	6.63
Mar 25, 2018	-258	8,495.78	524.29	6.52
Mar 26, 2018	-274	8,209.4	489.95	5.9
Mar 27, 2018	-294	7,833.04	450.12	5.91
Mar 28, 2018	-320	7,954.48	446.28	6.29
Mar 29, 2018	-312	7,165.7	385.97	6.02



<b>Mar 30, 2018</b>	-342	6,890.52	394.65	6.1
<b>Mar 31, 2018</b>	-350	6,973.53	396.46	5.99
<b>Apr 1, 2018</b>	-352	6,844.23	379.61	5.66
<b>Apr 2, 2018</b>	-374	7,083.8	386.43	5.89
<b>Apr 3, 2018</b>	-350	7,456.11	416.89	6.13
<b>Apr 4, 2018</b>	-326	6,853.84	380.54	5.73
<b>Apr 5, 2018</b>	-354	6,811.47	383.23	6.4
<b>Apr 6, 2018</b>	-354	6,636.32	370.29	5.89
<b>Apr 7, 2018</b>	-374	6,911.09	385.31	5.91
<b>Apr 8, 2018</b>	-346	7,023.52	400.51	5.97
<b>Apr 9, 2018</b>	-326	6,770.73	398.53	5.87
<b>Apr 10, 2018</b>	-348	6,834.76	414.24	6
<b>Apr 11, 2018</b>	-336	6,968.32	430.54	8.49
<b>Apr 12, 2018</b>	-314	7,889.25	492.94	8.7
<b>Apr 13, 2018</b>	-286	7,895.96	492.74	8.74
<b>Apr 14, 2018</b>	-290	7,986.24	501.48	8.6
<b>Apr 15, 2018</b>	-272	8,329.11	531.7	8.4
<b>Apr 16, 2018</b>	-252	8,058.67	511.15	8.1
<b>Apr 17, 2018</b>	-270	7,902.09	502.89	8.51
<b>Apr 18, 2018</b>	-280	8,163.42	524.79	9.03
<b>Apr 19, 2018</b>	-256	8,294.31	567.89	9.44
<b>Apr 20, 2018</b>	-228	8,845.83	615.72	11.45
<b>Apr 21, 2018</b>	-204	8,895.58	605.4	11.11
<b>Apr 22, 2018</b>	-222	8,802.46	621.86	11.35
<b>Apr 23, 2018</b>	-232	8,930.88	642.55	11.61
<b>Apr 24, 2018</b>	-204	9,697.5	708.16	15.31
<b>Apr 25, 2018</b>	-180	8,845.74	615.42	14.46
<b>Apr 26, 2018</b>	-206	9,281.51	662.81	15.49
<b>Apr 27, 2018</b>	-180	8,987.05	647.03	16.67
<b>Apr 28, 2018</b>	-200	9,348.48	683.68	18.87
<b>Apr 29, 2018</b>	-172	9,419.08	688.88	21.54
<b>Apr 30, 2018</b>	-158	9,240.55	669.92	17.58
<b>May 1, 2018</b>	-176	9,119.01	673.61	18.95
<b>May 2, 2018</b>	-168	9,235.92	687.15	19.21

Table 1