



Massachusetts General Hospital (MGH)



27.89K

Total Admission

974

Total Patient

47.7K

Total Procedure

7.28

Avg Stay(hr)

854

Readmitted count

3.64K

average cost

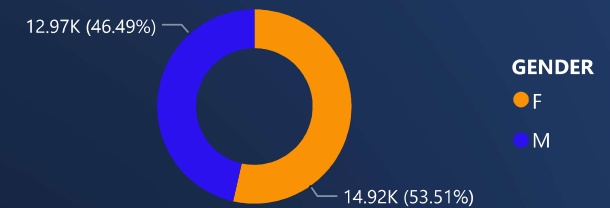
Total Claim Cost by Encounter Class



Total Admission by CITY



Total Admission by GENDER



ETHNICITY

All

Age

All

CITY

All

MARITAL

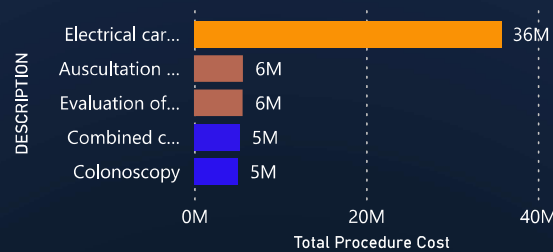
All

RACE


All

Clear all slicers

Total Cost by Procedure

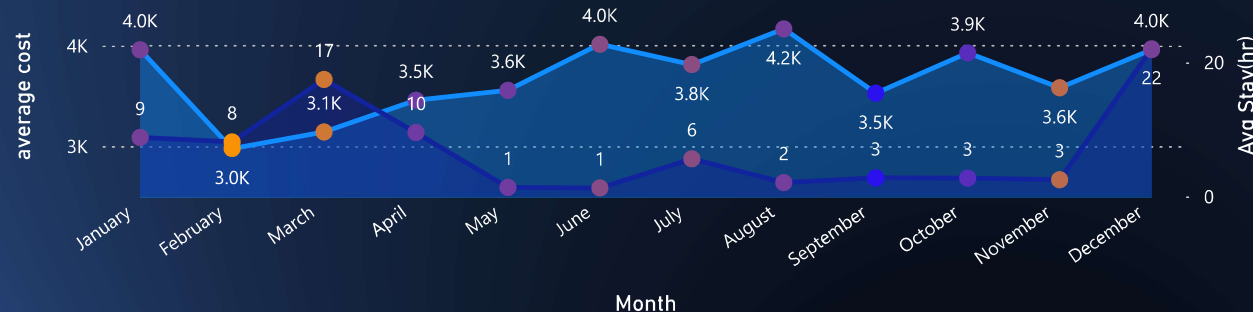


Payer and Admission



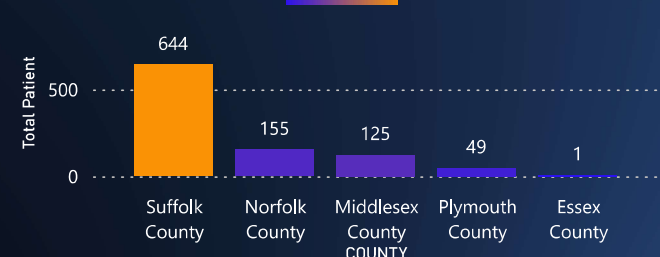
Average Cost and Avg Stay(hr) by Month

● average cost ● Avg Stay(hr)



Total Patient by COUNTY

Count of DESCRIPTION 0.02K 31.63K





Massachusetts General Hospital (MGH)



2011

2012

2013

2014

2015

2016

2017

2018

2019

2020

2021

2022

\$102M

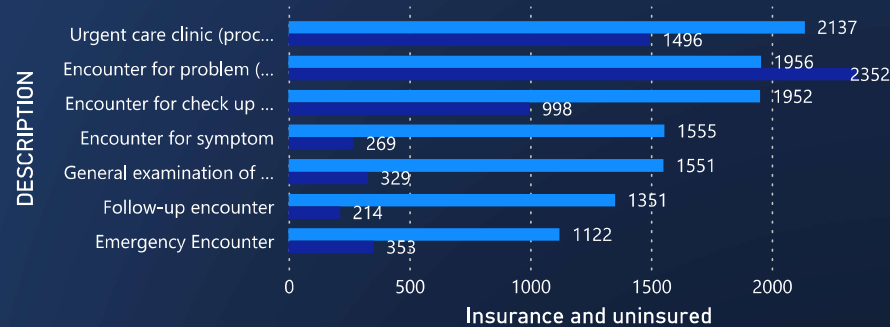
Total Claim Cost

31.10M

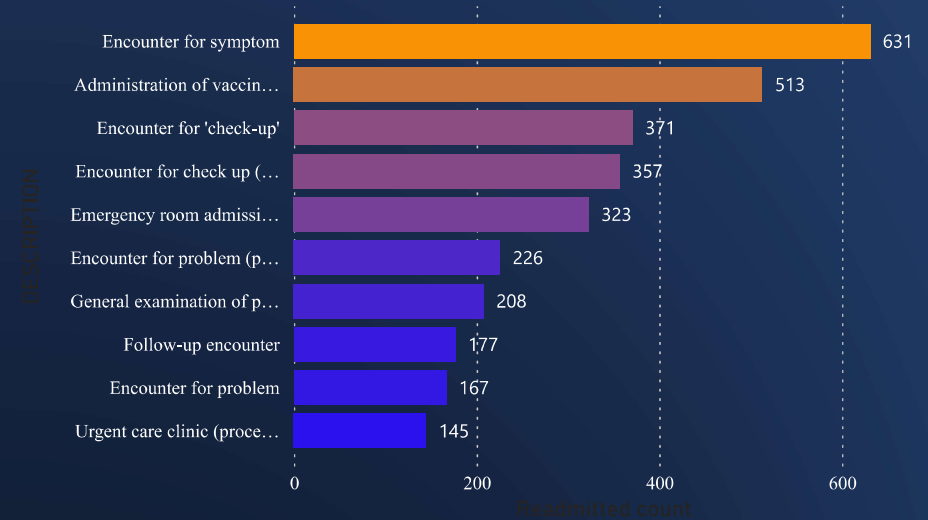
Total Payer Cover

Insurance and Uninsured by DESCRIPTION

Insurance Uninsured

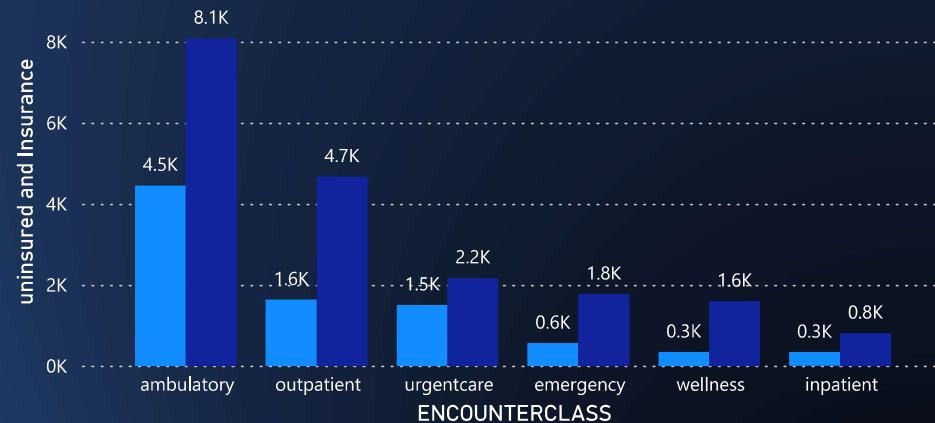


Readmitted count by DESCRIPTION

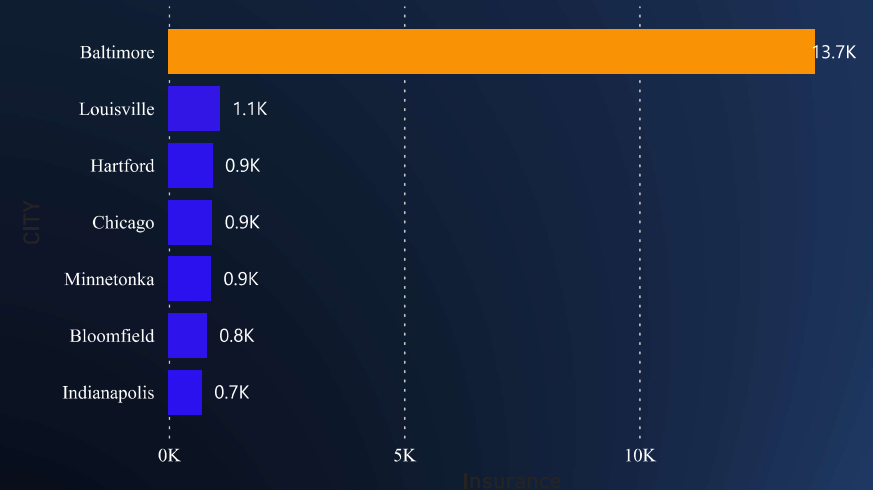


Uninsured and Insurance by ENCOUNTERCLASS

Uninsured Insurance



Insurance by City





Massachusetts General Hospital (MGH)



2011

2012

2013

2014

2015

2016

2017

2018

2019

2020

2021

2022

Encounter and Total claim

ENCOUNTERCLASS	Total Claim Cost	Last Year Total Claim	YOY
wellness	\$7,22,005	\$8,18,855.57	-416.46%
emergency	\$8,43,931	\$10,12,723.93	-535.08%
inpatient	\$8,74,415	\$8,35,042.13	287.76%
outpatient	\$12,62,620	\$10,95,219.19	354.27%
urgentcare	\$22,87,122	\$19,54,763.7	605.46%
Total	\$95,93,539	\$83,87,760.819999999	444.88%

Payer and Total claim

NAME	Total Claim Cost	Last Year Total Claim	YOY
Aetna	\$2,10,863	\$1,55,918.2	809.46%
Anthem	\$3,65,446	\$1,29,074.35	3178.98%
Blue Cross Blue Shield	\$4,57,261	\$3,04,686.48	1653.01%
Cigna Health	\$2,42,431	\$3,05,508.98	-752.09%
Dual Eligible	\$88,334	\$1,64,045.52	-1443.27%
Humana	\$4,26,845	\$3,23,642.19	947.80%
Medicaid	\$13,15,353	\$4,79,096.37	4187.84%
Total	\$95,93,539	\$83,87,760.82	444.88%



Massachusetts General Hospital (MGH)



2011

2012

2013

2014

2015

2016

2017

2018

2019

2020

2021

2022

Bottom

Ranks

10

Top

DESCRIPTION	Rank Total Claim
Urgent care clinic (procedure)	23330409
Prenatal visit	11889119
Encounter for check up (procedure)	9461215
Encounter for problem	8825245
General examination of patient (procedure)	8227432
Prenatal initial visit	8175369
Encounter for 'check-up'	6333169
Emergency Encounter	4811800
Patient encounter procedure	3373896
Encounter for problem (procedure)	3334724

Rank Total Claim by DESCRIPTION

