



BANK LOAN REPORT | SUMMARY

Total Loan Application

38.6K

MTD
4.3K

MoM
6.9%

Total Loan Application

\$435.8M

MTD
\$54.0M

MoM
13.0%

Total Amount Received

\$473.1M

MTD
\$58.1M

MoM
15.8%

Avg Interest Date

12.0%

MTD
12.4%

MoM
3.5%

Avg DTI

13.3%

MTD
13.7%

MoM
2.7%

Summary

Overview

Detail

State

All

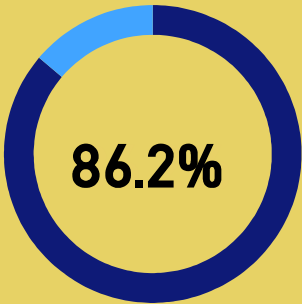
Grade

All

Purpose

All

GOOD LOAN ISSUED



Good Loan Application

33.2K

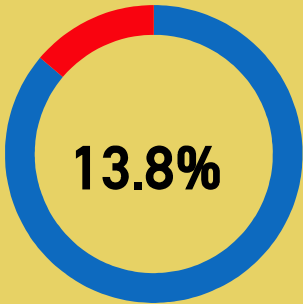
Good Loan Funded Amount

\$370.2M

Good Loan Recived Amount

\$435.8M

BAD LOAN ISSUED



Bad Loan Application

5.3K

Bad Loan Funded Amount

\$65.5M

Bad Loan Recived Amount

\$37.3M

LOAN SATUS

Loan Status	Total Loan Application	Total Funded Amount	Total Amount Recived	MTD Funded Amount	MTD Total Amount Recived	Avg Interest Rate	Avg DTI
Fully Paid	32145	\$35,13,58,350	\$41,15,86,256	\$4,13,02,025.0	\$4,78,15,851	11.64%	13.1
Current	1098	\$1,88,66,500	\$2,41,99,914	\$39,46,625.0	\$49,34,318	15.10%	14.7
Charged Off	5333	\$6,55,32,225	\$3,72,84,763	\$87,32,775.0	\$53,24,211	13.88%	14.0
Grand Total	38576	\$43,57,57,075	\$47,30,70,933	\$5,39,81,425.0	\$5,80,74,380	12.05%	13.3



BANK LOAN REPORT | OVERVIEW

Total Loan Application

38.6K

MTD
4314

MoM
6.9%

Total Loan Application

\$435.8M

MTD
\$54.0M

MoM
13.0%

Total Amount Received

\$473.1M

MTD
\$58.1M

MoM
15.8%

Avg Interest Date

12.0%

MTD
12.4%

MoM
3.5%

Avg DTI

13.3%

MTD
13.7%

MoM
2.7%

Summary

Overview

Detail

Select Measure

Total Loan Application

State

All

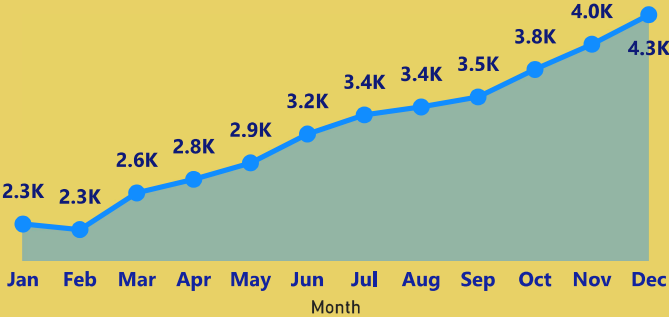
Grade

All

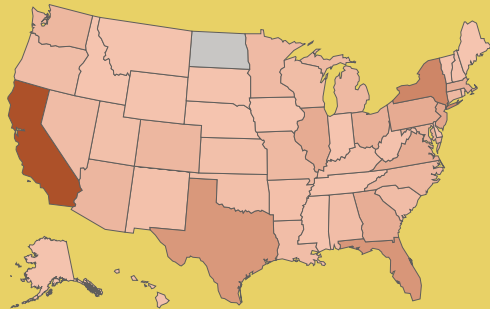
GOOD VS BAD LOAN

All

Total Loan Application by Month

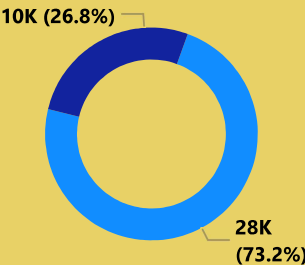


Total Loan Application by State

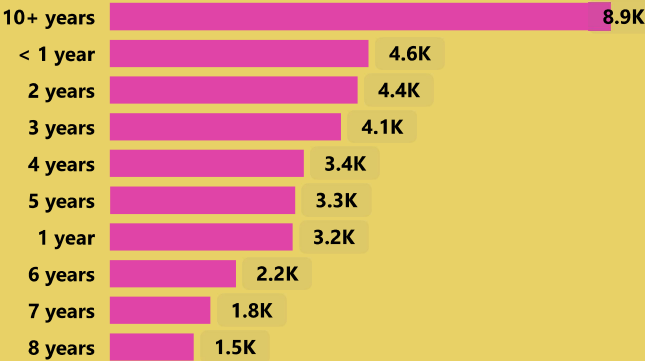


Total Loan Application by Term

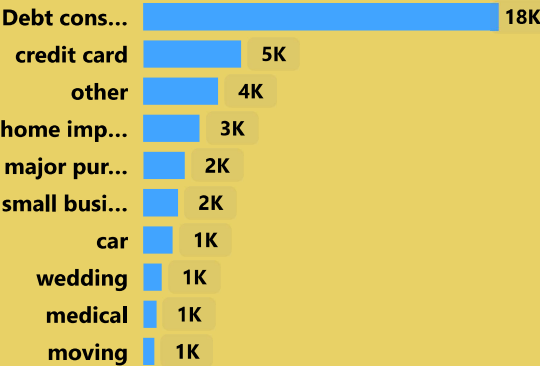
Term 36 months 60 months




Total Loan Application by Employee Length



Total Loan Application by Purpose



Total Loan Application by Home Ownership





Summary

Overview

Detail

State

All

Grade

All

GOOD VS BAD LOAN

All

BANK LOAN REPORT | OVERVIEW

Total Loan Application

38.6K

MTD
4314

MoM
6.9%

Total Loan Application

\$435.8M

MTD
\$54.0M

MoM
13.0%

Total Amount Received

\$473.1M

MTD
\$58.1M

MoM
15.8%

Avg Interest Date

12.0%

MTD
12.4%

MoM
3.5%

Avg DTI

13.3%

MTD
13.7%

MoM
2.7%

ID	Purpose	Home Ownership	Grade	Sub Grade	Issue Date	Total Funded Amount	Sum of int_rate	Sum of installment	Total Amount Recived
356549	Debt consolidation	MORTGAGE	C	C1	08 October 2021	\$7,000	0.11	200.52	\$6,268
356699	moving	MORTGAGE	A	A2	08 October 2021	\$3,200	0.08	65.50	\$2,209
356784	credit card	MORTGAGE	D	D1	08 October 2021	\$2,750	0.13	92.48	\$3,302
356798	car	MORTGAGE	C	C5	08 October 2021	\$6,500	0.13	219.14	\$2,625
357157	renewable_energy	MORTGAGE	B	B2	08 October 2021	\$7,500	0.10	242.04	\$7,683
357165	Debt consolidation	MORTGAGE	B	B3	08 October 2021	\$4,000	0.10	129.69	\$4,669
357874	medical	MORTGAGE	C	C3	08 October 2021	\$5,150	0.12	172.07	\$5,404
357875	Debt consolidation	MORTGAGE	B	B2	08 October 2021	\$7,500	0.11	243.81	\$8,777
357882	home improvement	MORTGAGE	B	B1	08 October 2021	\$7,500	0.10	242.71	\$3,155
357884	credit card	MORTGAGE	B	B3	08 October 2021	\$7,500	0.11	244.94	\$8,103
357885	other	MORTGAGE	A	A4	08 October 2021	\$6,000	0.09	191.00	\$6,588
357886	home improvement	MORTGAGE	A	A4	08 October 2021	\$1,500	0.08	47.23	\$1,700
357888	Debt consolidation	MORTGAGE	C	C4	08 October 2021	\$7,500	0.13	251.70	\$9,061
357913	credit card	MORTGAGE	B	B4	08 October 2021	\$4,775	0.11	156.65	\$5,640
357979	major purchase	MORTGAGE	A	A4	08 October 2021	\$7,200	0.09	229.20	\$8,251
358230	small business	MORTGAGE	B	B5	08 October 2021	\$12,500	0.11	411.97	\$14,855
358343	Debt consolidation	MORTGAGE	C	C5	08 October 2021	\$5,400	0.13	182.06	\$6,554
358417	small business	MORTGAGE	A	A5	08 October 2021	\$12,000	0.09	383.73	\$13,785
358509	Debt consolidation	MORTGAGE	A	A2	09 January 2021	\$4,000	0.08	124.77	\$4,440