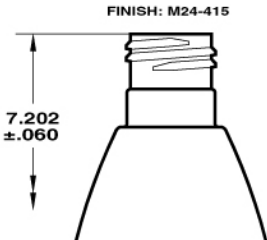
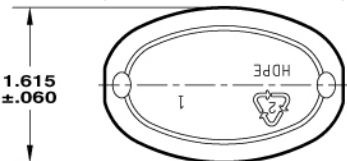
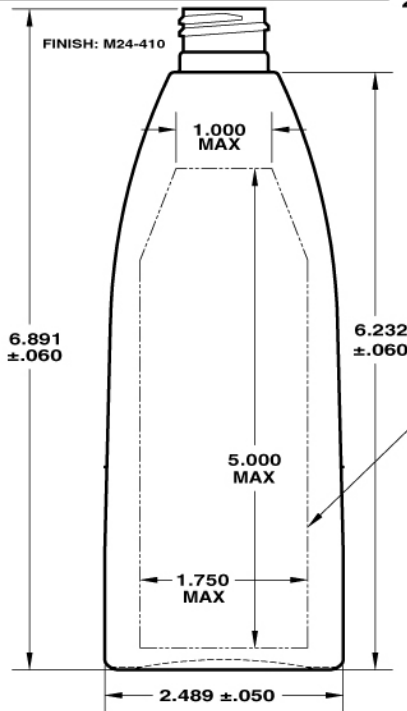


250 ML TEAR DROP



MAXIMUM DECO AREA

NOTES

1. 24 MM FINISHES SHOWN
2. MATERIAL: HDPE
3. WEIGHT 24.5 ± 2.5 GRAMS
4. NOMINAL FILL: 250 ML
5. OVERFLOW: 258 ± 7 ML

	M24SP415
T	Ø.932 ± .008
E	Ø.848 ± .008
H	.957 ± .015
S	.046 ± .015
I	

NOTES

1. 24 MM FINISHES SHOWN
2. MATERIAL: HDPE
3. WEIGHT 24.5 ± 2.5 GRAMS
4. NOMINAL FILL: 250 ML
5. OVERFLOW: 258 ± 7 ML

	M24SP410
T	Ø.932 ± .008
E	Ø.848 ± .008
H	.646 ± .015
S	.046 ± .015
I	

PRECISION BLOW MOLDING INC.