




directs to home-page

change to 'your account'  
tab if logged in.

Find a researcher

AboutJoinLogin



Kirstie Jane Whitaker, Ph.D.

Postdoctoral Fellow  
Department of Psychiatry  
Cambridge University, Cambridge, UK

Something missing?  
Contribute to Kirstie's profile.

Expertise

Field(s)

Neuroscience

Keywords

Developmental cognitive neuroimaging; MRI; fMRI; DTI; longitudinal analyses; reproducible and replicable research; emergence of psychiatric disorders; adolescence; network analyses; graph theory; cortical thickness; myelination; depression

Publication links

Pubmed  
Google Scholar

Project links

GitHub

Role model keywords

Woman

Contact

Email

[kw401@cam.ac.uk](mailto:kw401@cam.ac.uk)

Website

<http://www.kirstiewhitaker.com>

Social

[LinkedIn](#)

Testimonials

Seen Jane Doe give a great talk?  
Tell us about it.

Kirstie is a dynamic and engaging speaker. She has a clear passion for her work on structural and functional brain changes during childhood and adolescence and how aberrant developmental trajectories may underlie the emergence... [more](#)  
Rosalind F, Jan 4th 2016

I've heard Dr Whitaker speak at careers events about how she started her academic career in Physics and ended up in a department of Psychiatry and she's a great inspiration to students who may not know what direction to take!  
Marie C, Jan 4th 2016

This portion of the page is a panel you scroll through for info. All else (e.g. banners, name, testimonials) stays fixed.

changes to a 'manage your profile' button if logged in and viewing own profile.  
Routes to log-in if not logged on.  
Routes to edit profile if logged in.

Panel scrolls through all testimonials (trying to avoid profiles looking too empty for people with few testimonials)