

Credit card Transaction Report

Revenue

55M

trans amt

45M

total interest

7.84M

trans cnt

656K

Med Low High

Q4 Q3 Q2 Q1

Week_start_date

Week_start_date

All

F M

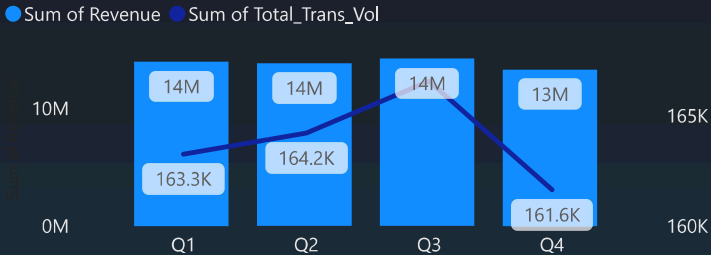
Silver Blue Gold Platin...

Card_Category	Sum of Revenue	Sum of Total_Trans_Amt	Sum of Interest_Earned
Blue	46139398	36957875	6,495,887.74
Silver	5586332	4586746	812,081.28
Gold	2454072	2024078	373,784.16
Platinum	1135608	953314	161,629.05
Total	55315410	44522013	7,843,382.23

Revenue by Exp Type



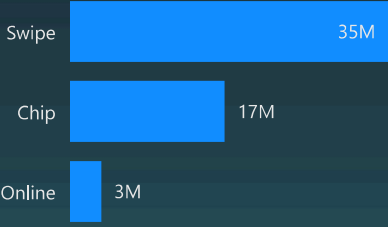
Revenue and Sum of Total_Trans_Vol by Qtr



Revenue by card category



Revenue by use chip



Revenue by education level



Revenue by customer job



Credit card customer

Revenue

55M

trans amt

45M

income

576M

css

3.19

Q4

Q3

Q2

Q1

Med

Low

High

Silver

Blue

Gold

Platin...

M

30M

F

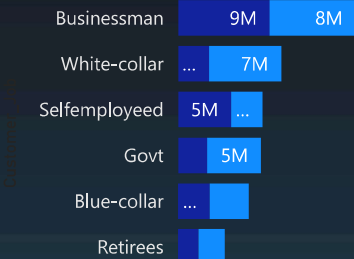
25M

Customer_Job Sum of Revenue Sum of Income Sum of Interest_Earned

Blue-collar	6904279	72262158	952,800.57
Businessman	17387832	186959919	2,539,390.31
Govt	8111701	88773989	1,160,016.37
Retirees	4535184	48675030	630,359.24
Selfemployeed	8261758	75313288	1,119,741.81
White-collar	10114656	103930055	1,441,073.93
Total	55315410	575914439	7,843,382.23

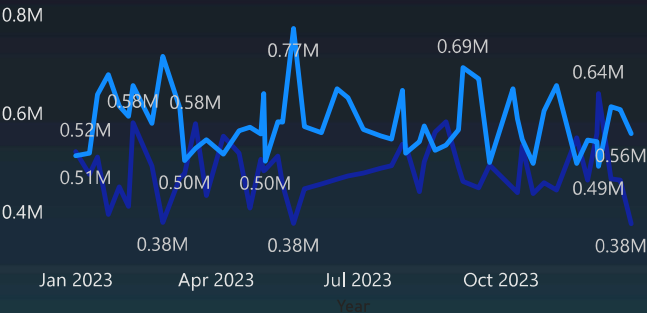
Revenue by age group

Gender ● F ● M




Revenue by week

Gender ● F ● M



Revenue by income group

Gender ● F ● M



Revenue by age group

Gen... ● F ● M




Revenue by marital status

Gen... ● F ● M



Revenue by state wise

Gend... ● F ● M



Revenue by education lvl

Gender ● F ● M

