



WELCOME

TO

MySQL_Project_BI_Visualization

CONTENT

SALES_1

SALES_2

SALES_3



Sales & Profit by Year



1.56K

DISCOUNT

2.30M

SALES

286.40K

PROFIT

38K

QUANTITY

Sales by Customer_ID



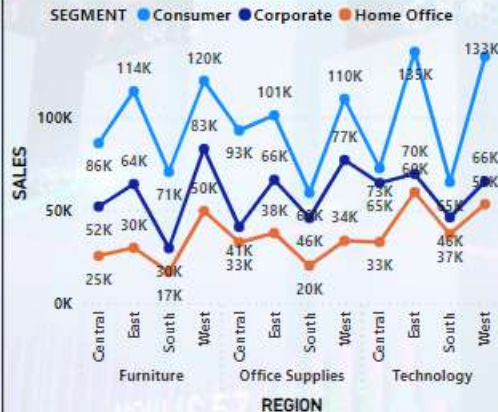
CUSTOMER_ID

Order_Count by Customer_ID



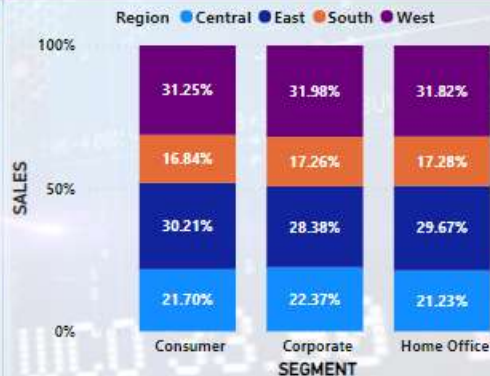
CUSTOMER_ID

Sales by Category, Region and Segment



REGION

Sales by Segment & Region



SEGMENT

Sales & Profit by Sub_Category

Tables 206965.532 ▼ -17725.4811

Binders 203412.733 ▲ 30221.7633

Machines 189238.631 ▲ 3384.7569

Total_Sales by City & Category

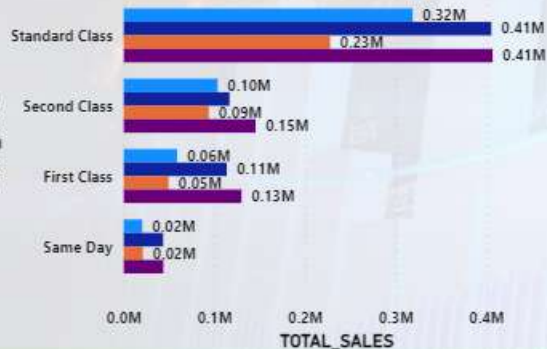
1198/1198 displayed



Total_Sales by Ship_Mode & Region

REGION Central East South West

SHIP_DATE



38K

QUANTITY

2.30M

SALES

0.29M

PROFIT

1.56K

DISCOUNT

Sales, Profit, Quantity and Discount by Product_Name

VALUES Sales Profit Quantity Discount



Sales by Category & Order_Id



Sales & Profit by Ship_Mode

VALUES Sales Profit



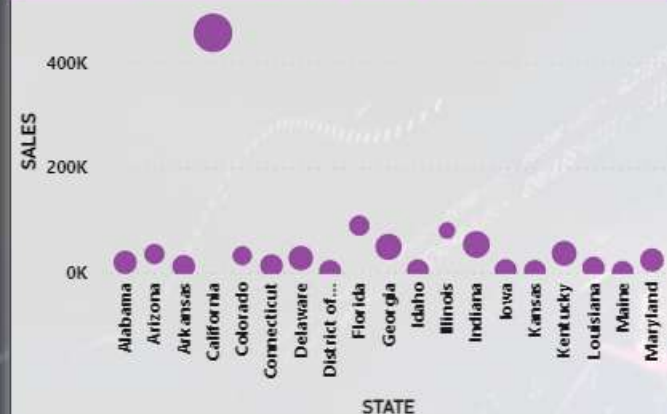
Sales & Profit by City

Burlington 21668.082 ▼ -3622.8772

Arlington 20214.532 ▲ 4169.6969

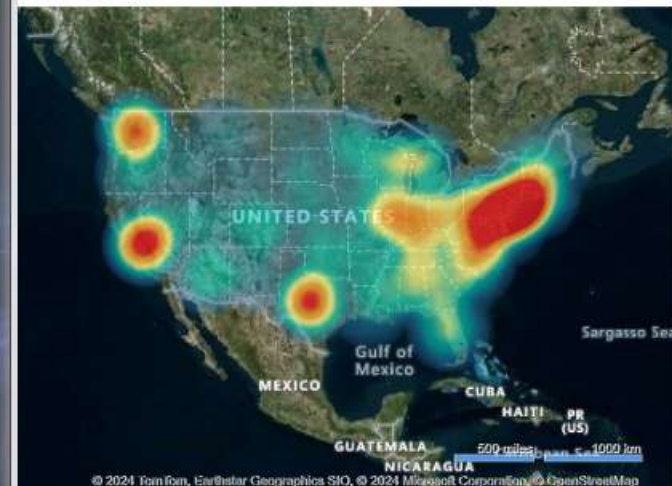
Dallas 20131.9322 ▼ -2846.5

TOTAL SALES-PROFITwise by Quantity

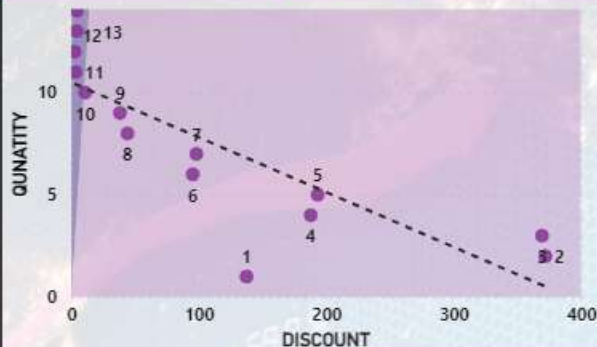


Sales by State and Category

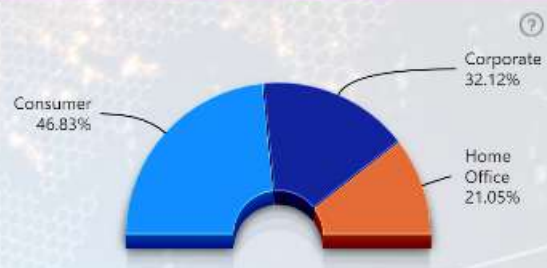
142/142 displayed



Discount by Quantity



Profit by Segment



38K

QUANTITY

1.56K

DISCOUNT

0.29M

PROFIT

2.30M

SALES

Total_Sales by Sub_Category

