



# Super Store Data

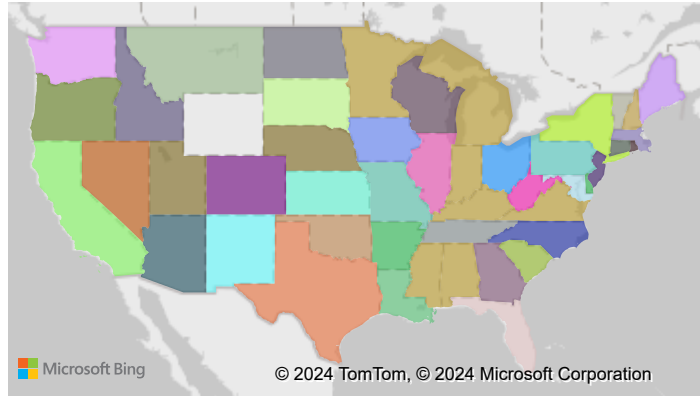
Total Profits (2014-2017)

286,397.79

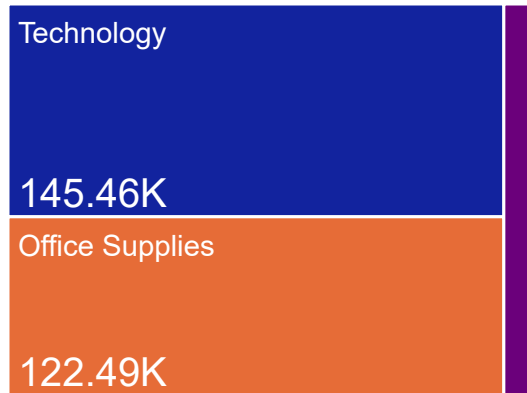
Total Sales (2014-2017)

2,297,201.07

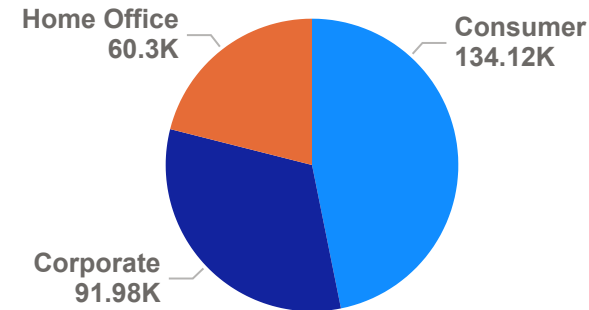
Total Profits per State (2014-2017)



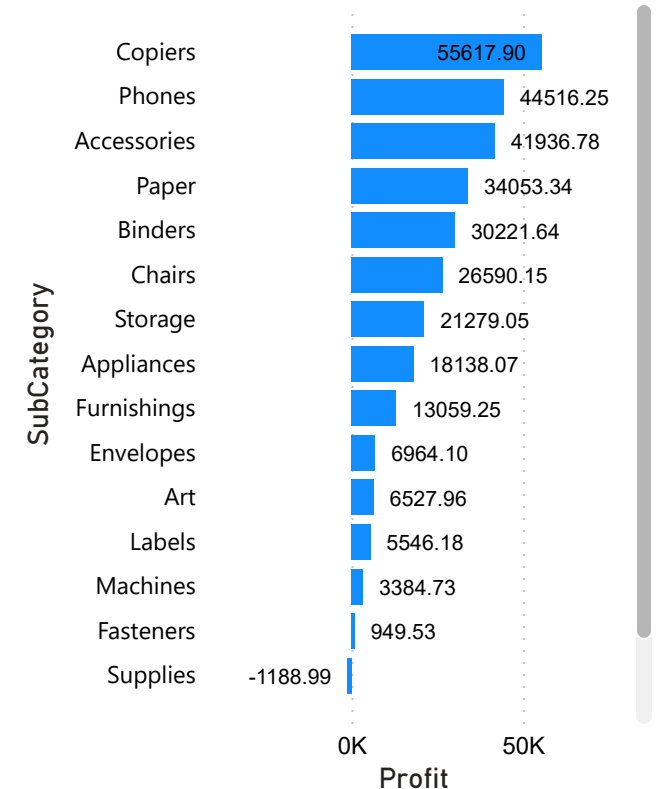
Profits by Category



Sum of Profit by Segment




Profit by Sub Category



Select Timeline by Year

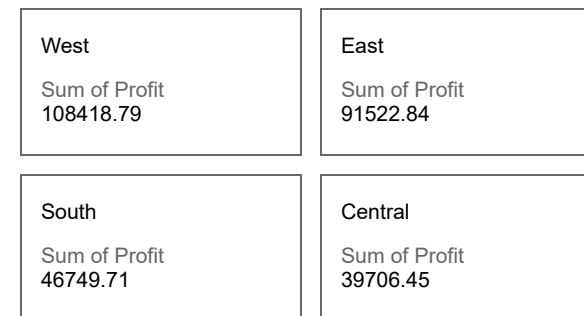
The Default Timeline is the total from 2014 - 2017



Total Profits According to Timeline

286,397.79

Profits by Region (2014-2017)



The Top Most Profitable Products

Product Name	Sum of Profit
Canon imageCLASS 2200 Advanced Copier	25,199.94
Fellowes PB500 Electric Punch Plastic Comb Binding Machine with Manual Bind	7,753.06
Hewlett Packard LaserJet 3310 Copier	6,983.89
Canon PC1060 Personal Laser Copier	4,570.94
HP Designjet T520 Inkjet Large Format Printer - 24" Color	4,094.98

The Top Less Profitable Products

Product Name	Sum of Profit
Bush Advantage Collection Racetrack Conference Table	-1,934.40
Chromcraft Bull-Nose Wood Oval Conference Tables & Bases	-2,876.11
Cubify CubeX 3D Printer Triple Head Print	-3,839.99
Lexmark MX611dhe Monochrome Laser Printer	-4,589.97
Cubify CubeX 3D Printer Double Head Print	-8,879.97