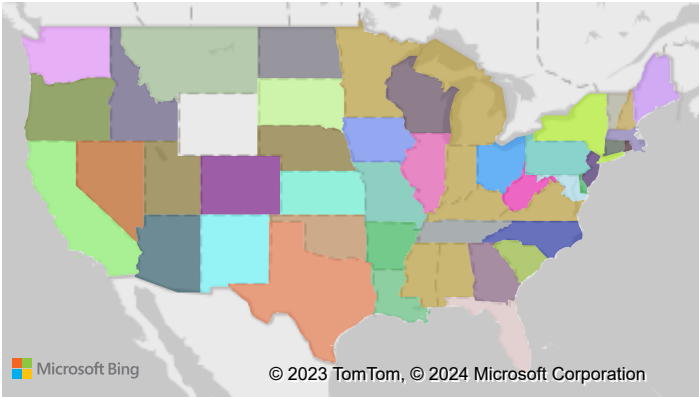


# Super Store Data

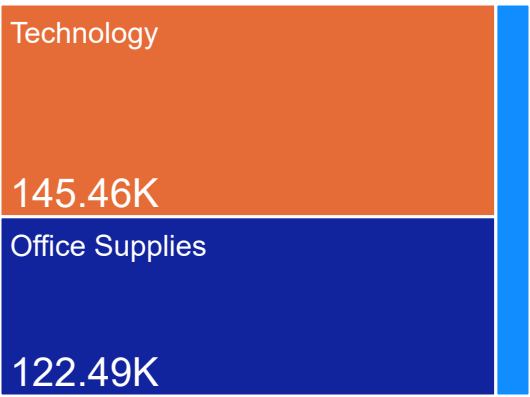
Total Profits (2014-2017)  
286,397.79

Total Sales (2014-2017)  
2,297,201.07

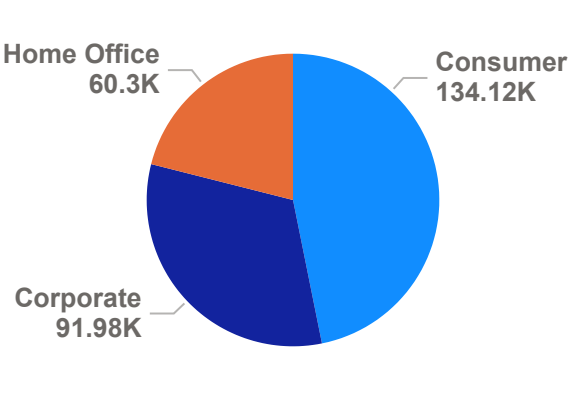
Total Profits per State (2014-2017)



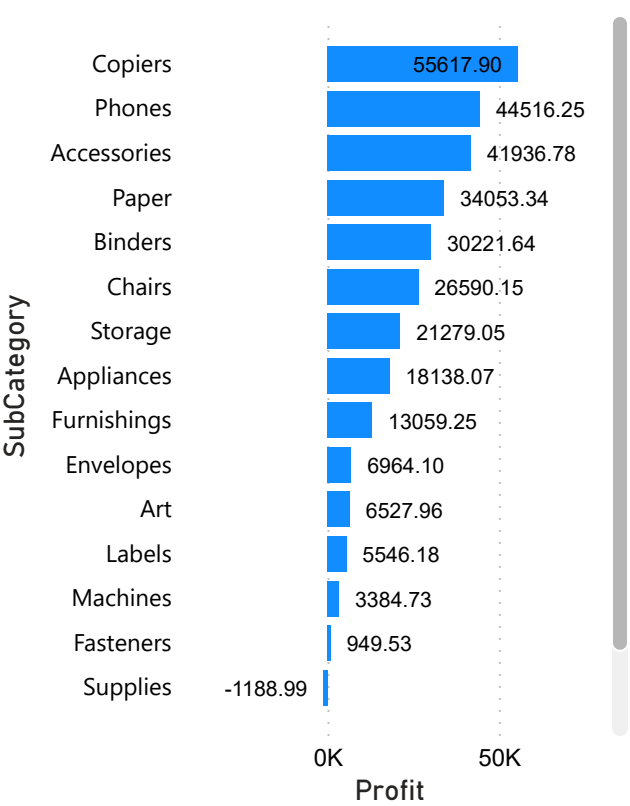
Profits by Category



Sum of Profit by Segment



Profit by Sub Category



Select Timeline by Year

The Default Timeline is the total from 2014 - 2017

2014	2015	2016	2017
------	------	------	------

Total Profits According to Timeline

286,397.79

Profits by Region (2014-2017)

West Sum of Profit 108418.79	East Sum of Profit 91522.84
South Sum of Profit 46749.71	Central Sum of Profit 39706.45

The Top Most Profitable Products

Product Name	Sum of Profit
Canon imageCLASS 2200 Advanced Copier	25,199.94
Fellowes PB500 Electric Punch Plastic Comb Binding Machine with Manual Bind	7,753.06
Hewlett Packard LaserJet 3310 Copier	6,983.89
Canon PC1060 Personal Laser Copier	4,570.94
HP Designjet T520 Inkjet Large Format Printer - 24" Color	4,094.98

The Top Less Profitable Products

Product Name	Sum of Profit
Bush Advantage Collection Racetrack Conference Table	-1,934.40
Chromcraft Bull-Nose Wood Oval Conference Tables & Bases	-2,876.11
Cubify CubeX 3D Printer Triple Head Print	-3,839.99
Lexmark MX611dhe Monochrome Laser Printer	-4,589.97
Cubify CubeX 3D Printer Double Head Print	-8,879.97