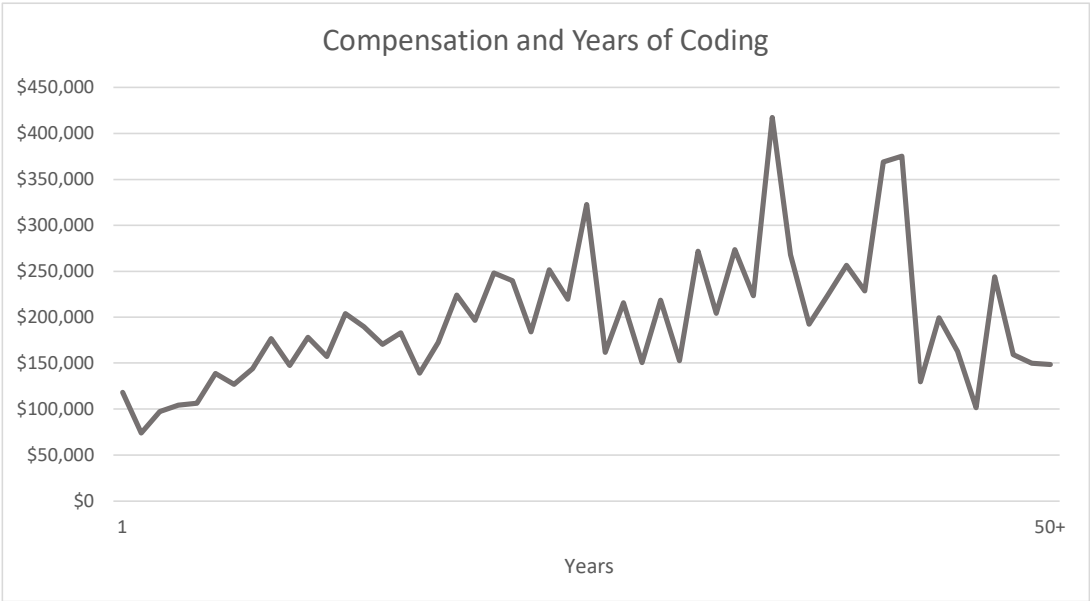
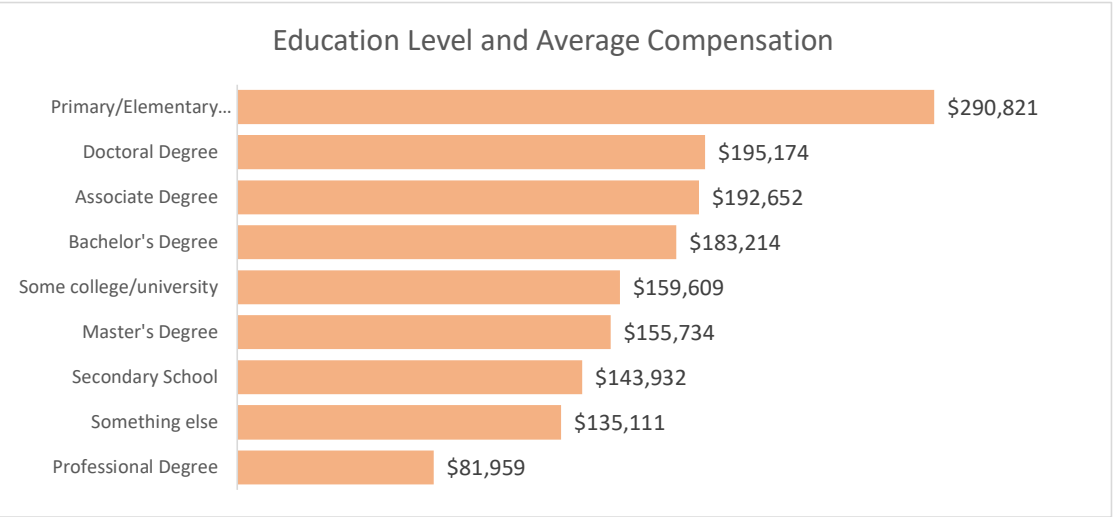


MainBranch	(All)
------------	-------

Education	Average of ConvertedCompYearly
Professional Degree	\$81,959
Something else	\$135,111
Secondary School	\$143,932
Master's Degree	\$155,734
Some college/university	\$159,609
Bachelor's Degree	\$183,214
Associate Degree	\$192,652
Doctoral Degree	\$195,174
Primary/Elementary School	\$290,821
Grand Total	\$170,729

Row Labels	Average of ConvertedCompYearly
United States of America	\$384,938
Thailand	\$407,167
Barbados	\$451,891
Haiti	\$1,560,600
Monaco	\$5,000,000
Grand Total	\$385,829

Row Labels	Average of ConvertedCompYearly
1	\$118,232
2	\$73,886
3	\$97,197
4	\$104,328
5	\$106,276
6	\$138,940
7	\$126,845
8	\$144,012
9	\$176,889
10	\$147,534
11	\$178,377
12	\$157,208
13	\$203,658
14	\$189,447
15	\$170,393
16	\$183,034



17	\$139,205
18	\$172,491
19	\$224,180
20	\$196,492
21	\$248,067
22	\$239,909
23	\$183,736
24	\$251,729
25	\$219,437
26	\$322,736
27	\$161,674
28	\$215,914
29	\$150,809
30	\$218,403
31	\$152,367
32	\$271,694
33	\$204,366
34	\$273,595
35	\$223,300
36	\$417,213
37	\$267,763
38	\$192,551
39	\$223,479
40	\$256,361
41	\$228,682
42	\$368,931
43	\$374,892
44	\$129,818
45	\$199,339
46	\$162,881
47	\$101,470
48	\$243,926
49	\$159,437
50	\$149,888
50+	\$148,380
Grand Total	\$169,039

MainBranch

I am a developer by pro...

I am learning to code

I am not primarily a dev...

I code primarily as a ho...

I used to be a develop...

None of these

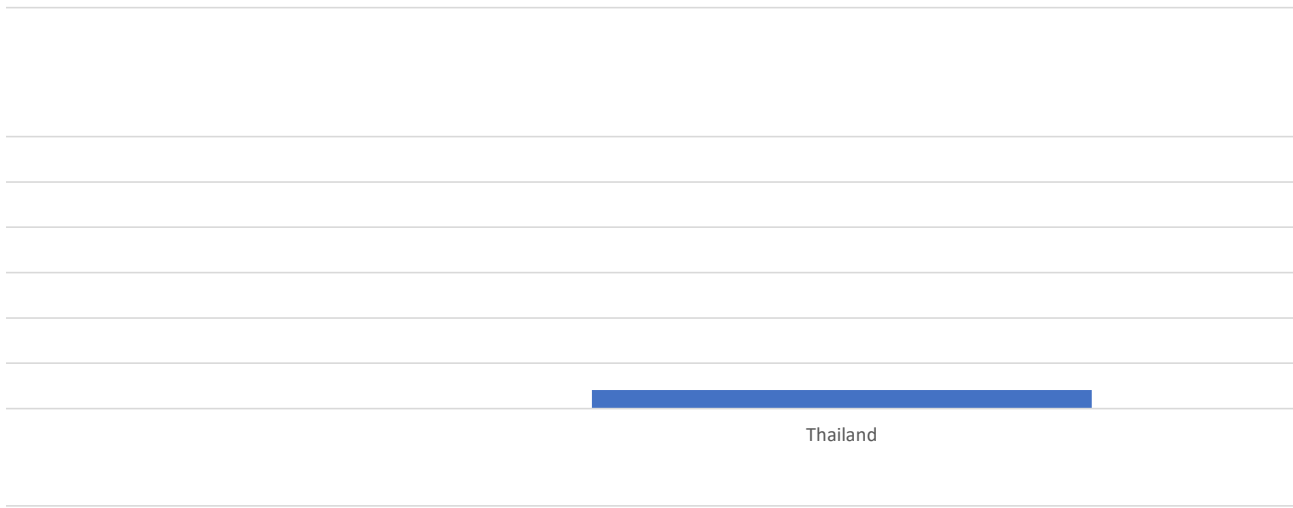
Average of ConvertedCompYearly

\$6,000,000
\$5,000,000
\$4,000,000
\$3,000,000
\$2,000,000
\$1,000,000
\$0



United States of America

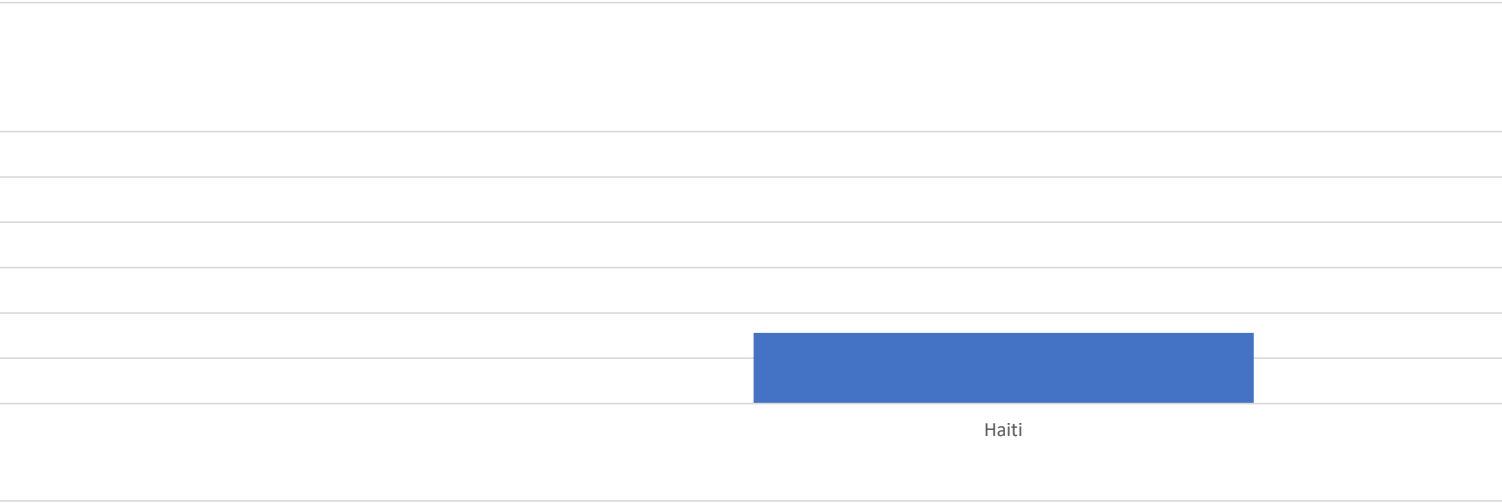
Country



Total??



Barbados





Monaco

