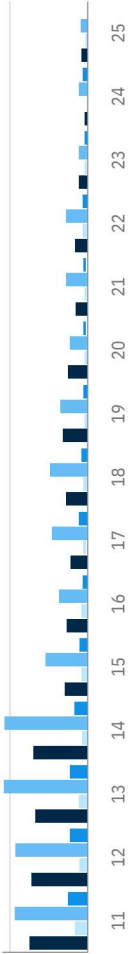


Tab 1

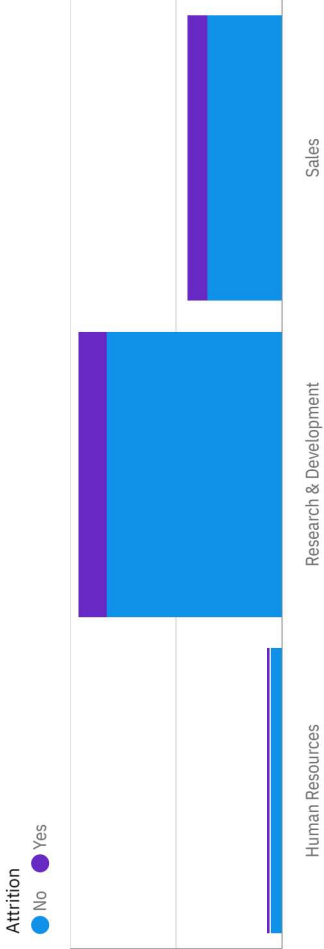
Distribution of Employees for Attrition



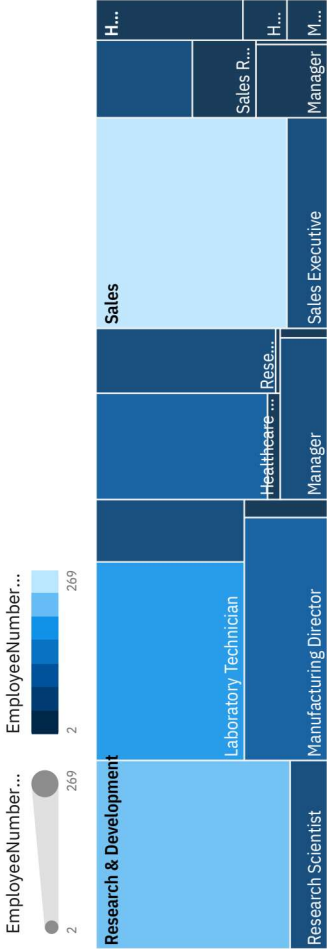
Distribution of Percent Hike



EmployeeNumber by Department colored by Attrition



Employees Department wise Job Role wise Attrition



Top 10 employees in Attrition Risk

EmployeeNumber	Attrition_Risk ▾	AtRiskFlag
1273	0.99	1
1108	0.97	1
1494	0.95	1
478	0.95	1
1053	0.95	1
622	0.95	1
614	0.94	1
959	0.93	1
19	0.93	1
1624	0.92	1
Summary	N/A	N/A