



CAR SALES DASHBOARD



1/2/2020 to 12/31/2021

SALES INSIGHT

Filter Panel

Date
1/2/2020 to 12/31/2021

Transmission

All

Body Style

All

Gender

All

Engine

All



YTD Total Sales
\$8.46M | YoY Growth 113.53%



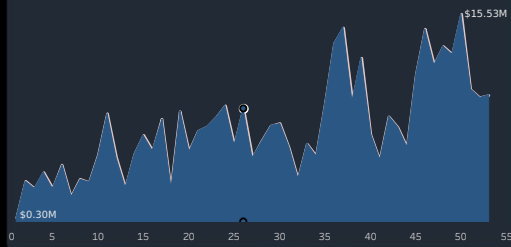
YTD Avg Price
\$ 28.20K | YoY Growth-0.35%



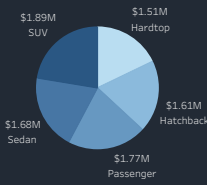
YTD Cars Sold
#0.30K | YoY Growth 114.29%



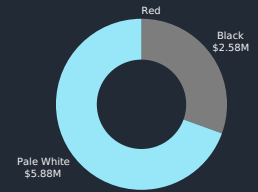
YTD Sales Weekly Trend



YTD Total Sales by Body Style

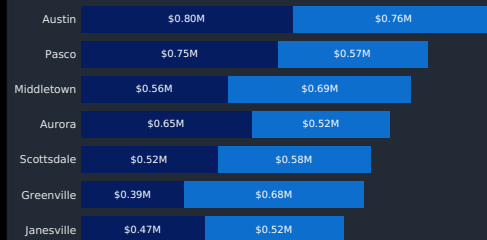


YTD Total Sales by colour



YTD Cars Sold by Dealer Region

Manual Auto



Company Wise Sales Price

Company	YTD Cars Sold	YTD Avg Price	YTD Total Sales	% of Total YTD Total S...
Acura	#0.01K	\$ 23.64K	\$0.17M	1.96%
Audi	#0.01K	\$ 28.06K	\$0.25M	2.98%
BMW	#0.01K	\$ 24.95K	\$0.22M	2.65%
Buick	#0.01K	\$ 24.29K	\$0.17M	2.01%
Cadillac	#0.01K	\$ 41.29K	\$0.29M	3.42%
Chevrolet	#0.02K	\$ 20.35K	\$0.41M	4.81%
Chrysler	#0.01K	\$ 26.63K	\$0.35M	4.09%
Dodge	#0.02K	\$ 28.31K	\$0.54M	6.36%
Ford	#0.02K	\$ 24.63K	\$0.54M	6.41%
Honda	#0.01K	\$ 23.82K	\$0.29M	3.38%
Hyundai	#0.00K	\$ 24.00K	\$0.05M	0.57%
Infiniti	#0.00K	\$ 22.00K	\$0.02M	0.26%
Jaguar	#0.00K	\$ 22.75K	\$0.02M	0.26%