

**PERIYAR  
MANIAMMAI**  
INSTITUTE OF SCIENCE & TECHNOLOGY

## **DEEP LEARNING**

**NAME: AADHILAFEMINE AJ**

**REG.NO: 121011012715**

**COURSE NAME: DEEP LEARNING**

**COURSE CODE: XCSHD04**

**ASSIGNMENT NO:1**

## **Introduction to Neural Networks**

Neural networks are computational models inspired by the structure and function of the human brain. They are composed of interconnected nodes, known as neurons, organized into layers. These layers play a crucial role in shaping the behavior and capabilities of neural networks. Understanding the different types of layers is essential for effectively designing and training neural network architectures.

Neural networks have gained immense popularity due to their ability to learn complex patterns and relationships from data, enabling breakthroughs in various fields such as image recognition, natural language processing, and autonomous driving.

### **Basic Layers**

Neural networks are organized into layers, each serving a distinct purpose in the overall computation of the network. Understanding these basic layers is fundamental to grasping the essence of neural network architecture.

#### **Input Layer:**

The input layer is the initial layer of a neural network, responsible for receiving the raw input data.

It serves as the entry point through which external data is fed into the network for processing. The size and structure of the input layer are determined by the dimensionality and nature of the input data.

#### **Hidden Layers:**

Hidden layers are intermediate layers between the input and output layers where the majority of computation takes place.

They perform complex transformations on the input data, extracting relevant features and patterns.

Hidden layers are characterized by their types, such as fully connected, convolutional, or recurrent, each suited for different tasks and data types.

#### **Output Layer:**

The output layer is the final layer of the neural network, responsible for producing the model's predictions or outputs.

Its structure and activation function depend on the nature of the task, such as regression, binary classification, or multi-class classification.

The output layer synthesizes the information processed by the preceding layers into a useful form, suitable for the intended application.

## **Neural Network Layers :**

### **1. Dense Layer (Fully Connected Layer):**

Each neuron in this layer is connected to every neuron in the adjacent layers.

### **2. Convolutional Layer:**

Applies convolution operation to the input, typically used in image processing tasks.

### **3. Pooling Layer:**

Reduces the spatial dimensions of the input, often used to downsample feature maps.

### **4. Recurrent Layer (RNN, LSTM, GRU):**

Processes sequential data by maintaining an internal state or memory.

### **5. Normalization Layer (BatchNorm, LayerNorm, InstanceNorm):**

Normalizes the activations of neurons to stabilize and accelerate training.

### **6. Dropout Layer:**

Randomly drops a fraction of neurons during training to prevent overfitting.

### **7. Attention Layer:**

Focuses on relevant parts of the input data by assigning different weights to different parts.

### **8. Embedding Layer:**

Converts categorical variables or discrete tokens into dense numerical vectors.

### **9. Activation Layer:**

Applies a non-linear transformation to the input data.

### **10. Flatten Layer:**

Converts multi-dimensional data into a one-dimensional vector.

### **11. Residual Block (ResNet):**

Enables the training of very deep networks by mitigating the vanishing gradient problem

### **12. Skip Connection (or Shortcut Connection):**

Directly connects the input of a layer to the output of a later layer.

### **13. Concatenation Layer:**

Concatenates the outputs of multiple layers along a specified axis.

### **14. Softmax Layer:**

Converts the raw output of the network into probabilities for multi-class classification tasks.

### **15. Gaussian Noise Layer:**

Adds Gaussian noise to the input data as a form of regularization.

### **16. DropConnect Layer:**

Similar to dropout but randomly drops connections between neurons instead of entire neurons.

### **17. Squeeze-and-Excitation Layer:**

Modulates the feature maps by adaptively recalibrating channel-wise feature responses.

### **18. Global Average Pooling Layer:**

Computes the average of each feature map across its entire spatial dimensions.

### **19. Self-Organizing Map (SOM) Layer:**

Organizes the input data into a low-dimensional grid to visualize and cluster the data.

### **20. Graph Neural Network (GNN) Layer:**

Operates on graph-structured data by propagating information between nodes.

### **21. Capsule Layer:**

Represents hierarchical structures by encoding the spatial relationships between features.

## **22. Temporal Convolutional Layer:**

Applies convolution operation along the temporal dimension of the input sequence.

## **23. Pointwise Convolutional Layer:**

Applies convolution operation with a kernel size of 1x1 to preserve spatial dimensions.

## **24. Normalization-Free Layer:**

Performs normalization-free training by adapting the network's activations during training.

## **25. Depthwise Separable Convolutional Layer:**

Decomposes the standard convolution operation into depthwise convolution and pointwise convolution, reducing computation.

## **26. Group Convolutional Layer:**

Divides the input channels into groups and performs convolution separately within each group.

## **27. Spatial Transformer Layer:**

Learns to spatially transform feature maps to improve the geometric invariance of the network.

## **28. Instance Segmentation Layer:**

Performs pixel-level classification and localization, often used in tasks such as object detection and image segmentation.

## **29. Region Proposal Network (RPN):**

Generates region proposals for objects in an image, typically used in two-stage object detection frameworks like Faster R-CNN.

## **30. Non-local Neural Network Layer:**

Captures long-range dependencies by computing interactions between all pairs of positions in the input feature maps.

### **31. Depth-to-Space and Space-to-Depth Layer:**

Converts between depth-wise and spatial-wise dimensions, commonly used in architectures like MobileNet.

### **32. Graph Attention Layer:**

Applies attention mechanisms to graph-structured data, allowing nodes to attend to relevant neighbors during message passing.

### **33. Adaptive Pooling Layer:**

Dynamically adapts the output spatial dimensions based on the input size, commonly used in architectures like AdaptiveAvgPool2d.

### **34. Label Smoothing Layer:**

Smooths the ground truth labels to prevent the model from becoming overconfident in its predictions.

### **35. Knowledge Distillation Layer:**

Transfers knowledge from a large teacher network to a smaller student network, improving the student network's performance and generalization.

### **36. Spatial Dropout Layer:**

Randomly drops entire feature maps instead of individual neurons, particularly effective in convolutional neural networks.

### **37. Relative Positional Encoding Layer:**

Encodes relative positional information between tokens in sequences, commonly used in transformer-based architectures.

### **38. Channel-wise Attention Layer:**

Applies attention mechanisms independently across different channels of the input feature maps.

### **39. Cross-Modal Layer:**

Integrates information from multiple modalities, such as text and images, to perform tasks like multimodal sentiment analysis or image captioning

#### **40. Frobenius Layer:**

Computes the Frobenius norm of the input tensor, commonly used as a regularization technique to encourage sparsity.

#### **41. Hyperbolic Tangent Layer:**

Applies the hyperbolic tangent activation function element-wise to the input tensor.

#### **42. Orthogonal Layer:**

Initializes weight matrices to be orthogonal, which helps stabilize training and improve generalization.

#### **43. Alpha Dropout Layer:**

A variant of dropout that uses a different dropout mask for each example in the batch, improving regularization.

#### **44. Kronecker Product Layer:**

Applies the Kronecker product between two tensors, commonly used in tensor factorization and low-rank approximation.

#### **45. Leaky ReLU Layer:**

A variant of the rectified linear unit (ReLU) activation function that allows a small, non-zero gradient when the input is negative.

#### **46. Kernel Layer:**

Applies a kernel function to the input data, commonly used in non-linear SVMs and kernelized neural networks.

#### **47. Triplet Loss Layer:**

Computes the triplet loss between anchor, positive, and negative examples, commonly used in metric learning tasks such as face recognition.

#### **48. Mixture Density Layer:**

Models the probability distribution of the output as a mixture of multiple Gaussian distributions, often used in generative models.

#### **49. Label Embedding Layer:**

Embeds the class labels into a continuous vector space, enabling the network to learn meaningful representations of the class hierarchy.

#### **50. Parametric Rectified Linear Unit (PReLU) Layer:**

A variant of the rectified linear unit (ReLU) activation function with learnable parameters to allow negative values during training.

#### **51. Group Normalization Layer:**

A normalization technique that divides the channels into groups and computes normalization statistics independently for each group.

#### **52. Weight Normalization Layer:**

Normalizes the weights of the network during training, helping to stabilize training and improve generalization.

#### **53. Instance-Based Layer:**

Processes each instance (e.g., sample or sequence) independently, commonly used in instance-based learning algorithms like k-nearest neighbors.

#### **54. Path Layer:**

Represents a specific pathway or flow of information within the network, commonly used in directed acyclic graph (DAG) architectures.

#### **55. Preprocessing Layer:**

Applies preprocessing operations to the input data before passing it to subsequent layers, such as normalization, scaling, or augmentation.

#### **56. Post-processing Layer:**

Applies post-processing operations to the output predictions of the network, such as thresholding, filtering, or smoothing.

#### **57. Multi-Head Attention Layer:**

Extends the self-attention mechanism to multiple heads, allowing the network to attend to different parts of the input simultaneously.

#### **58. Capsule Routing Layer:**



Routes information between capsules (vector outputs) based on dynamic routing scores, enabling hierarchical representation learning.

**59. Kernel Ridge Regression Layer:**

Fits a kernel ridge regression model to the output of the network, enabling non-linear regression tasks with regularization.

**60. Channel Attention Layer:**

Computes attention weights across channels to emphasize informative features and suppress irrelevant ones.

**61. Spatial Attention Layer:**

Computes attention weights across spatial dimensions to focus on relevant regions of the input.

**62. Depth-wise Convolutional Layer:**

Applies a separate convolutional operation for each input channel, reducing computational cost.

**63. Point-wise Convolutional Layer:**

Applies convolution operation with kernel size 1x1 to combine information across channels.

**64. Nearest Neighbor Upsampling Layer:**

Increases the spatial dimensions of the input using nearest neighbor interpolation.

**65. Bilinear Upsampling Layer:**

Increases the spatial dimensions of the input using bilinear interpolation, preserving smoother transitions.

**66. Global Context Layer:**

Captures global context information from the entire input, typically used in semantic segmentation tasks.

**67. Region of Interest (RoI) Pooling Layer:**

Extracts features from regions of interest defined by bounding boxes, commonly used in object detection frameworks.

**68. Temporal Pooling Layer:**

Aggregates temporal features over time to obtain a fixed-length representation, often used in video analysis tasks.

**69. Randomized ReLU (RReLU) Layer:**

A variant of ReLU that introduces random noise during training to improve generalization.

**70. Squeeze-and-Excitation Block:**

A combination of squeeze (global pooling) and excitation (attention) operations to recalibrate feature maps adaptively.

**71. Spatial Dropout 3D Layer:**

Randomly drops entire feature maps in 3D space, commonly used in 3D convolutional neural networks.

**72. Spectral Normalization Layer:**

Normalizes weights based on their spectral norm to stabilize training and improve robustness.

**73. Swish Activation Layer:**

An activation function that smoothly interpolates between the linear and nonlinear regimes.

**74. Symmetrically Scaled Softmax Layer:**

Scales the output of the softmax function symmetrically to prevent overflow or underflow issues.

**75. Spatial Transformer Network (STN) Layer:**

Integrates learnable spatial transformation mechanisms into the network to enable geometric transformations of input data.

**76. Adaptive Normalization Layer:**

Dynamically adjusts normalization statistics based on the input data, improving generalization across different domains.

### **77. Attention-Gated Layer:**

Combines attention mechanisms with gating mechanisms to selectively focus on relevant information and filter out noise.

### **78. Graph Convolutional Network (GCN) Layer:**

Applies convolutional operations to graph-structured data by aggregating information from neighboring nodes.

### **79. Graph Pooling Layer:**

Reduces the size of graph representations by aggregating information from groups of nodes or subgraphs.

### **80. Hypernetwork Layer:**

Generates network weights dynamically based on input data or context, allowing for adaptive model architectures.

### **81. Narrow Layer:**

Reduces the number of channels or features in the input tensor, typically used for dimensionality reduction.

### **82. Wide Layer:**

Increases the number of channels or features in the input tensor, typically used for feature expansion.

### **83. Separable Layer:**

Decomposes a standard layer operation into separate spatial and channel-wise operations, reducing computation.

### **84. Swapped-ReLU Layer:**

A variant of ReLU that swaps positive and negative activations, encouraging sparsity and reducing memory footprint.

### **85. Piecewise Linear Unit (PLU) Layer:**

Applies a piecewise linear activation function to the input tensor, promoting non-linearity and expressiveness.

#### **86. Conditional Layer:**

Applies different transformations to the input data based on conditional inputs or context information.

#### **87. Multi-Modal Layer:**

Integrates information from multiple modalities or sources, such as text, images, and audio.

#### **88. Dynamic Routing Layer:**

Routes information between capsules dynamically based on iterative routing scores, enabling hierarchical feature learning.

#### **89. Point Cloud Layer:**

Processes point cloud data by aggregating information from individual points or vertices.

#### **90. Spatial Pyramid Pooling Layer:**

Divides the input feature maps into grids at multiple scales and pools features from each grid independently, enabling the network to handle inputs of varying sizes.

#### **91. Dynamic Time Warping (DTW) Layer:**

Computes the dynamic time warping distance between sequences, commonly used in time series analysis and speech recognition tasks.

#### **92. Zero-Padding Layer:**

Adds zero-padding to the input tensor to adjust the spatial dimensions, often used to ensure compatibility with convolutional operations.

#### **93. Zero-Phase Filtering Layer:**

Applies zero-phase filtering to the input data, ensuring that the phase response of the filter is symmetric, commonly used in signal processing tasks.

#### **94. Spike-Timing-Dependent Plasticity (STDP) Layer:**

Models synaptic plasticity by adjusting connection weights based on the relative timing of pre- and post-synaptic spikes, commonly used in spiking neural networks.

#### **95. Adaptive Activation Layer:**

Adapts the activation function dynamically based on the input data or context, enabling the network to learn more flexible and adaptive representation

**96. Swarm Optimization Layer:**

Applies swarm optimization algorithms such as particle swarm optimization (PSO) or ant colony optimization (ACO) to optimize network parameters, commonly used for training neural networks.

**97. Temporal Convolutional Network (TCN) Layer:**

Applies dilated convolutions along the temporal dimension to capture long-range dependencies in sequential data, commonly used in tasks such as time series forecasting and natural language processing.

**98. Phase Encoding Layer:**

Encodes phase information into the input data, commonly used in speech processing and audio signal analysis tasks.

**99. Cyclical Learning Rate Layer:**

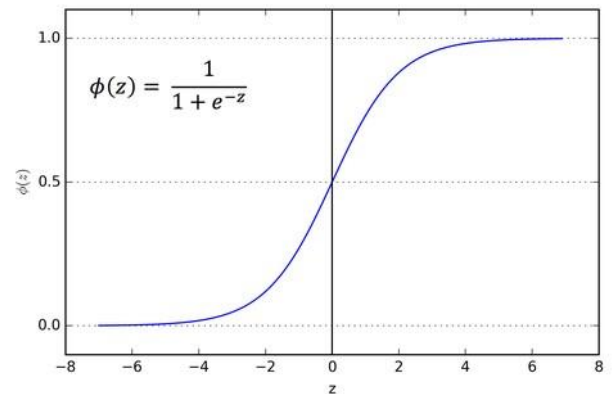
Adjusts the learning rate cyclically during training, cycling between minimum and maximum values to encourage exploration of different regions of the parameter space..

## **Activation Function**

Activation functions play a crucial role in artificial neural networks, especially in deep learning models. They introduce non-linearity to the network, allowing it to learn complex patterns and relationships in the data. Here are some commonly used activation functions:

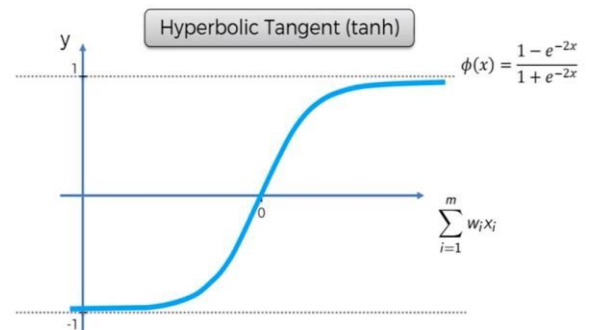
### Sigmoid Function (Logistic):

- Outputs values between 0 and 1, suitable for binary classification tasks.
- Not often used in hidden layers due to vanishing gradient problem



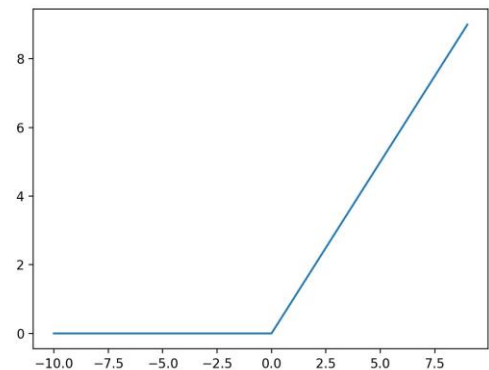
### Hyperbolic Tangent Function (Tanh):

- Outputs values between -1 and 1, helping with zero-centered data.
- Also suffers from the vanishing gradient problem.



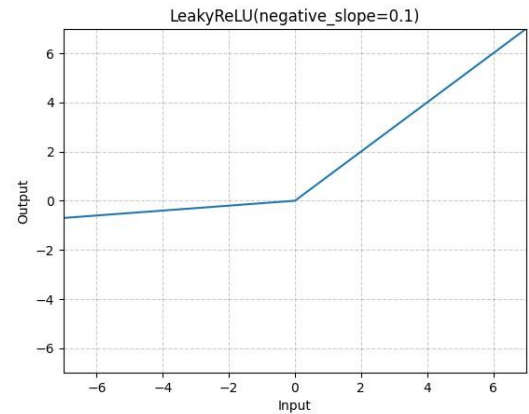
### Rectified Linear Unit (ReLU):

- Simple and effective, computationally efficient.
- Addresses vanishing gradient problem to some extent.
- Prone to "dying ReLU" problem where neurons output zero and stop learning.



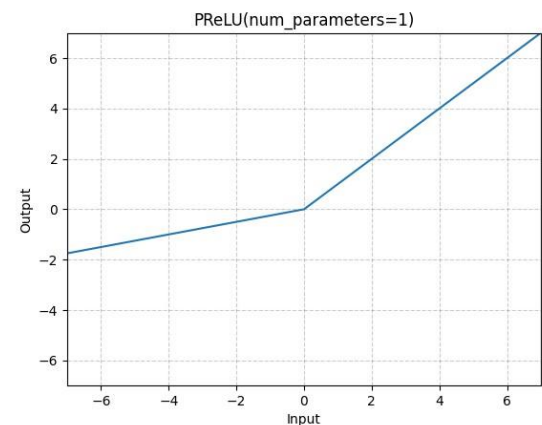
## Leaky ReLU

- Introduces a small slope for negative values (is a small constant).
- Helps prevent dying ReLU problem.



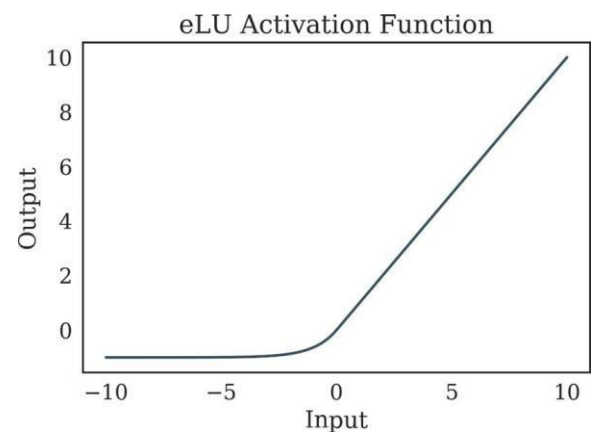
## Parametric ReLU (PReLU):

- Similar to Leaky ReLU but learns the slope during training.



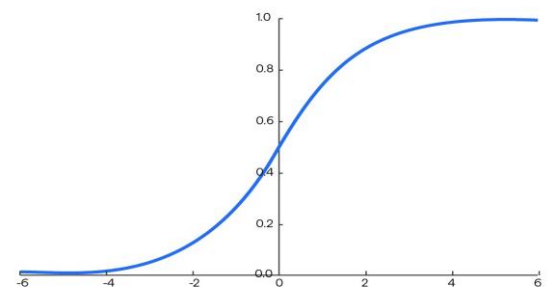
## Exponential Linear Unit (ELU):

- Smoothens the negative part of the ReLU.
- Helps alleviate vanishing gradient problem.



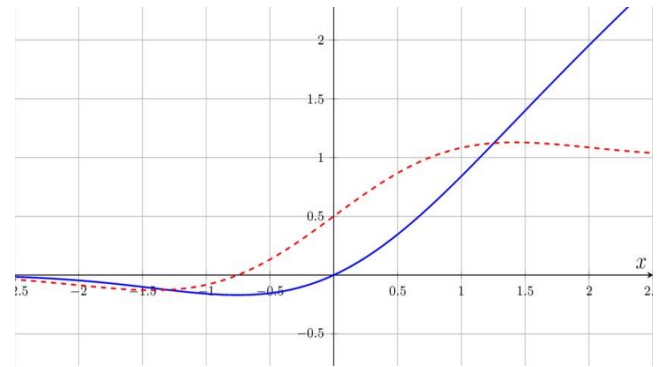
## Softmax Function:

- Converts a vector of real values to a probability distribution.



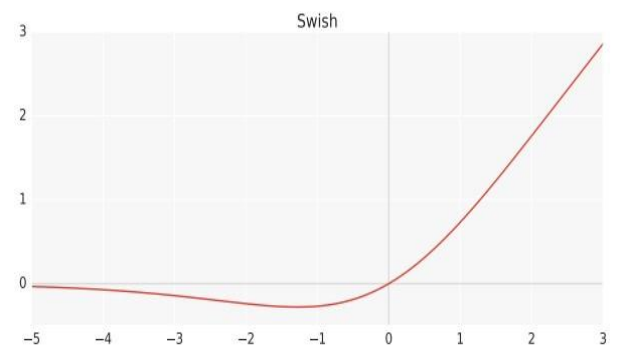
## Gaussian Error Linear Units (GELU):

- Introduced to address vanishing gradient problem with a smooth non-linearity.



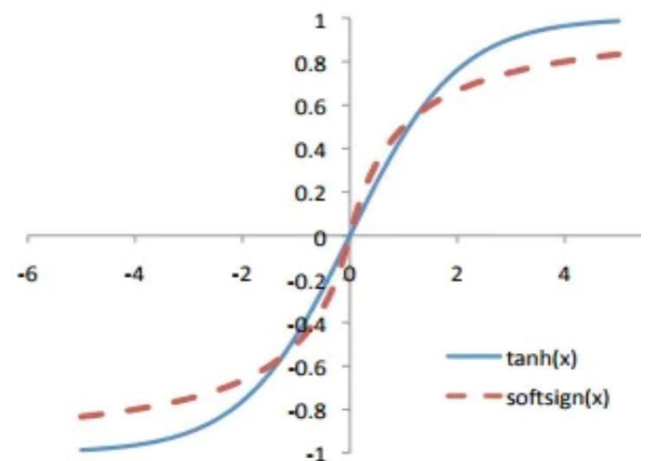
### Swish:

- Proposed as a self-gated activation function which tends to perform well in some cases.



### Softsign:

- Smooth alternative to ReLU with a range between -1 and 1.



## Optimizers



### **1. Stochastic Gradient Descent (SGD):**

Updates the parameters in the opposite direction of the gradient of the loss function with respect to the parameters.

Computationally efficient but may converge slowly and get stuck in local minima.

### **2. Adaptive Moment Estimation (Adam):**

Maintains per-parameter learning rates that are adapted based on the average of past gradients and the past squared gradients.

Combines the advantages of both AdaGrad and RMSProp.

Widely used due to its good performance across various tasks.

### **3. RMSProp (Root Mean Square Propagation):**

Adapts the learning rate for each parameter based on the average of recent magnitudes of the gradients for that parameter.

Helps to alleviate the diminishing learning rates problem encountered in AdaGrad.

### **4. Adagrad (Adaptive Gradient Algorithm):**

Adapts the learning rate for each parameter based on the historical gradients for that parameter.

Scales down the learning rate for frequently occurring features.

### **5. Adadelta:**

An extension of Adagrad that seeks to reduce its aggressive, monotonically decreasing learning rate.

Adapts the learning rate based on a moving window of the gradient updates.

### **6. Nesterov Accelerated Gradient (NAG):**

A variant of SGD with momentum that first calculates the gradient using an intermediate parameter update and then adjusts the momentum update.

Helps to prevent the momentum update from overshooting the minimum.

### **7. Momentum:**

Accumulates a moving average of the gradients and uses this information to update the parameters.

Helps accelerate SGD in the relevant direction and dampens oscillations.

#### **8. AdaMax:**

A variant of Adam based on the infinity norm.

Can be more stable than Adam for very large datasets and high-dimensional parameter spaces.

#### **9. Nadam:**

Nesterov Adam optimizer, combining Adam with Nesterov momentum.

#### **10. FTRL-Proximal (Follow-The-Regularized-Leader Proximal):**

An online optimization algorithm designed for large-scale linear models.

#### **11. AdaBound**

An optimizer that combines the benefits of AdaGrad, Adam, and other adaptive optimizers.

Converges faster than traditional optimizers while achieving better generalization.

#### **12. AMSGrad**

An improvement over Adam that addresses the problem of Adam's inability to effectively converge on certain non-convex surfaces.

Maintains a maximum of past squared gradients to prevent the learning rate from being too aggressive.