

Enrollment for Aadhar

2025

Total Enrollment
for Aadhar

5.44M

Enrollment of age
group 0-5

3.55M

Enrollment of age
group 5 - 17

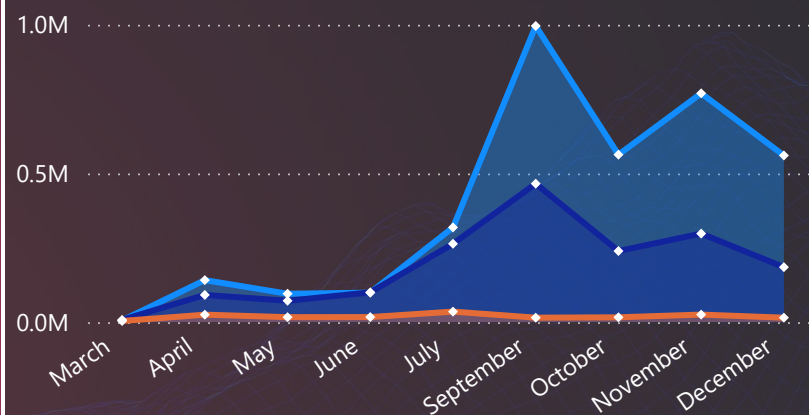
1.72M

Enrollment of age
group >= 18

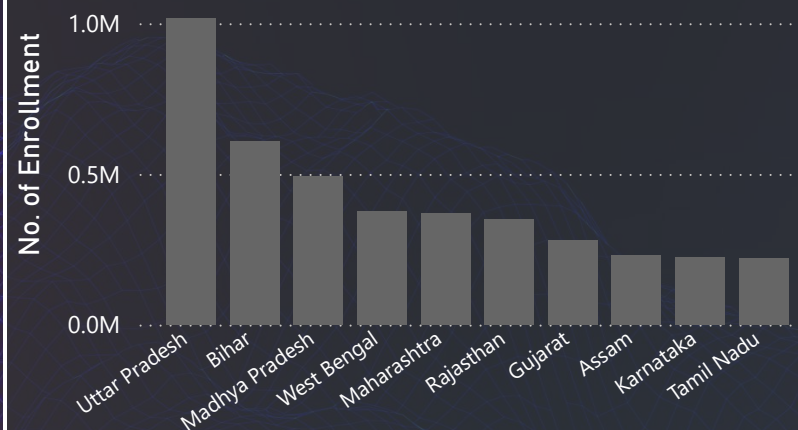
168.35K

Enrollment by Months

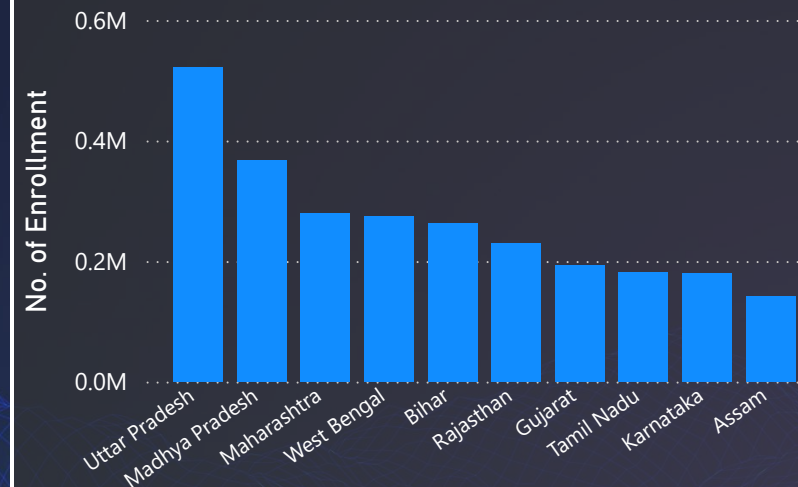
◆ Age 0-5 ◆ Age 5-17 ◆ Age >=18



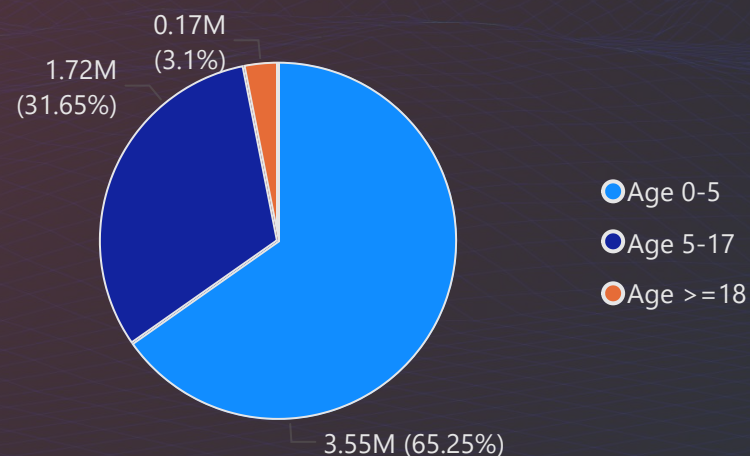
Top 10 state by Total Enrollment



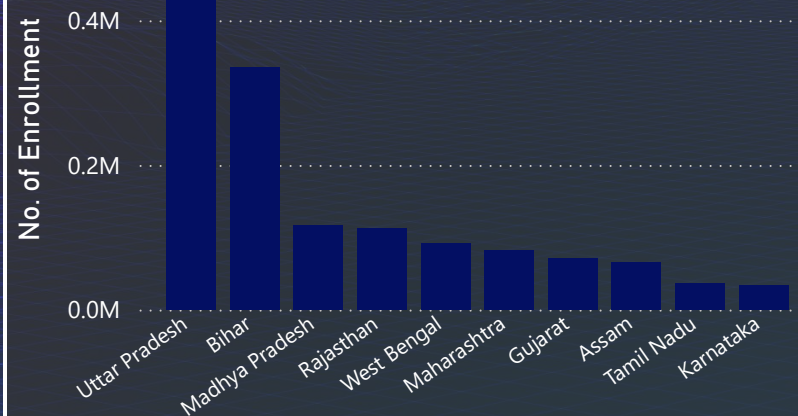
Top 10 state by Enrollment of Age 0-5



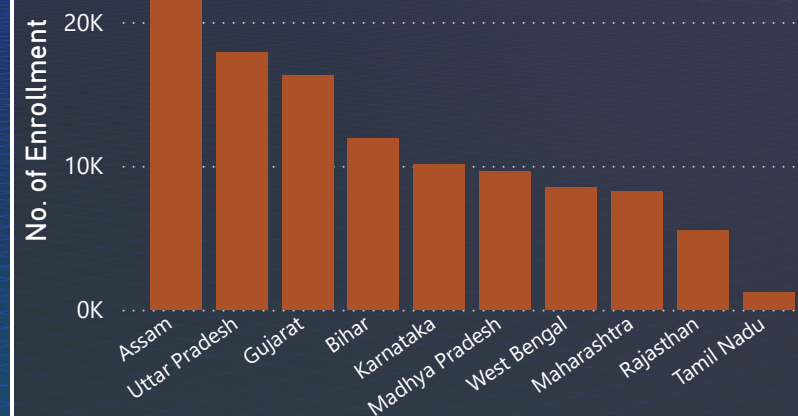
Enrollment % by Age Group



Top 10 state by Enrollment of Age 5-17



Top 10 state by Enrollment of Age >= 18

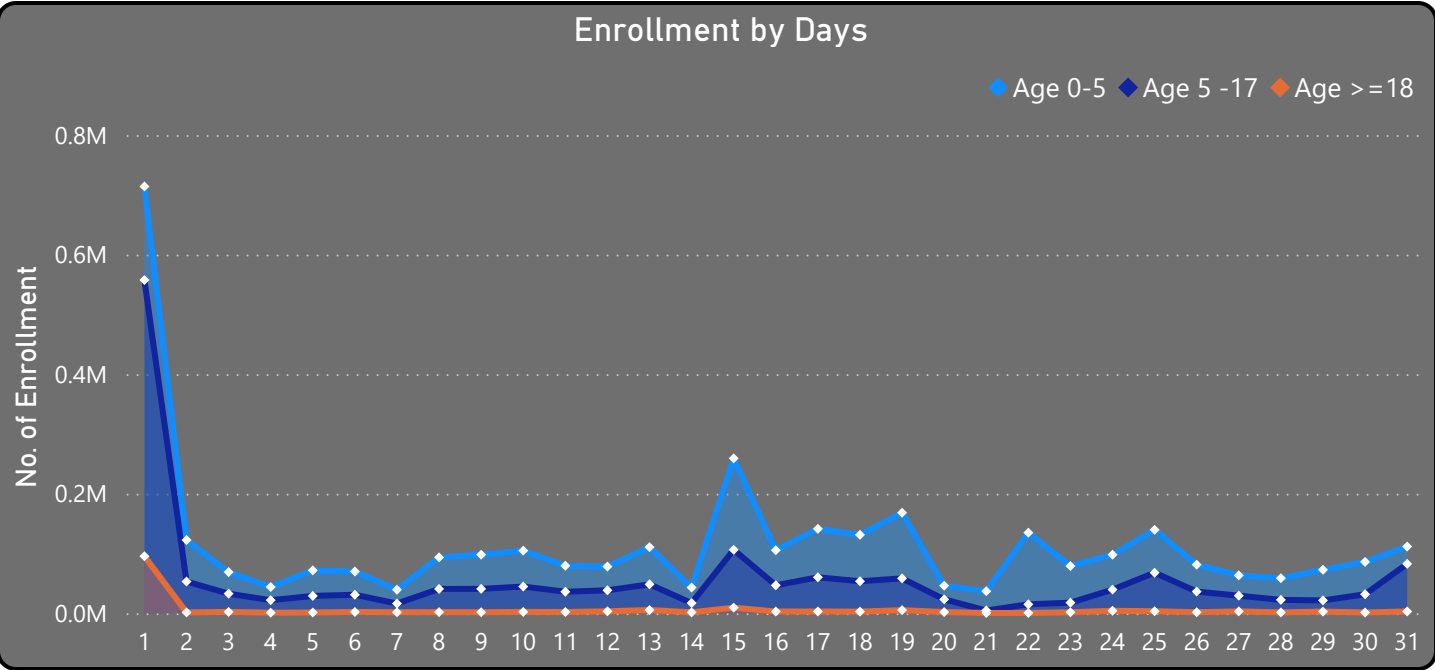
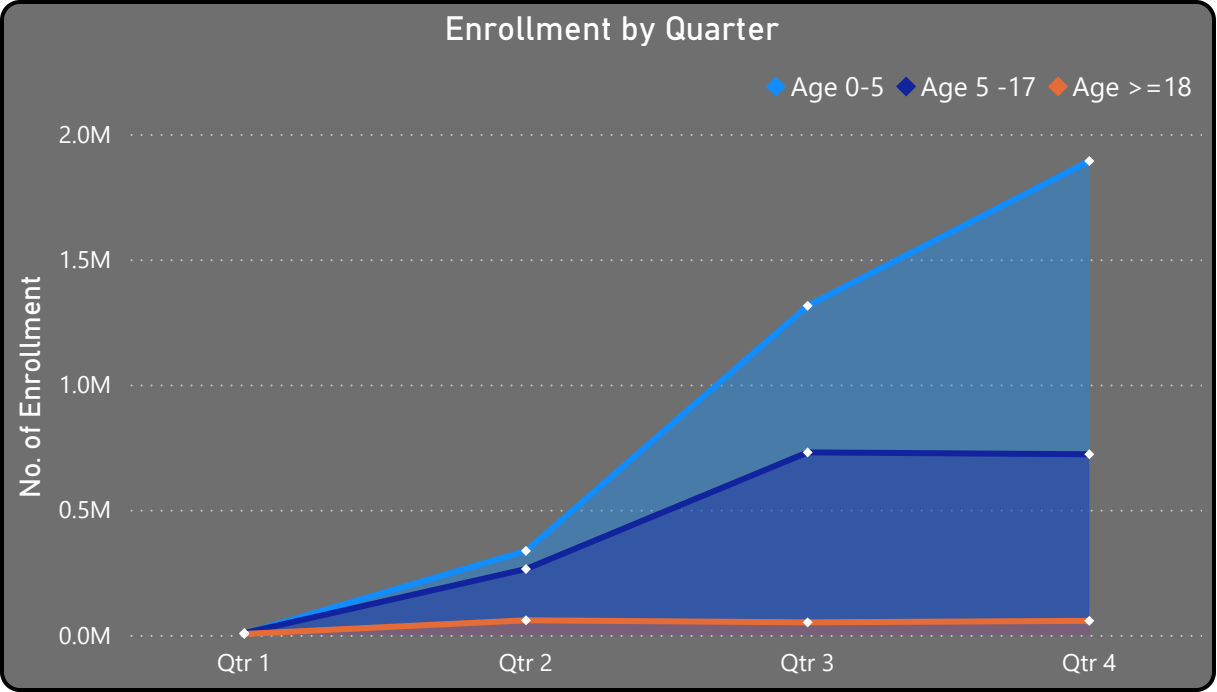
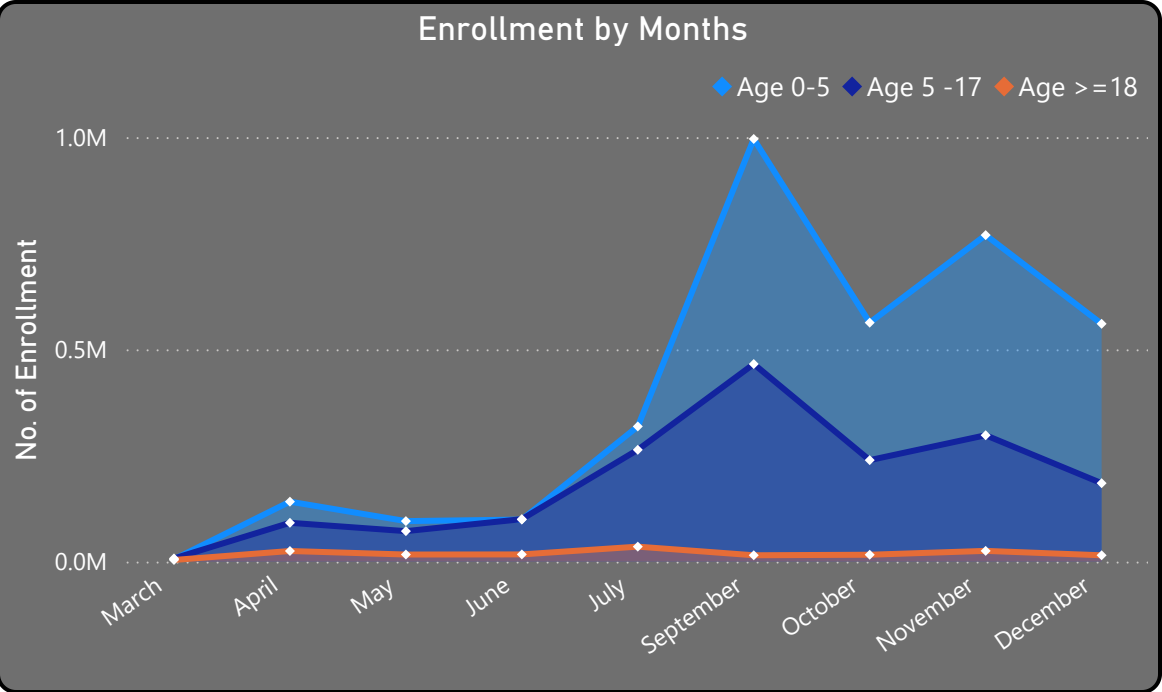


State	Age 0-5	Age 5-17	Age >= 18	Total Enrollment ▼
Uttar Pradesh	521045	479682	17902	1018629
Bihar	262875	334802	11908	609585
Madhya Pradesh	367990	116381	9599	493970
West Bengal	275411	91404	8510	375325
Maharashtra	278814	82116	8209	369139
Rajasthan	229780	113123	5555	348458
Gujarat	193031	71182	16336	280549
Assam	141235	66085	22877	230197
Karnataka	179262	33863	10110	223235
Tamil Nadu	182313	37227	1249	220789
Jharkhand	98551	57539	1449	157539
Telangana	105918	24505	1151	131574
Andhra Pradesh	112445	13746	1495	127686
Odisha	99431	22817	739	122987
Meghalaya	21179	53305	35287	109771
Chhattisgarh	82453	18769	1997	103219
Haryana	88042	9110	1100	98252
Punjab	61224	12350	3172	76746
Kerala	53737	18590	2675	75002
Uttarakhand	31880	5479	339	37698
Himachal Pradesh	16639	661	186	17486
Nagaland	4512	9953	1122	15587
Manipur	5140	8053	263	13456
Tripura	7376	3654	255	11285
Mizoram	4136	1295	495	5926
Arunachal Pradesh	1957	2236	151	4344
Goa	1916	254	163	2333
Sikkim	1054	1047	106	2207
Total	3429346	1689228	164400	5282974

Union Territories	Age 0-5	Age 5-17	Age >= 18	Total Enrollment ▼
Delhi	69183	22296	3050	94529
Jammu and Kashmir	40539	8022	535	49096
Pondicherry	2778	195	44	3017
Chandigarh	2476	211	36	2723
Dadra and Nagar Haveli and Daman and Diu	679	162	48	889
Dadra and Nagar Haveli	691	74	4	769
Ladakh	466	133	18	617
Andaman and Nicobar Islands	479	32	0	511
Lakshadweep	192	10	1	203
Daman and Diu	127	14	0	141
Total	117610	31149	3736	152495

District	Age 0-5	Age 5-17	Age> =18	Total Enrollment
Thane	29092	13629	967	43688
Sitamarhi	20679	18856	2697	42232
Bahraich	14674	22360	2304	39338
Murshidabad	31442	4383	86	35911
South 24 Parganas	25041	8197	304	33542
Pune	24088	6536	1139	31763
Jaipur	21436	8976	734	31146
Bengaluru	20441	6732	3807	30980
Sitapur	16237	13869	748	30854
Hyderabad	23552	6608	670	30830
West Champaran	11585	18070	783	30438
Agra	16314	12691	905	29910
East Champaran	10147	18371	805	29323
Muzaffarpur	14087	14103	665	28855
East Khasi Hills	4258	14606	9948	28812
North 24 Parganas	21517	5741	1348	28606
Bareilly	17187	10017	607	27811
Aurangabad	15375	11970	218	27563
Gaya	6722	20244	435	27401
Uttar Dinajpur	18397	8127	368	26892
Aligarh	13830	11776	586	26192
Madhubani	12598	12534	798	25930
Lucknow	13739	11321	454	25514
Surat	18412	6399	658	25469
Hardoi	12591	12290	312	25193
Kanpur Nagar	11427	12606	675	24708
Patna	6745	17151	748	24644
Kheri	11282	12841	455	24578
Shahjahanpur	12811	11033	447	24291
Saran	7592	16407	219	24218
Total	483298	368444	34890	886632

Pincode	Age 0-5	Age 5-17	Age> =18	Total Enrollment
244001	10516	4445	163	15124
202001	6299	5275	268	11842
793119	1680	6157	3883	11720
110059	7297	2425	740	10462
247001	7142	2979	68	10189
244901	5853	3554	165	9572
250002	5722	3573	83	9378
431001	5939	2956	209	9104
282001	4780	3650	256	8686
242001	4865	3543	103	8511
733207	4533	3821	121	8475
451666	4728	3460	271	8459
201301	3863	4199	371	8433
110094	5589	2705	48	8342
121004	6507	1580	141	8228
845438	3106	4959	148	8213
209801	3940	4033	150	8123
421302	5138	2538	120	7796
271855	2917	3992	441	7350
283203	4607	2523	68	7198
843302	3613	3415	144	7172
843324	3242	2970	803	7015
208001	3180	3520	225	6925
476001	4649	2102	164	6915
733202	3978	2787	73	6838
457661	2890	3678	180	6748
793150	1639	3022	2000	6661
201102	2996	3521	104	6621
342001	4677	1570	269	6516
241001	3348	2913	50	6311
Total	139233	101865	11829	252927



Quarter	Age 0-5	Age 5-17	Age>=18	Total Enrollment
Qtr 1	5367	7407	3808	16582
March	5367	7407	3808	16582
Qtr 2	335439	262972	58377	656788
April	141154	91371	24913	257438
May	95342	71690	16584	183616
June	98943	99911	16880	215734
Qtr 3	1313964	728734	50049	2092747
July	318352	263333	35183	616868
September	995612	465401	14866	1475879
Qtr 4	1892195	721271	56119	2669585
October	562856	238958	16106	817920
November	769156	297658	25193	1092007
December	560183	184655	14820	759658
Total	3546965	1720384	168353	5435702