

# BANK LOAN REPORT | SUMMARY

Total Loan Applications

38.6K

MTD

4.3K

MoM

6.9%

Total Funded Amount

£435.8M

MTD

£54.0M

MoM

13.0%

Total Amount Received

£473.1M

MTD

£58.1M

MoM

15.8%

Average Interest Rate

12.0%

MTD

12.4%

MoM

3.5%

Average DTI

13.3%

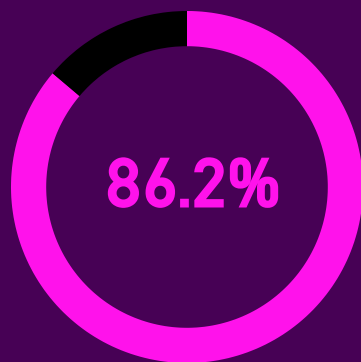
MTD

13.7%

MoM

2.7%

GOOD LOAN ISSUED



Good Loan Applications

33.2K

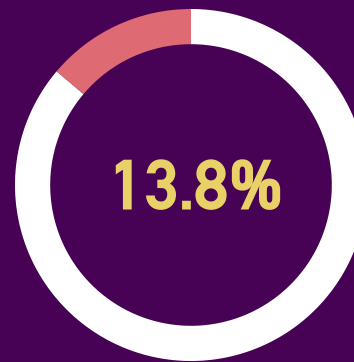
Good Loan Funded Amount

£370.2M

Good Loan Received Amount

£435.8M

BAD LOAN ISSUED



Bad Loan Applications

5.3K

Bad Loan Funded Amount

£65.5M

Bad Loan Received Amount

£37.3M

## LOAN STATUS

loan Status	Total Loan Applications	Total Amount Funded	Total Amount Received	MTD Total Amount Funded	MTD Total Amount Received	Avg Interest Rate	Avg DTI
Fully Paid	32145	£351,358,350	£411,586,256	£41,302,025	£47,815,851	11.64%	13.17%
Current	1098	£18,866,500	£24,199,914	£3,946,625	£4,934,318	15.10%	14.72%
Charged Off	5333	£65,532,225	£37,284,763	£8,732,775	£5,324,211	13.88%	14.00%
Grand Total	38576	£435,757,075	£473,070,933	£53,981,425	£58,074,380	12.05%	13.33%

State

All

Grade

All

Purpose

All

# BANK LOAN REPORT | Overview

## Total Loan Applications

38.6K

MTD

4.3K

MoM

6.9%

## Total Funded Amount

£435.8M

MTD

£54.0M

MoM

13.0%

## Total Amount Received

£473.1M

MTD

£58.1M

MoM

15.8%

## Average Interest Rate

12.0%

MTD

12.4%

MoM

3.5%

## Average DTI

13.3%

MTD

13.7%

MoM

2.7%

### Select Measure

Total Loan Applications

### State

All

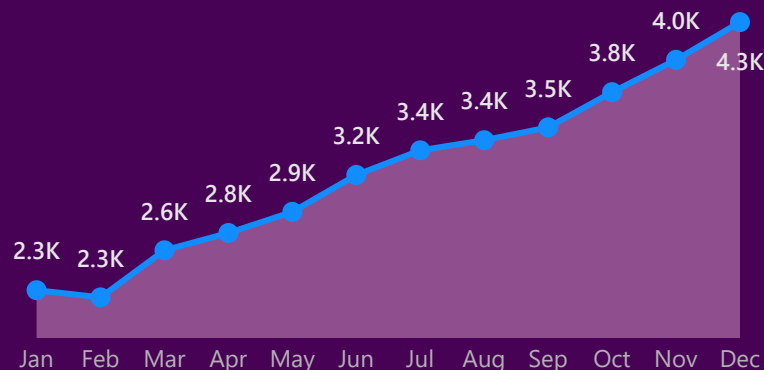
### Grade

All

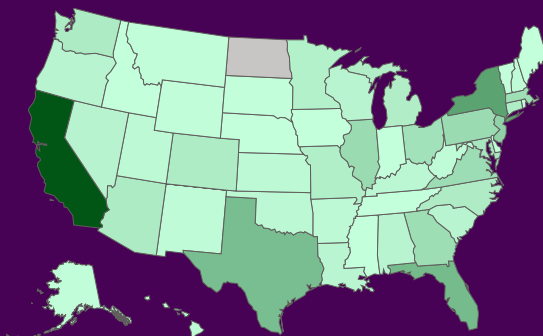
### Good V Bad Loan

All

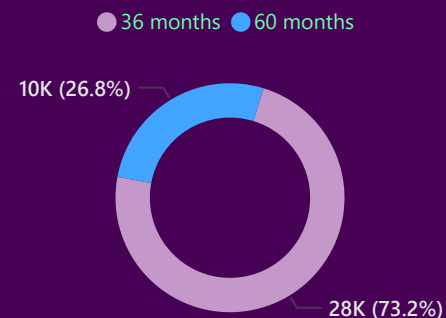
## Total Loan Applications by Month



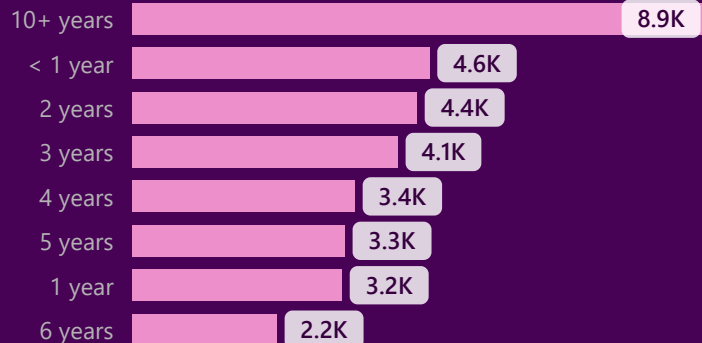
## Total Loan Applications by State



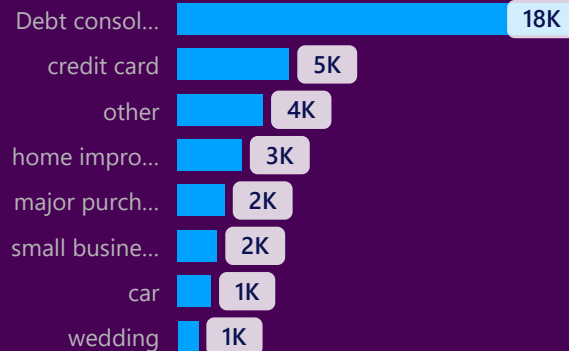
## Total Loan Applications by Term



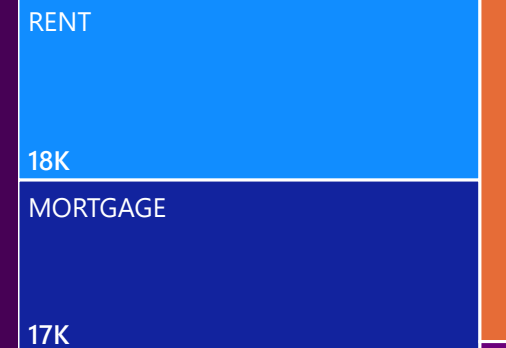
## Total Loan Applications by Employee Length



## Total Loan Applications by Purpose



## Total Loan Applications by Home Ownership



# BANK LOAN REPORT | Details

Total Loan Applications

38.6K

MTD

4.3K

MoM

6.9%

Total Funded Amount

£435.8M

MTD

£54.0M

MoM

13.0%

Total Amount Received

£473.1M

MTD

£58.1M

MoM

15.8%

Average Interest Rate

12.0%

MTD

12.4%

MoM

3.5%

Average DTI

13.3%

MTD

13.7%

MoM

2.7%

Select Measure

Total Loan Applications

State

All

Grade

All

Good V Bad Loan

All

id	Purpose	Home Ownership	Grade	Sub Grade	Issue Date	Funded Amount	Int Rate	Installment	Amount Received
54734	Debt consolidation	RENT	B	B4	09 August 2021	£25,000	0.12	829.10	£29,330
55742	credit card	RENT	B	B5	08 May 2021	£7,000	0.11	228.22	£8,216
57245	Debt consolidation	OWN	C	C2	10 March 2021	£1,200	0.13	40.50	£1,458
57416	Debt consolidation	RENT	C	C3	09 November 2021	£10,800	0.14	366.86	£13,208
58915	Debt consolidation	RENT	B	B3	08 April 2021	£7,500	0.10	162.34	£5,844
59006	credit card	MORTGAGE	C	C5	09 September 2021	£3,000	0.14	102.92	£3,705
61390	credit card	MORTGAGE	A	A5	10 February 2021	£4,000	0.08	125.13	£4,452
61419	Debt consolidation	RENT	D	D2	10 February 2021	£5,600	0.15	194.02	£6,475
62102	Debt consolidation	RENT	B	B1	10 April 2021	£3,200	0.10	103.08	£3,414
65426	car	MORTGAGE	B	B1	09 August 2021	£4,000	0.11	131.22	£2,755
65640	home improvement	MORTGAGE	C	C2	08 May 2021	£5,000	0.11	87.19	£3,154
66431	Debt consolidation	RENT	B	B5	09 February 2021	£2,525	0.12	84.12	£3,028
66749	Debt consolidation	MORTGAGE	C	C4	08 December 2021	£10,625	0.13	360.43	£12,975
66943	Debt consolidation	RENT	B	B4	10 August 2021	£2,800	0.11	61.57	£3,144
66964	Debt consolidation	MORTGAGE	D	D3	08 June 2021	£7,500	0.13	253.58	£9,129
67503	Debt consolidation	MORTGAGE	A	A4	09 October 2021	£10,000	0.09	316.11	£11,280
68163	small business	MORTGAGE	A	A3	10 February 2021	£3,000	0.07	92.82	£3,342
68381	Debt consolidation	RENT	A	A5	08 March 2021	£6,625	0.09	209.54	£7,542
68817	major purchase	MORTGAGE	C	C1	08 March 2021	£10,000	0.11	327.53	£11,709