



Death by Malaria in World

Year

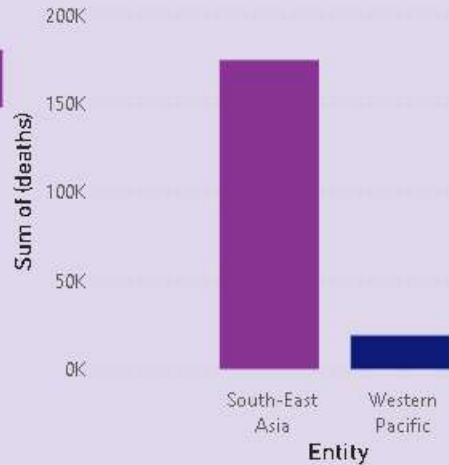
All

Entity

All

Total Death
2570.70K

Total Death by Region



Entity	Sum of (deaths)
Africa	2328000
South-East Asia	175 000
Eastern Mediterranean	443 00
Western Pacific	19000
Americas	4400
Europe	0
Total	2570700



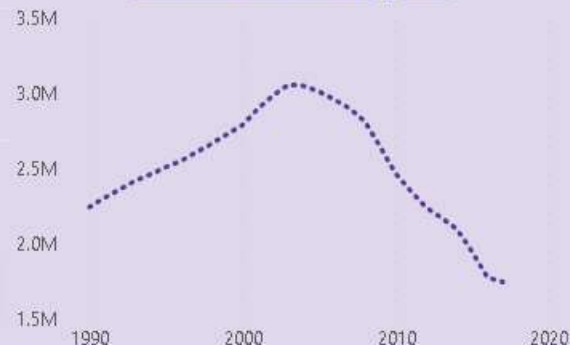
Clear Filter



Death by Malaria in World

Total Death
2570.70K

Death Under Age 5



Total Death By Age Group (Appx.)

5-14YEAR

9.54M

15-49 YEAR

14.47M

50-69 YEAR

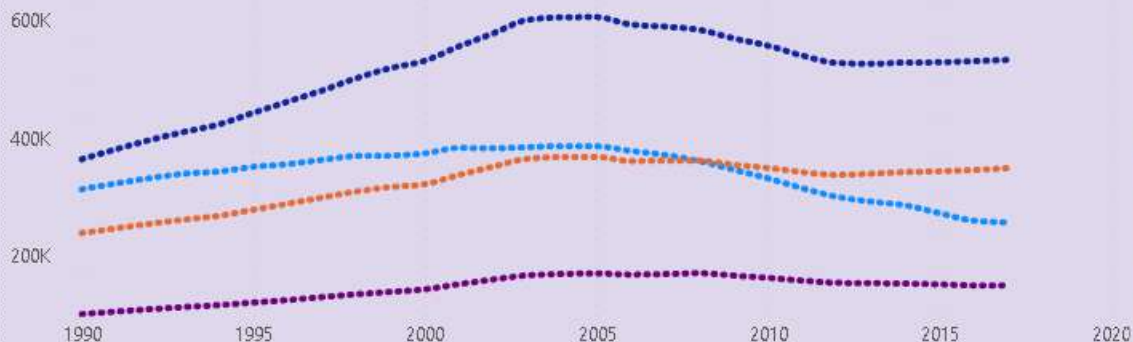
9.07M

70+ YEAR

4.08M

Death Between Age

● 5-14 years ● 15-49 years ● 50-69 years ● 70+ years



Entity	Death Under Age 5	Death btwn Age 5-14
World	1,43,96,793.83	20,33,745.03
Sub-Saharan Africa	1,31,36,435.17	13,69,319.61
Low SDI	85,13,103.61	11,37,896.64
Low-middle SDI	57,25,710.55	8,24,329.21
Western Sub-Saharan Africa	78,56,600.48	7,78,002.20
South Asia	11,38,507.75	6,18,816.02
India	10,81,998.34	4,63,667.64
Eastern Sub-Saharan Africa	30,86,762.29	3,61,125.08
Nigeria	40,41,126.83	3,42,912.33
Central Sub-Saharan	21,81,025.51	2,24,326.94
Total	7,07,99,282.82	95,40,591.43



Death by Malaria in World

Total Death
2570.70K

Total Death By Age Group (Appx.)

5-14 YEAR

9.54M

Entity	Total death btwn 5-14 years old
World	20,33,745.03
Sub-Saharan Africa	13,69,319.61
Low SDI	11,37,896.64
Low-middle SDI	8,24,329.21
Western Sub-Saharan Africa	7,78,002.20
South Asia	6,18,816.02
India	4,63,667.64
Eastern Sub-Saharan Africa	3,61,125.08
Nigeria	3,42,912.33
Total	95,40,591.43

15-49 YEAR

14.47M

Entity	Total death btwn 15-49 years old
Albania	0.00
American Samoa	0.00
Andorra	0.00
Antigua and Barbuda	0.00
Australasia	0.00
Australia	0.00
Austria	0.00
Bahamas	0.00
Bahrain	0.00
Barbados	0.00
Belarus	0.00
Total	1,44,66,904.69

50-69 YEAR

9.07M

Entity	Total death btwn 50-69 years old
Afghanistan	1,505.00
Albania	0.00
Algeria	17.38
American Samoa	0.00
Andean Latin America	210.09
Andorra	0.00
Angola	21,897.38
Antigua and Barbuda	0.00
Argentina	31.29
Armenia	1.92
Australasia	0.00
Total	90,72,971.05

70+ YEAR

4.08M

Entity	Total death btwn 70+ years old
Afghanistan	889.26
Albania	0.00
Algeria	28.41
American Samoa	0.00
Andean Latin America	158.87
Andorra	0.00
Angola	5,914.49
Antigua and Barbuda	0.00
Argentina	33.40
Armenia	1.59
Australasia	0.00
Total	40,83,274.89