

blinkit

India's Last Minute App



FILTERS

Outlet Location

All

Outlet Size

All

Item Type

All



\$1.20M

TOTAL SALES



\$141

AVERAGE SALES



8523

NO OF ITEMS



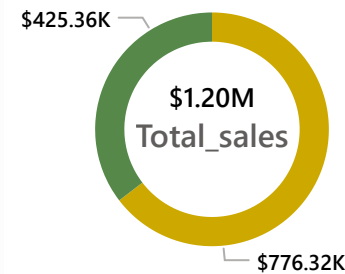
3.9

AVERAGE RATING



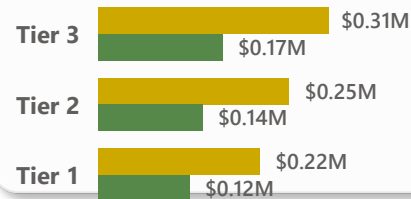
FAT CONTENT

Low Fat Regular

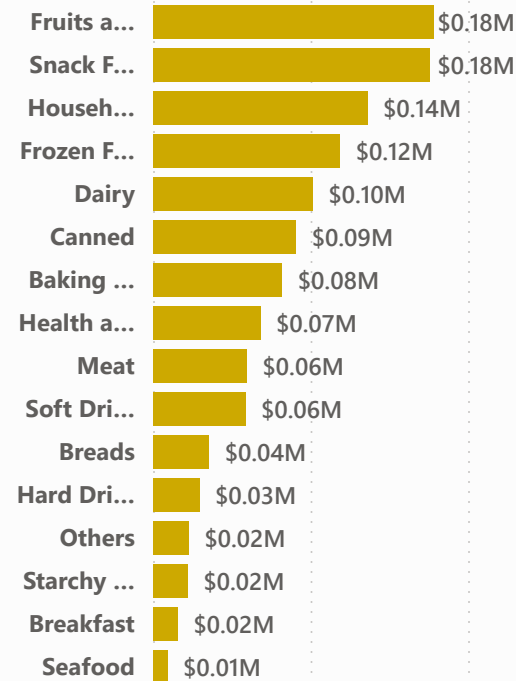


FAT BY OUTLET

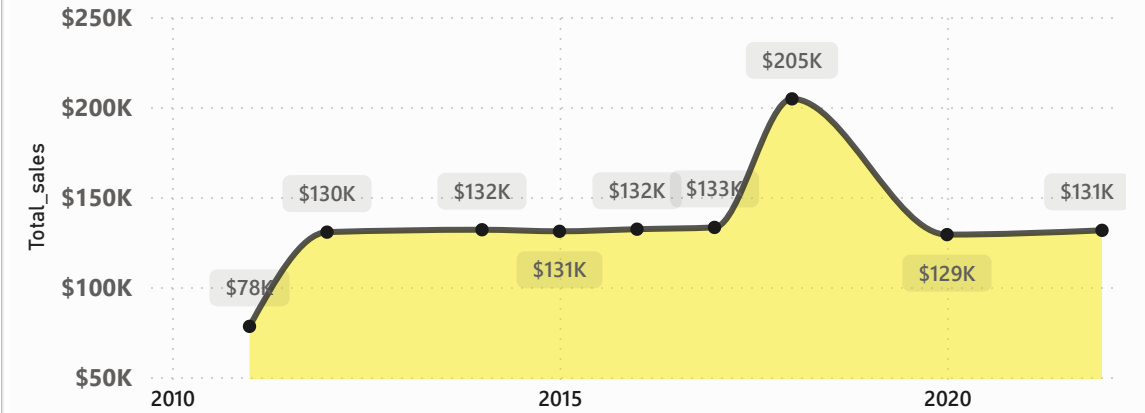
Low Fat Regular



ITEM TYPE

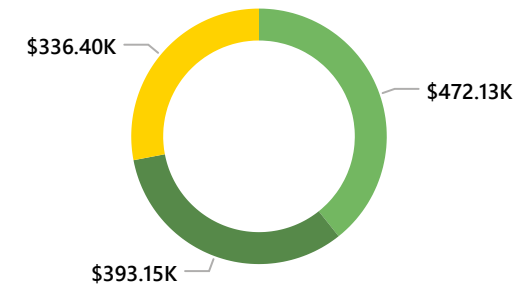


OUTLET ESTABLISHMENT

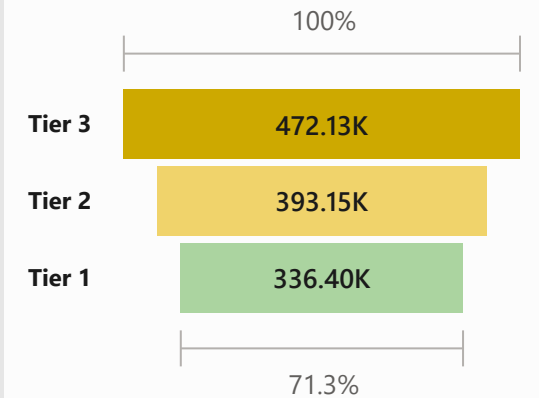


OUTLET SIZE

Tier 3 Tier 2 Tier 1



OUTLET LOCATION



OUTLET TYPE

Outlet Type	Total sales	No Of Items	Average sales	Average rating	Item Visibility
Grocery Store	\$151.94K	1083	\$140	4	113.57
Supermarket Type1	\$787.55K	5577	\$141	4	338.65
Supermarket Type2	\$131.48K	928	\$142	4	56.62
Supermarket Type3	\$130.71K	935	\$140	4	54.80