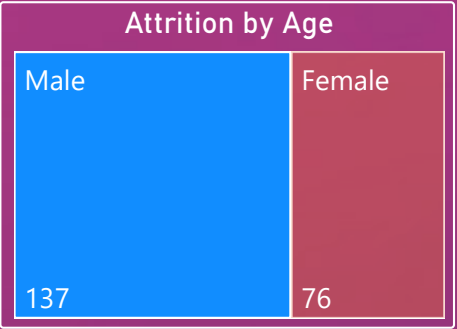


# HR ANALYTICS DASHBOARD

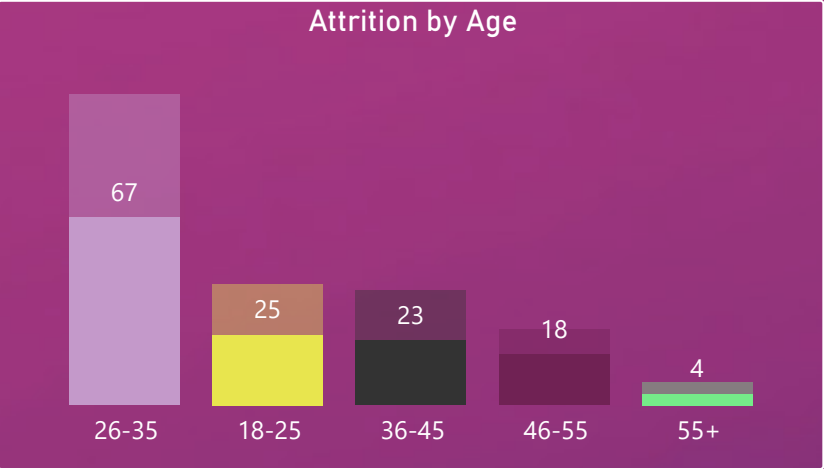
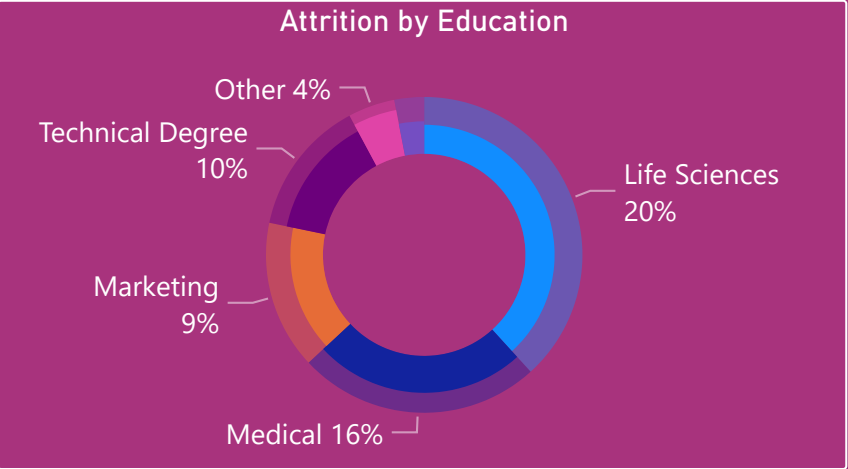
Human Resources

Research & Development

Sales



Count of Employee	Attrition	Attrition Rate	Average Age	Average Salary	Average Years
743	137	18.4%	36	5.6K	5.0



JobRole	1	2	3	4	Total
Healthcare Representative	2	0	1	0	3
Human Resources	3	0	1	1	5
Laboratory Technician	11	6	18	10	45
Manager	1	1	1	0	3
Manufacturing Director	1	1	2	1	5
Research Director	0	0	0	0	0
Research Scientist	8	4	8	8	28
Sales Executive	9	5	8	9	31
Sales Representative	6	4	3	4	17
Total	41	21	42	33	137

