

Credit Card Transaction Report

Revenue

\$55M

Transaction Amount

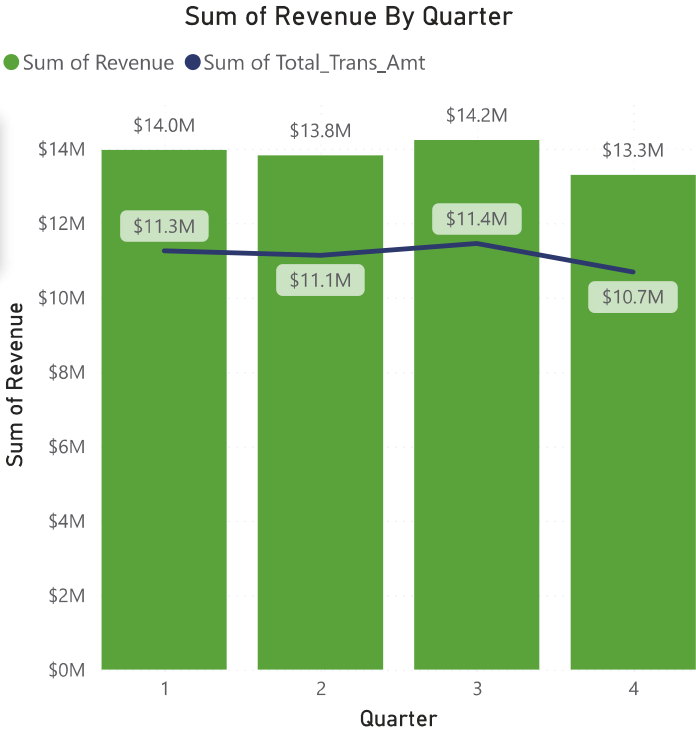
\$45M

Intrest

\$8M



Card_Category	Sum of Revenue	Sum of Total_Trans_Amt	Sum of Intrest_Earned
Blue	\$4,61,39,398	\$3,69,57,875	\$64,95,888
Silver	\$55,86,332	\$45,86,746	\$8,12,081
Gold	\$24,54,072	\$20,24,078	\$3,73,784
Platinum	\$11,35,608	\$9,53,314	\$1,61,629
Total	\$5,53,15,410	\$4,45,22,013	\$78,43,382



Week_Start_Date

All

F

M

Medium

low

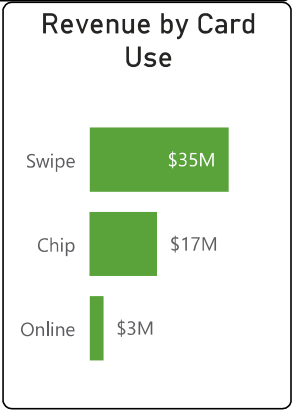
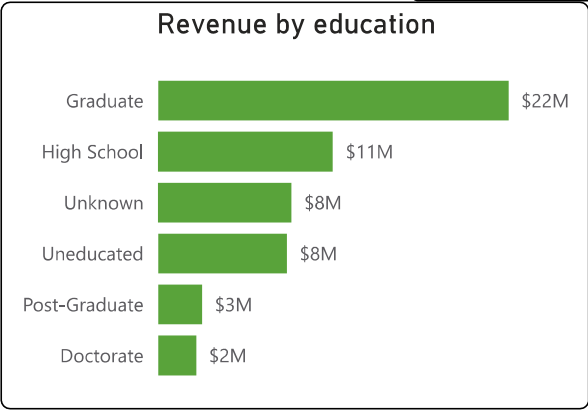
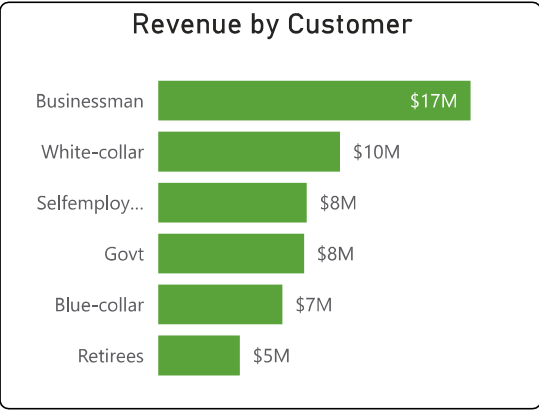
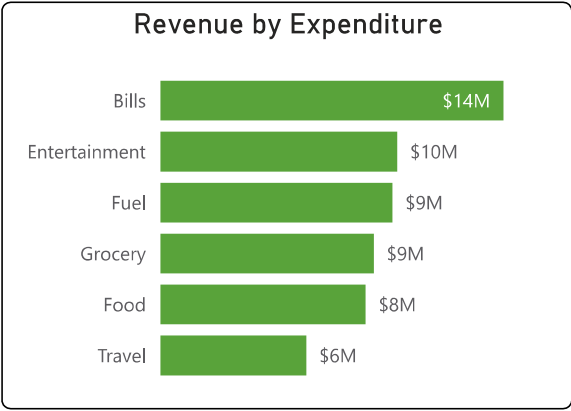
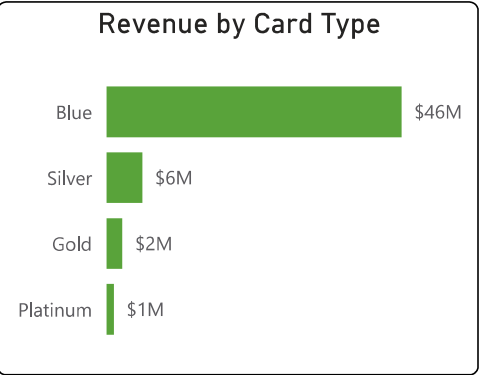
High

Silver

Blue

Gold

Platinum



Credit Card Customer Report

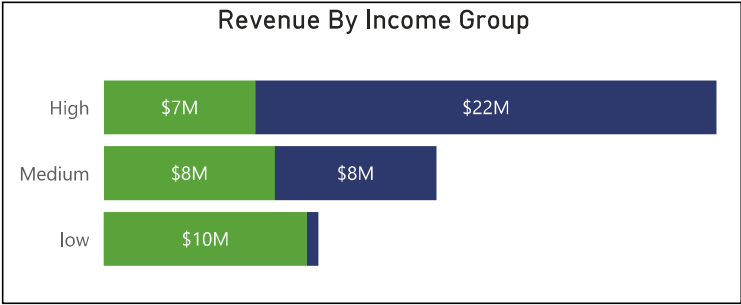
Revenue	Income	Intrest	Satisfaction
\$55...	576M	\$8M	3.19

Customer_Job	Sum of Revenue	Sum of Intrest_Earned	Sum of Income
Businessman	\$1,73,87,832	\$25,39,390	186959919
White-collar	\$1,01,14,656	\$14,41,074	103930055
Govt	\$81,11,701	\$11,60,016	88773989
Selfemployeed	\$82,61,758	\$11,19,742	75313288
Blue-collar	\$69,04,279	\$9,52,801	72262158
Retirees	\$45,35,184	\$6,30,359	48675030
Total	\$5,53,15,410	\$78,43,382	575914439

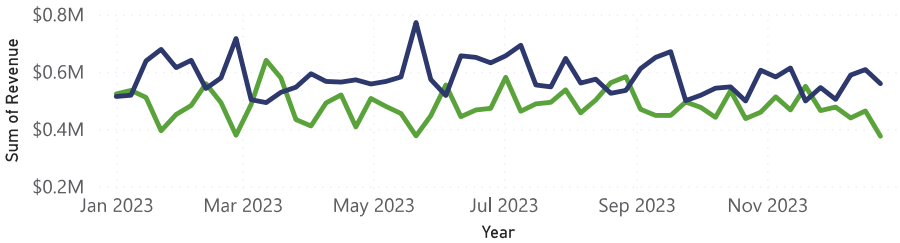


Week_Start_Date

All



Sum of Revenue by Year, Month, Day and Gender



Delinquent Percent

