

HR ANALYTICS DASHBOARD

Human Resources

Research &
Development

Sales

Count of Employee

961

Attrition

133

Attrition Rate

13.8%

Avg Age

37

Avg Salary

6.3K

Avg Years

6.9

Attrition by Gender

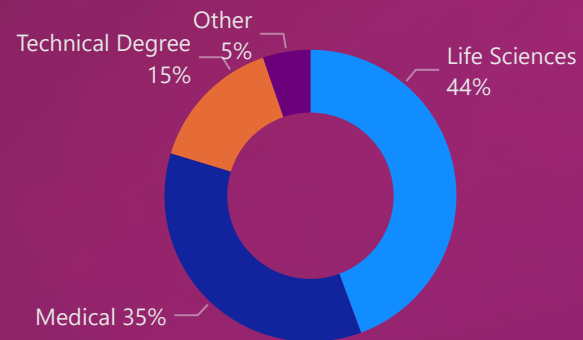
Male

88

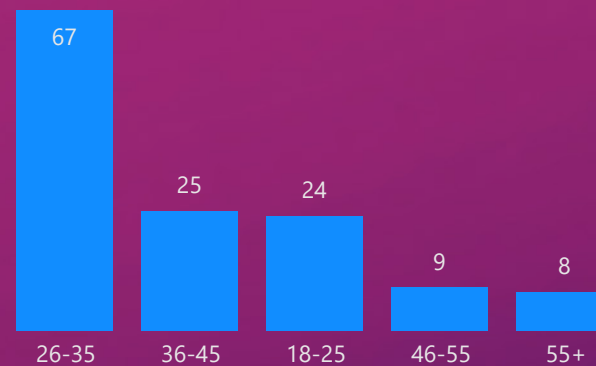
Female

38

Attrition by Education



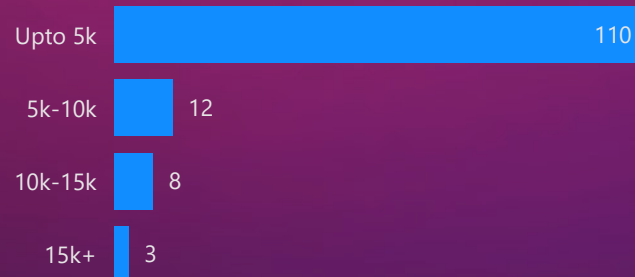
Attrition by Age



JobRole

	1	2	3	4	Total
Healthcare Representative	2	2	1	4	9
Laboratory Technician	20	8	21	13	62
Manager	1	1	1	0	3
Manufacturing Director	2	2	4	2	10
Research Director	0	1	1	0	2
Research Scientist	13	10	15	9	47
Total	38	24	43	28	133

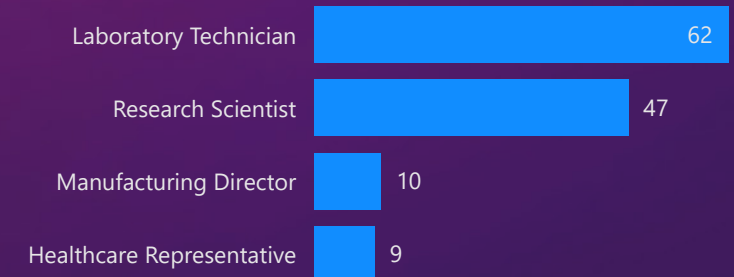
Attrition by Salary



Attrition by Years



Attrition by Job Role



Created by Aamina Ruvida

HR ANALYTICS DASHBOARD

Human Resources

Research &
Development

Sales

Avg Standard Hours

80

Business Travel

3

Performance Rating

3.1

Avg Job Satisfaction

3

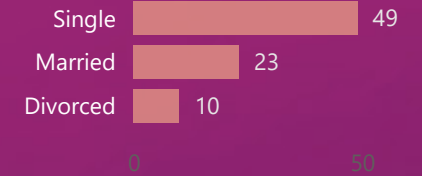
Avg WorkLife Balance

2.8

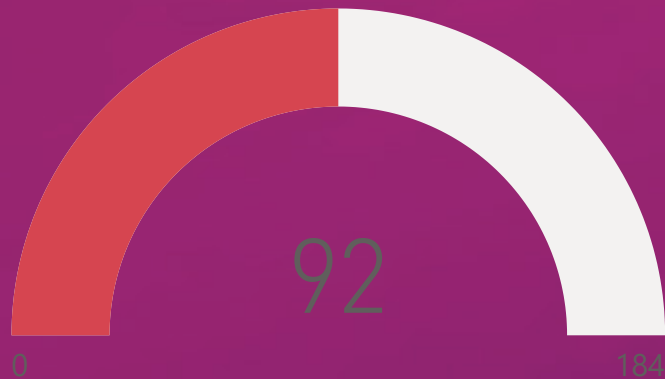
Marital Status

3


Attrition by Marital Status



Attrition by Standard Hours



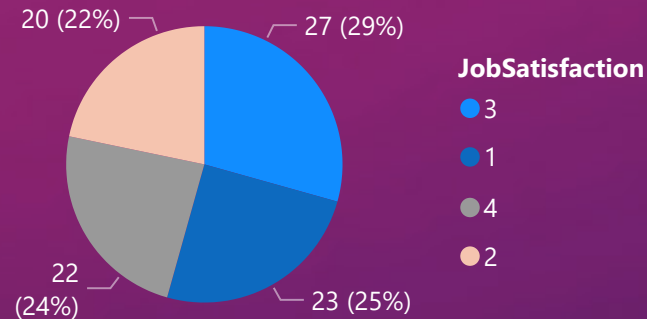
Attrition by Business Travel



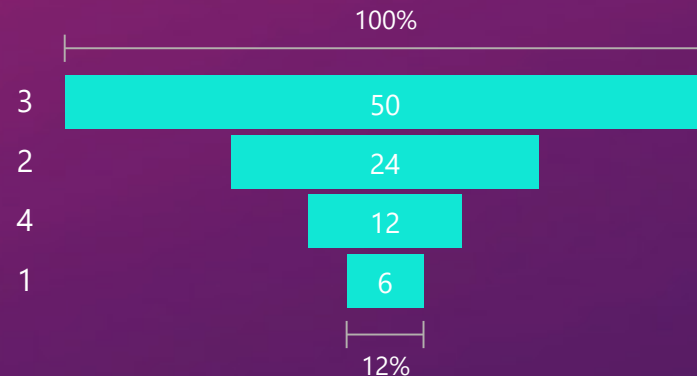
Attrition by Performance Ratings

PerformanceRating	Sum of AttritionCounts
3	73
4	9
Total	82


Attrition by Job Satisfaction



Attrition by Work Life Balance



Attrition by Over Time



Quick measure