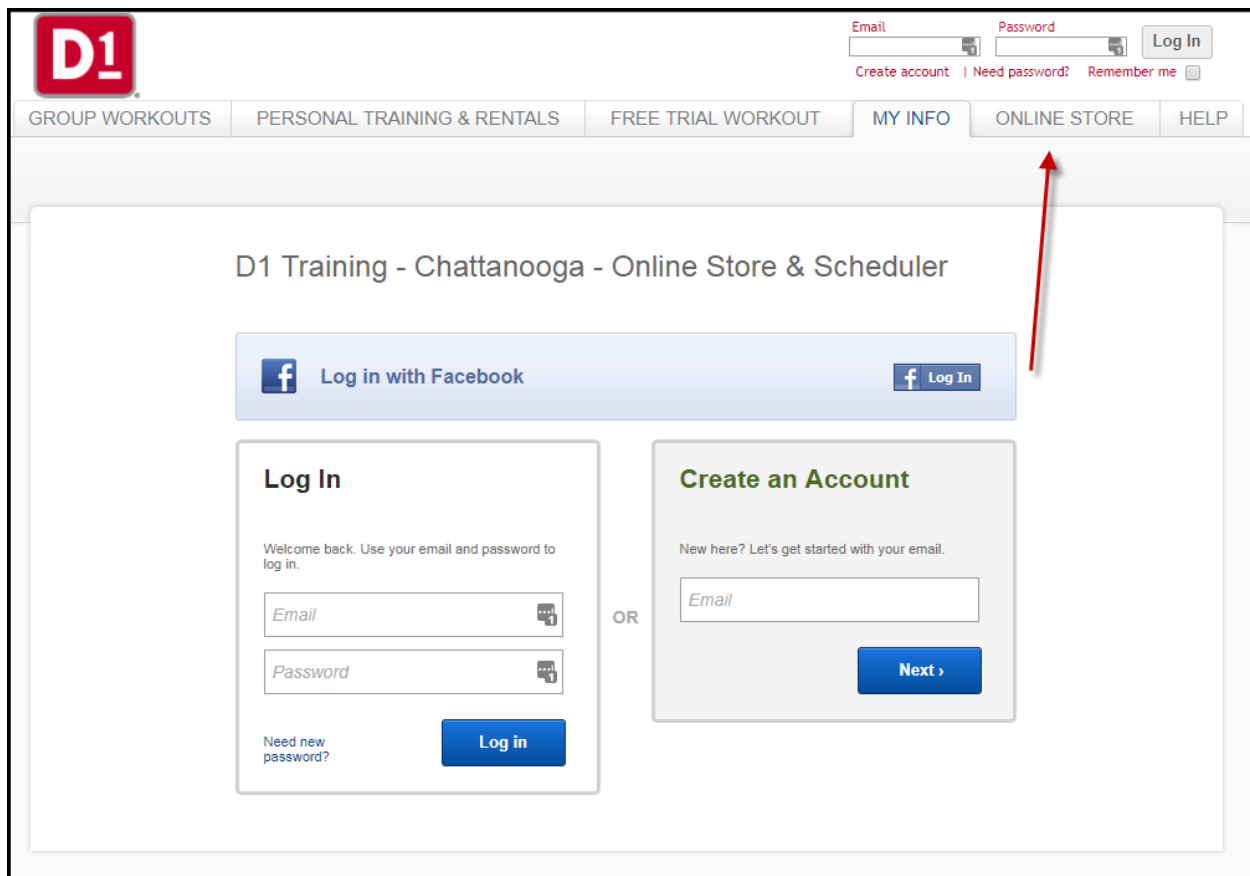


D1 Adult Soccer League

Paying for a Season in MindBody

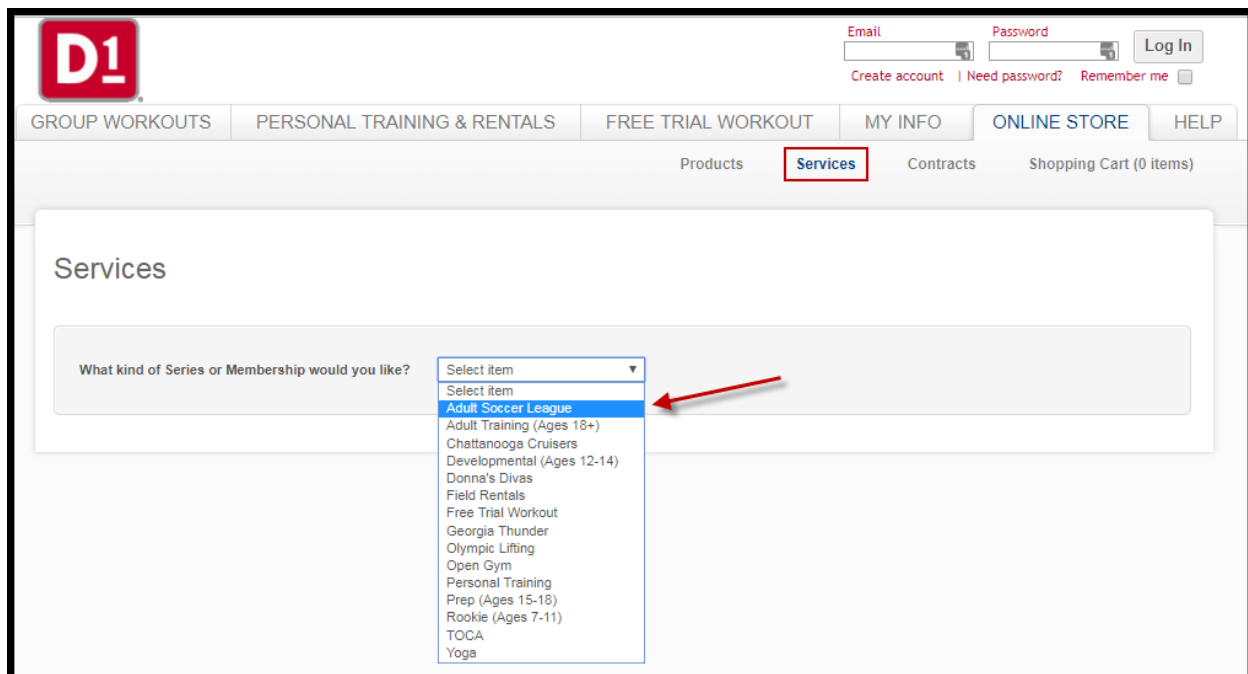
The following guide shows how to pay for a season of D Adult Soccer League through MindBody. If you've visited MindBody before, you may be able to skip the first step.

1. Select 'Online Store' to be taken to the D1 Services Purchase Page

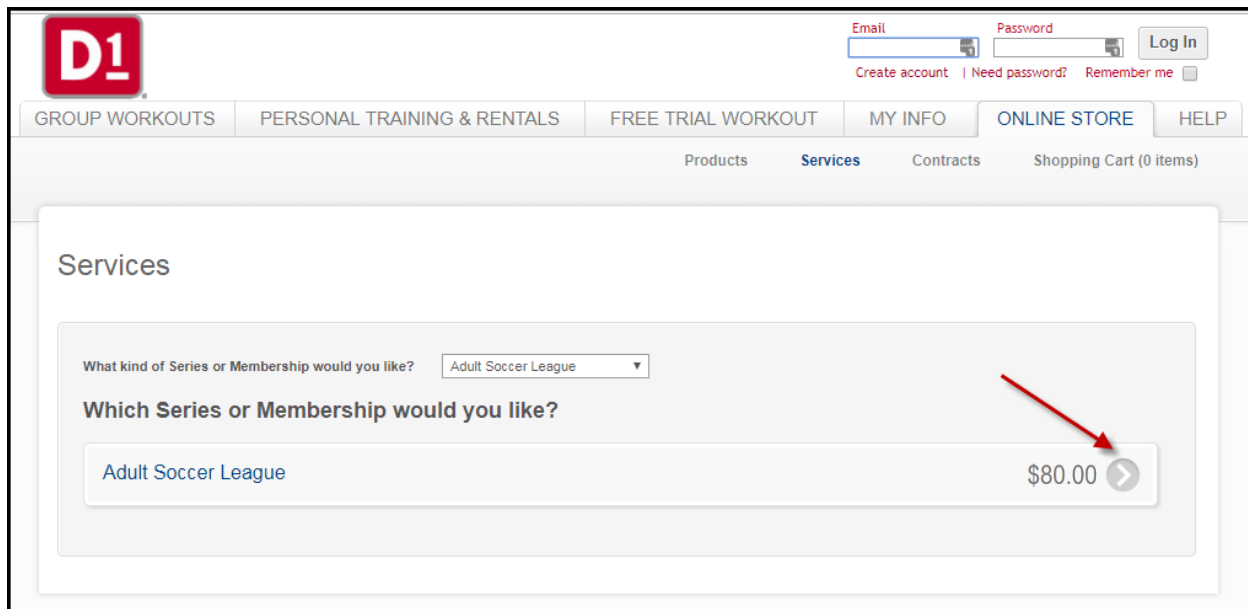


The screenshot shows the D1 Training - Chattanooga - Online Store & Scheduler page. At the top, there is a navigation bar with the following links: GROUP WORKOUTS, PERSONAL TRAINING & RENTALS, FREE TRIAL WORKOUT, MY INFO, ONLINE STORE (highlighted by a red arrow), and HELP. Below the navigation bar, there is a login and account creation section. The section is titled "D1 Training - Chattanooga - Online Store & Scheduler". It features a "Log in with Facebook" button and a "Log In" button. Below these, there are two main sections: "Log In" and "Create an Account". The "Log In" section has fields for "Email" and "Password" and a "Log in" button. The "Create an Account" section has a "Next" button. A red arrow points to the "ONLINE STORE" link in the navigation bar.

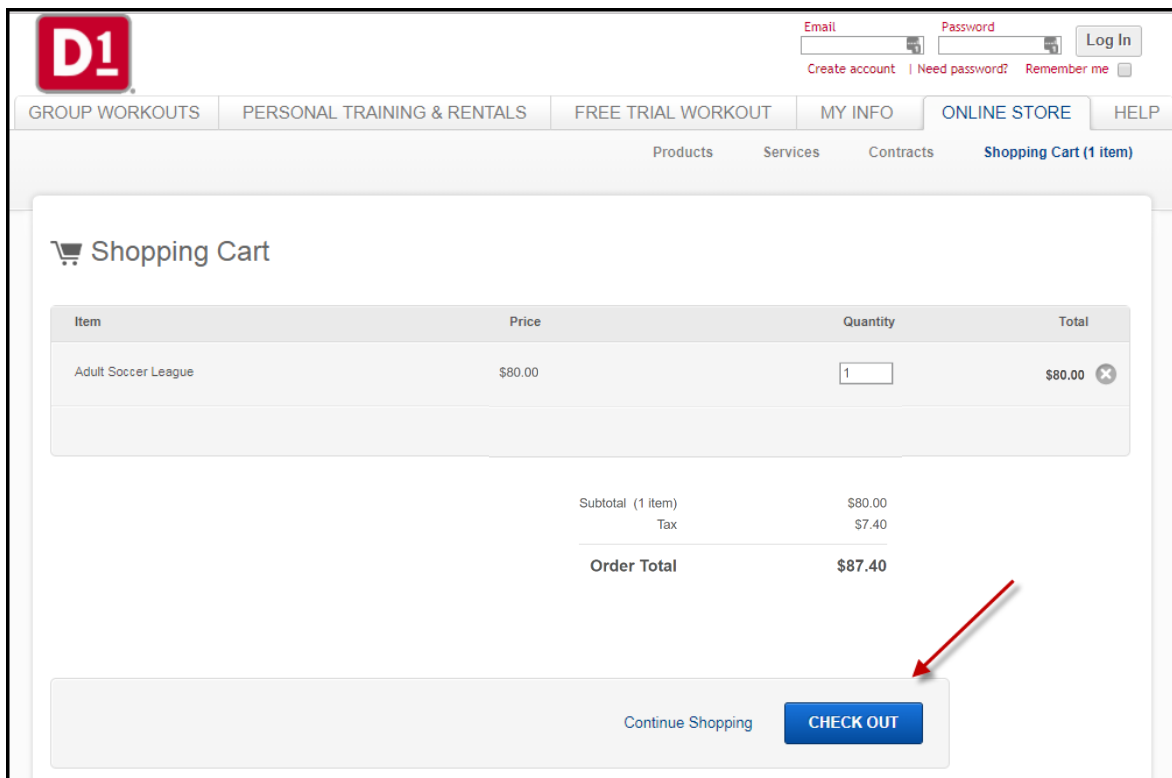
2. Select 'Adult Soccer League' from the dropdown. You may have to click 'Services' first, if not already directed to that section.



3. Click on the arrow to add this to your cart.



4. Select 'Check Out'



5. Sign in or register if you haven't previously set up an account with MindBody. When setting up an account with MindBody, be sure to use the same name you used on D1ChattSoccer.com so that we are able to track your payment.

The screenshot shows a 'Create a login to check out' dialog box. It has a close button (X) in the top right corner. The dialog is divided into two main sections: 'Log In' and 'Create an Account', separated by an 'OR' label. The 'Log In' section includes a welcome message, email and password input fields, a 'Log in' button, and a link for 'Need new password?'. The 'Create an Account' section includes a message for new users, an email input field, and a 'Next >' button. At the top, there is a 'Log in with Facebook' section with a Facebook icon and a 'Log In' button.

Create a login to check out.

Log In

Welcome back. Use your email and password to log in.

[Need new password?](#) **Log in**

OR

Create an Account

New here? Let's get started with your email.

Next >

Log in with Facebook **Log In**

6. After signing in, you should be directed back to your shopping cart where you can proceed to check out and pay for the season.

Payments made in MindBody may take a week or two to show up as 'paid' in D1ChattSoccer.com. Do not worry: you are still able to play as long as you have signed a waiver and paid for the season.