



AtliQ Hospitality Dashboard

City

▼

All

▼

Room Type

▼

All

▼

Status

▼

All

▼

May 24

Jun 24

Jul 24

19

20

21

22

23

24

25

26

27

28

29

30

31

Revenue

1.69bn

↑ 0.00

RevPAR

7,337

↑ 0.00

DSRN

2,528

0.00

Occupan...

1.69bn

↑ 0.01%

ADR

12,696

↑ 0.00

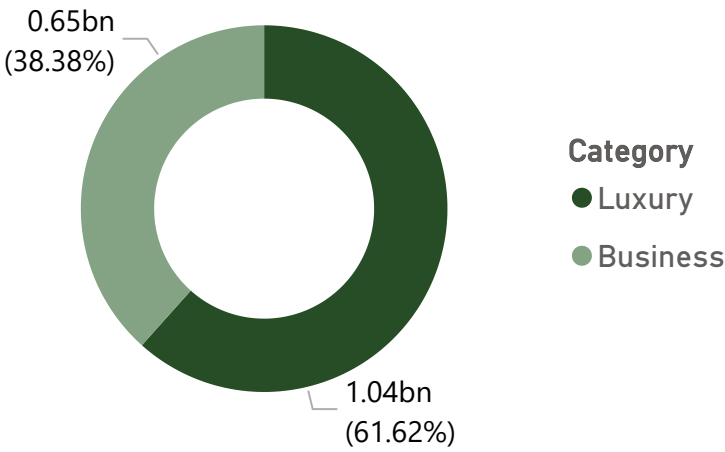
Realisatio...

70.14%

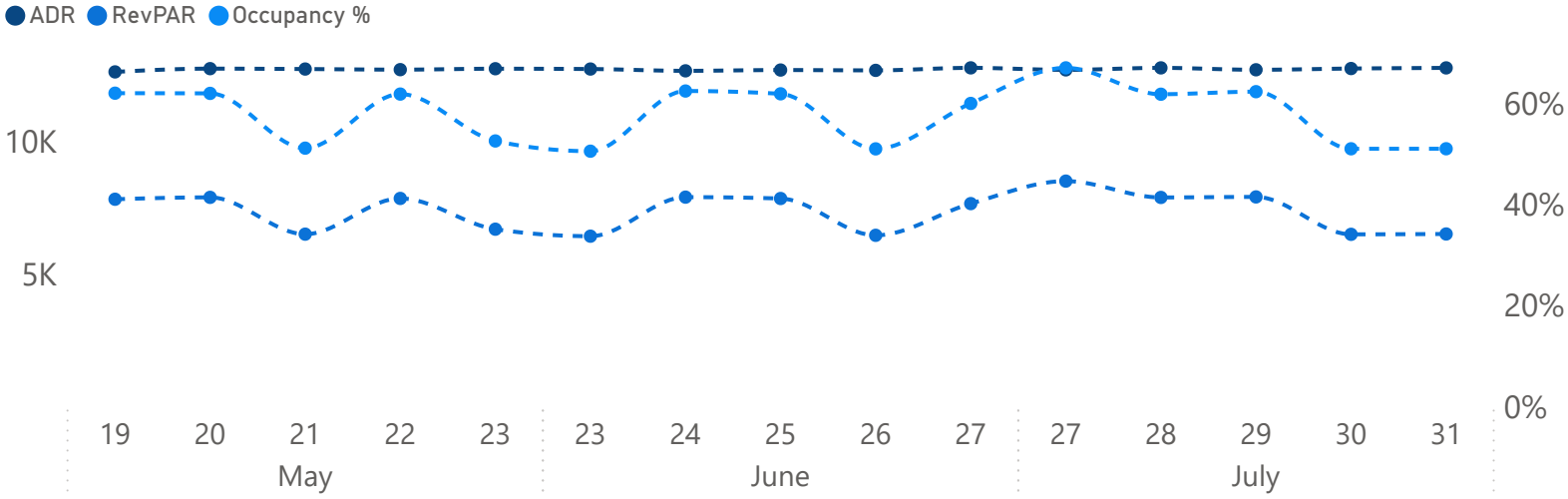
↓ -0.03%

	RevPAR	Occupancy %	ADR	Realisation %
Weekend	7,971.63	62.64%	12,725.49	70.59%
Weekday	7,082.53	55.85%	12,682.41	69.94%
Total	7,336.56	57.79%	12,695.75	70.14%

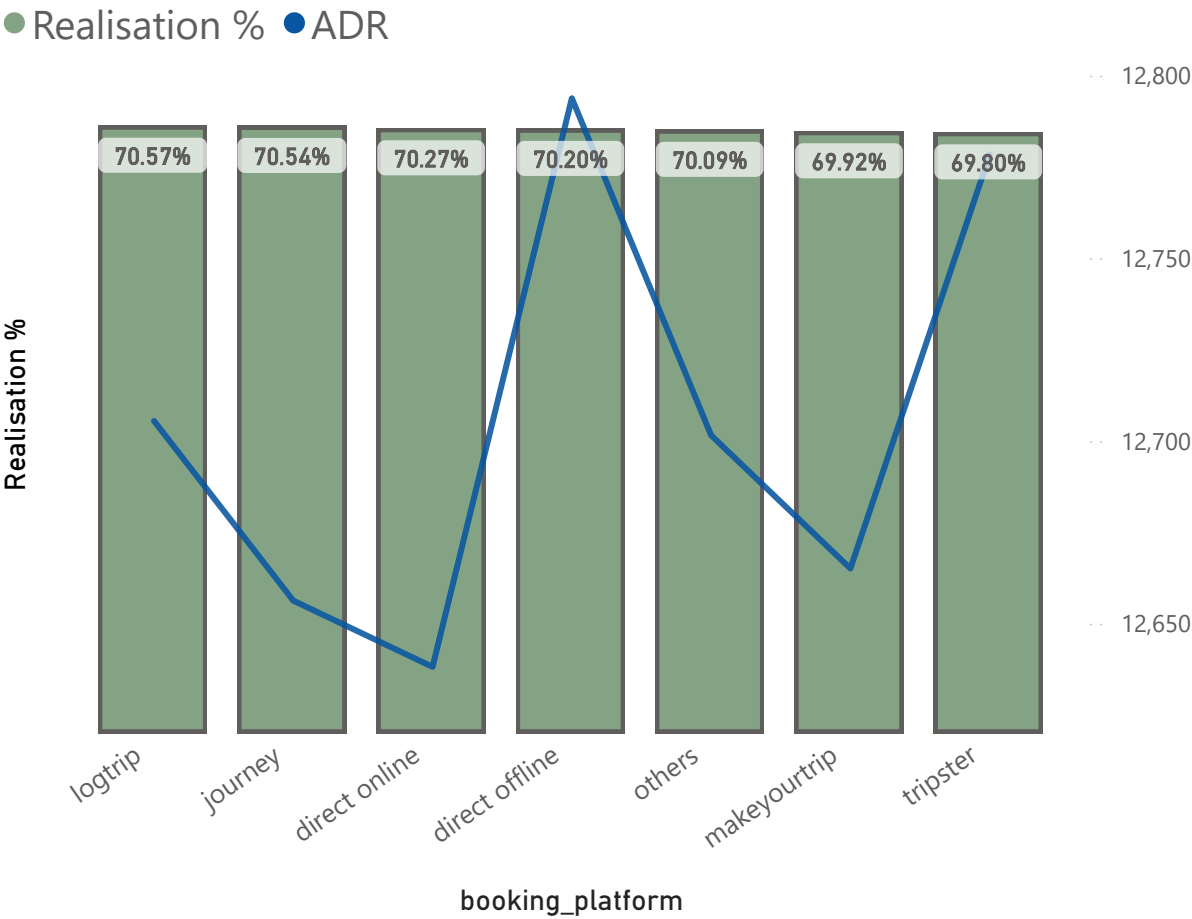
% Revenue by Category



Trends By Key Matrix



Realisation % and ADR by booking_platform



Property by Key Metrics

property_id	Revenue	RevPAR	Occupancy %	ADR	DSRN	DBRN	DURN	Realisation %	Cancellation %	Average Rating
16559	117.04M	10,629.46	65.85%	16,141.36	121.00	79.68	56.09	70.39%	24.63%	4.32
17563	100.25M	10,592.27	66.13%	16,016.18	104.00	68.78	48.60	70.67%	24.38%	4.29
17559	92.89M	10,106.67	66.09%	15,293.13	101.00	66.75	47.26	70.81%	24.04%	4.32
17561	73.07M	9,446.54	66.19%	14,271.29	85.00	56.26	39.46	70.14%	24.41%	4.30
19562	81.35M	9,312.48	65.66%	14,183.02	96.00	63.03	44.42	70.47%	24.29%	4.28
19560	80.76M	8,964.92	65.53%	13,679.71	99.00	64.88	44.77	69.00%	26.46%	4.28
16561	57.21M	8,611.61	65.66%	13,114.84	73.00	47.93	33.48	69.85%	25.56%	4.28
16563	88.04M	8,268.72	66.25%	12,480.45	117.00	77.52	54.27	70.02%	25.19%	4.27
17558	73.82M	7,953.33	53.60%	14,838.75	102.00	54.67	38.22	69.91%	25.67%	3.05
17560	86.89M	7,763.25	53.07%	14,628.63	123.00	65.27	45.37	69.51%	25.12%	3.04
16558	35.61M	7,525.47	65.81%	11,435.63	52.00	34.22	23.96	70.01%	25.08%	4.25
17564	65.29M	7,397.10	44.57%	16,597.41	97.00	43.23	30.52	70.59%	24.81%	2.30
19559	59.23M	6,851.26	53.73%	12,751.16	95.00	51.04	36.12	70.76%	24.54%	3.04
17562	51.38M	6,803.24	44.86%	15,166.73	83.00	37.23	25.91	69.60%	25.44%	2.37
19561	72.12M	6,773.87	53.25%	12,722.07	117.00	62.30	43.48	69.80%	24.64%	3.08
19563	67.75M	6,768.09	53.42%	12,670.40	110.00	58.76	40.84	69.50%	25.36%	3.02
16560	54.30M	6,280.66	53.61%	11,714.41	95.00	50.93	36.26	71.20%	24.03%	3.01
Total	1687.76M	7,336.56	57.79%	12,695.75	2,528.00	1,460.87	1,024.64	70.14%	24.84%	3.62