



AMAZON SALES REPORT



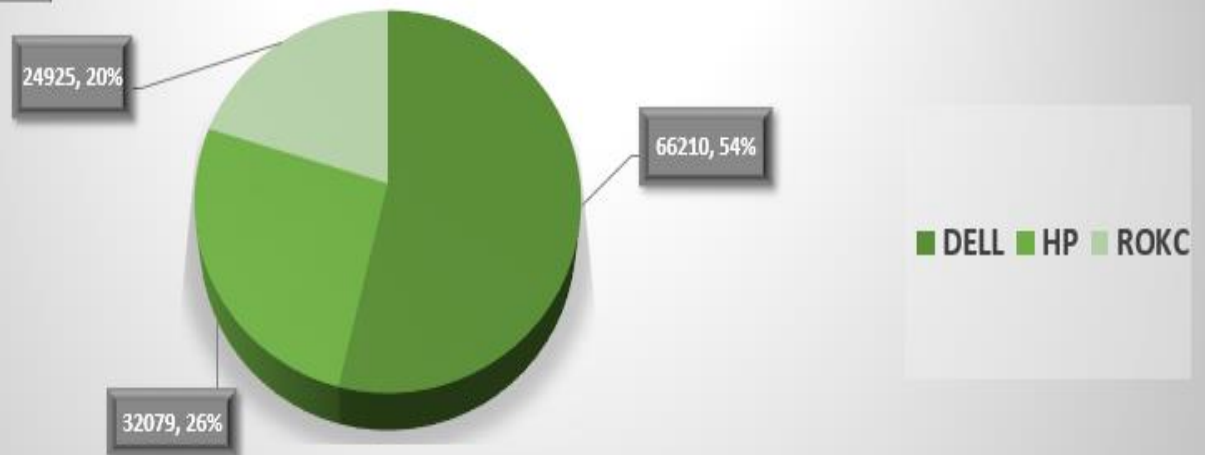


AMAZON LAPTOP SALES ANALYSIS

brand
Goldengulf
HP
IVIEW
JTD
Latitude
Lenovo

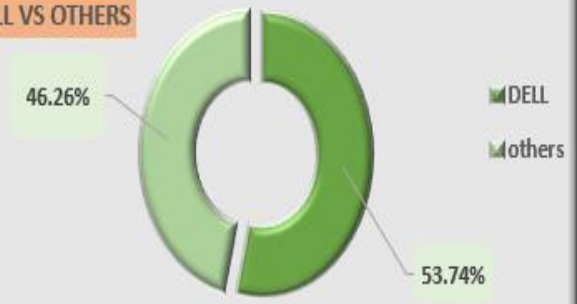
Total stock	997
Available stock	926
Total sales	\$38,249.29

TOP 3 BRANDS



brand
Acer
Alienware
Apple
ASUS
AWOW
Best Notebooks
Carlisle FoodService Products
Computer Upgrade King
Corsair
CTL
DELL

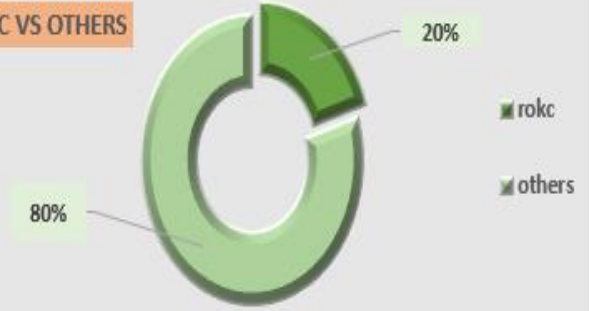
DELL VS OTHERS



HP VS OTEHRS



ROKC VS OTHERS



Brand	Model	Screen	Color	Hard Drive	CPU	RAM	OS	Special Features	Graphics	Graphics Coproc.	CPU Sp.	Rating	Price	Sale	Product Count	Total Sales	Total Stock
HP		15.6 Inches	Silver	1000 GB	Intel Core i5	64 GB	Windows 11 Pro	Backlit Keyboard	Integrated	Intel		4.5	2199.99	<div><div></div></div>	12	26399.88	456
MSI	Stealth GS66 12UGS-025	15.6 Inches	Core Black		Intel Core i9	32 GB	Windows 11 Home		Dedicated	NVIDIA GeForce RTX 3070	1.8 GHz	1	783.95	<div><div></div></div>	12	9407.4	276
ASUS	ASUS ZenBook Pro 16	16 Inches	Tech Black	2 TB	Core i9	32 GB	Windows 11 Pro	Fingerprint reader	RTX 3060			4.2	389.99	<div><div></div></div>	12	4679.88	300
HP		15.6 Inches	Black	1000 GB	Pentium N5000	16 GB	Windows 11		Integrated	Intel	11 GHz	4.4	589.99	<div><div></div></div>	12	7079.88	46
Microsoft	Surface Laptop 4	13.5 Inches		512 GB	Core i7	16 GB	Windows 10 Pro	Backlit Keyboard	Integrated	Intel Iris Xe Graphics		5	639.99	<div><div></div></div>	12	7679.88	460
ROKc		14 Inches	Blue	1000 GB	Intel Core i7	8 GB	Windows 11		Integrated	Intel	12 GHz		426.64	<div><div></div></div>	12	5119.68	477
HP		15.6 Inches	Silver	1000 GB	Intel Core i5	64 GB	Windows 11 Pro	Backlit Keyboard	Integrated	Intel		4.5	2337.99	<div><div></div></div>	12	28055.88	306
HP	Victus by HP 15.6 inch Gaming Laptop PC 15	15.6 Inches	Silver	512 GB	Core i5	16 GB	Windows 11 Home		Dedicated	NVIDIA GeForce RTX 3060		5	589.99	<div><div></div></div>	12	7079.88	39
ROKc		14 Inches	Blue	1000 GB	Intel Core i7	8 GB	Windows 11		Integrated	Intel	12 GHz		1599	<div><div></div></div>	12	19188	46
HP		15.6 Inches	Silver	1000 GB	Intel Core i5	64 GB	Windows 11 Pro	Backlit Keyboard	Integrated	Intel		4.5	1599	<div><div></div></div>	12	19188	356
Apple	MacBook Air M2	13.6 Inches		512 GB	Apple M1	16 GB	macOS 12 Monterey		Integrated		3.49 GHz		389.99	<div><div></div></div>	12	4679.88	210
ROKc		14 Inches	Blue	1000 GB	Intel Core i7	8 GB	Windows 11		Integrated	Intel	12 GHz		299.95	<div><div></div></div>	12	3599.4	300
acer	A515-44-R41B	15.6 Inches	Silver	256 GB	Ryzen 5 4500U	8 GB	Windows 10 Home	Backlit Keyboard	Integrated			4.5	432.99	<div><div></div></div>	12	5195.88	426
Microsoft	LQS-00038	13.5 Inches	Cobalt		Core i5 8400T	8 GB	Windows 10 Home		Integrated		1.3 GHz	4.4	4736.68	<div><div></div></div>	12	56940.16	287
ASUS	Vi F5	15.6 Inches	Gray	128 GB	Intel Core i3	8 GB	Windows 11	Backlit Keyboard,Fingerprint Reader	Integrated			4.2	3072.76	<div><div></div></div>	12	36873.12	194
DELL	Inspiron	16 Inches	Silver	1000 GB	Intel Core i5	32 GB	Windows 11		Integrated	Intel			1419	<div><div></div></div>	12	17028	92
LG	16Z90R-NAPC5U1	16 Inches	Charcoal gray	512 GB	Core i5	8 GB	Windows 11 Pro		Integrated	Intel HD Graphics 520			389.99	<div><div></div></div>	12	4679.88	256
HP		15.6 Inches	Silver	1000 GB	Intel Core i5	64 GB	Windows 11 Pro	Backlit Keyboard	Integrated	Intel		4.5	689.99	<div><div></div></div>	12	8279.88	300
Dell	Precision 3000	15.6 Inches		512 GB	Core i7	16 GB	Windows 11	Anti-glare Screen	RTX A500	NVIDIA RTX A500			589.99	<div><div></div></div>	12	7079.88	172
Apple				512 GB		24 GB	Mac OS		Dedicated				606.15	<div><div></div></div>	12	7273.8	496
HP		15.6 Inches		500 GB	Core i5 6200U	8 GB	Windows 10 Pro	Anti-glare	Integrated	Intel HD Graphics 520	2.3 GHz	3.3	370.23	<div><div></div></div>	12	4442.76	402
HP	HP Envy	13.3 Inches	Natural Silver	1 TB	Intel Core i7-1165G7	16 GB	Windows 10 Pro	Backlit Keyboard,Fingerprint Reader	Integrated			3.8	1799.95	<div><div></div></div>	12	21599.4	184
HP		15.6 Inches	Silver	1000 GB	Intel Core i5	64 GB	Windows 11 Pro	Backlit Keyboard	Integrated	Intel		4.5	1599	<div><div></div></div>	12	19188	34
HP	EliteBook 655 G9	15.6 Inches		512 GB	Ryzen 7	16 GB	Windows 10 Pro	Anti-glare Screen	Radeon Graphics	AMD Radeon Graphics			639.99	<div><div></div></div>	12	7679.88	28
MSI	Stealth GS66 12UGS-025	15.6 Inches	Core Black		Intel Core i9	32 GB	Windows 11 Home		Dedicated	NVIDIA GeForce RTX 3070	1.8 GHz	1	295.97	<div><div></div></div>	12	3551.64	27
ROKc	Ideapad 3	15.6 Inches	Gray	1000 GB	Intel Core i5	20 GB	Windows 11		Integrated	Intel			1599	<div><div></div></div>	12	19188	500
ROKc		15.6 Inches	Blue	1152 GB	Pentium	20 GB	Windows 11		Integrated	Intel	11 GHz	5	389.99	<div><div></div></div>	12	4679.88	297
HP		15.6 Inches	Black	1000 GB	Pentium N5000	16 GB	Windows 11		Integrated	Intel	11 GHz	4.4	899.99	<div><div></div></div>	12	10799.88	346
MSI	Summit E14Flip A12MT-016	14 Inches	Ink Black	1 TB	Core i7	16 GB	Windows 10	Pen	Integrated			3.8	901.85	<div><div></div></div>	12	10822.2	502
HP		14 Inches	Rose Gold	64 GB	Celeron N4000	16 GB	Windows 11		Integrated	Intel	11 GHz	4.7	675	<div><div></div></div>	12	8100	272
Dell	XPS 9315 Laptop	13.4 Inches	Platinum Silver	512 GB	Core i5	8 GB	Windows 11 Home		Integrated	Intel Integrated Graphics			899.99	<div><div></div></div>	12	10799.88	176
Dell	Dell Latitude	13.3 Inches				8032 8 GB	Windows 10 Pro		Integrated	Intel Celeron			529.53	<div><div></div></div>	12	6354.36	252
MSI	Vector GP66 12UGS-267	15.6 Inches	Core Black		Intel Core i9	32 GB	Windows 11 Home		Dedicated		1.8 GHz	5	246	<div><div></div></div>	12	2952	270
Dell	i5400-5760GRY-PUS	14 Inches	Grey		Core i7	12 GB	Windows 10 Home	Backlit Keyboard,Fingerprint Reader	Integrated		3.6 GHz	4.3	587.55	<div><div></div></div>	12	7050.6	266
Dell	Latitude 7320 Detachable 2-in-1	13 Inches	Black	128 GB	Core i5	8 GB	Windows 11 Pro	Wifi & Bluetooth	Integrated			4.6	459.99	<div><div></div></div>	12	5519.88	150
Dell	LATITUDE E6530	15.6 Inches		256 GB	Core i5-3320M	16 GB	Win 10 Pro 64 Bit Multi-Language Support English/French/Spanish		Integrated	Integrated Graphics	2.6 GHz		290.98	<div><div></div></div>	12	3491.76	30
Apple	MacBook Pro	14 Inches	Space Gray	1 TB	Apple M1	32 GB	Mac OS		Integrated		3.2 GHz	4.5	1599	<div><div></div></div>	12	19188	386
HP		15.6 Inches	Silver	1000 GB	Intel Core i5	64 GB	Windows 11 Pro	Backlit Keyboard	Integrated	Intel		4.5	639.99	<div><div></div></div>	12	7679.88	354
HP		14 Inches	Rose Gold	64 GB	Celeron N4000	16 GB	Windows 11		Integrated	Intel	11 GHz	4.7	3378.36	<div><div></div></div>	12	40540.32	456
Dell	Dell Latitude	12 Inches			Core i7 6600U	8 GB	Windows 10 Pro		Integrated	Intel HD Graphics 520	2.6 GHz	4	275	<div><div></div></div>	12	3300	340
Dell	Latitude 5320 2-in-1	13.3 Inches	Black	1000 GB	Core i5	8 GB	Windows 10 Pro	Wifi & Bluetooth	Integrated				459.99	<div><div></div></div>	12	5519.88	194
ROKc		15.6 Inches	Blue	1152 GB	Pentium	20 GB	Windows 11		Integrated	Intel	11 GHz	5	699.99	<div><div></div></div>	12	8399.88	260
Apple		16.2 Inches		4 TB	Apple M2 Max	64 GB	macOS 10.14 Mojave	Backlit Keyboard	Integrated		3.6 GHz		849	<div><div></div></div>	12	10188	47
Lenovo	Lenovo Thinkpad	11.6 Inches			Celeron	4 GB	Windows		Dedicated		1 GHz		459.99	<div><div></div></div>	12	5519.88	324
Dell	Dell Latitude	13.3 Inches		256 GB	Core i5	8 GB	Windows 10 Pro		Integrated	Intel Iris	2.6 GHz		504	<div><div></div></div>	12	6048	504
Dell	Latitude 7430 Laptop	14 Inches	Aluminum	512 GB	Core i7	32 GB	Windows 11 Pro		Integrated	Intel Integrated Graphics			999.99	<div><div></div></div>	12	11999.88	406
Lenovo	ThinkPad E590	15.6 Inches	Black	512 GB	Core i7 8550U	16 GB	Windows 10		Integrated	Intel UHD Graphics 620		4.5	3299.99	<div><div></div></div>	12	39599.88	24
HP		15.6 Inches	Silver	1000 GB	Intel Core i5	64 GB	Windows 11 Pro	Backlit Keyboard	Integrated	Intel		4.5	999.99	<div><div></div></div>	12	11999.88	18
Dell	Precision 7750 Laptop	17.3 Inches	Silver	512 GB	Core i7	32 GB	Windows 11 Pro	Wifi & Bluetooth	Nvidia Quadro RTX 3000				1273.99	<div><div></div></div>	12	15287.88	286
DELL	Inspiron	16 Inches	Silver	1000 GB	Intel Core i5	32 GB	Windows 11		Integrated	Intel			573.24	<div><div></div></div>	12	6878.88	30
MSI	PRESTIGE15A21I	15.6 Inches	Gray	32 GB	Core i7	32 GB	Windows 10 Pro	Thin Bezel	Integrated			4	1526.31	<div><div></div></div>	12	18315.72	346
HP	ZBOOK 17 G3	17.3 Inches	Black	500 GB	Core i7	16 GB	Windows 10 Pro 64 Bit Multi-Language Support English/French/Spanish		Integrated	Integrated Graphics			1699	<div><div></div></div>	12	20388	206
HP		14 Inches	Rose Gold	64 GB	Celeron N4000	16 GB	Windows 11		Integrated	Intel	11 GHz	4.7	2220.99	<div><div></div></div>	12	26651.88	236
ROKc	ThinkPad L13 YOGA	13.3 Inches	Black	1000 GB	Intel Core i7	16 GB	Windows 11 Pro	Fingerprint Reader, Backlit Keyboard	Integrated				1733.99	<div><div></div></div>	12	20807.88	160
acer	Nitro 5	15.6 Inches	Black	2048 GB	Core i5	64 GB	Windows 11 Pro		Dedicated	NVIDIA GeForce RTX 3050 Ti 4GB GDDR6		5	349.99	<div><div></div></div>	12	4199.88	146

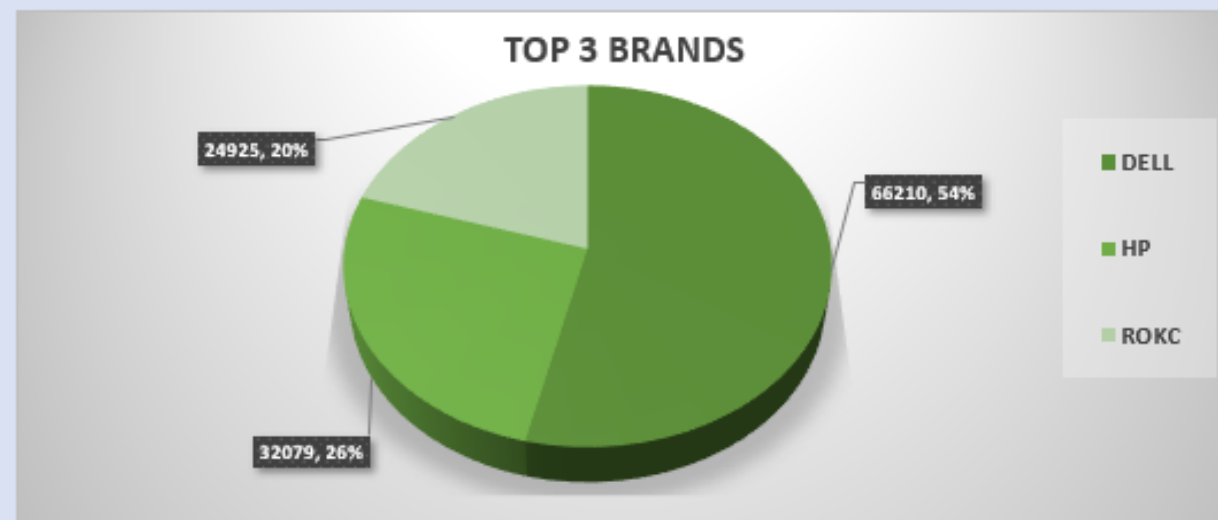
Sum of Total Stoc	Sum of Sale Product Count	Sum of Total Sales	Sum of available stock
1289463	171678	\$20,50,69,552.04	1117785
TOTAL STOCK	SALES PRODUCT COUNT	SUM OF TOTAL SALES	TOTAL AVAILEABLE STOCK
1289463	171678	\$20,50,69,552.04	1117785

TOP 3 BRAND ANALYSIS BASED ON PRODUCT COUNT

Row Labels ☐ Sum of Sale Product Count

DELL	66210
HP	32079
ROKC	24925
Grand Total	123214

BRAND	PRODUCT COUNT	PERCENTAGE
DELL	66210	53.74%
HP	32079	26.04%
ROKC	24925	20.23%



HP VS OTHERS

BRAND	PRODUCT COUNT	PERCENTAGE
HP	32079	26%
others	91135	74%



DELL VS OTHERS

BRAND	PRODUCT COUNT	PERCENTAGE
DELL	66210	53.74%
others	57004	46.26%

DELL VS OTHERS

46.26%



DELL

others

53.74%

ROKC VS OTHERS

BRAND	PRODUCT COUNT	PERCENTAGE
rokc	24925	20%
others	98289	80%

ROKC VS OTHERS

20%



rokc

others

80%

RAM	Sum of Total Stock	Sum of available stock
1 GB	1444	1235
12 GB	9952	8376
128 GB	679	545
16 GB	387494	335887
2 GB	3286	2966
20 GB	97967	85198
24 GB	4437	3656
31.99 GB	281	230
32 GB	302432	260706
4 GB	68609	59977
40 GB	2294	1828
48 GB	1599	1120
5 GB	425	374
6 GB	672	507
64 GB	151436	131641
64 MB	124	101
8 GB	241560	211267
96 GB	142	81
(blank)	14630	12090
Grand Total	1289463	1117785

RAM	SUM OF TOTAL ST	AVAILABLE STOCK	TOTAL STOCK PERCENT	AVAILABLE STOCK PERCENTAGE
1 GB	1444	1235	1.47%	1.45%
12 GB	9952	8376	10.16%	9.83%
128 GB	679	545	1%	0.64%
16 GB	387494	335887	395.54%	394.24%
2 GB	3286	2966	3.35%	3.48%
20 GB	97967	85198	411.22%	409.64%

ram

1GB

12GB

128GB

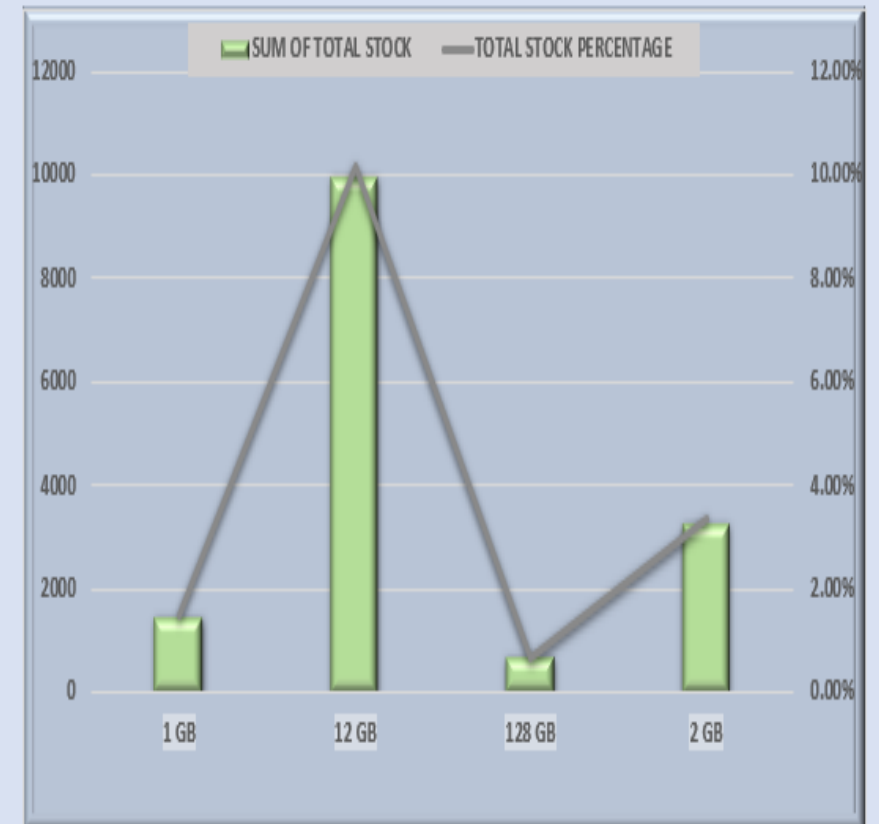
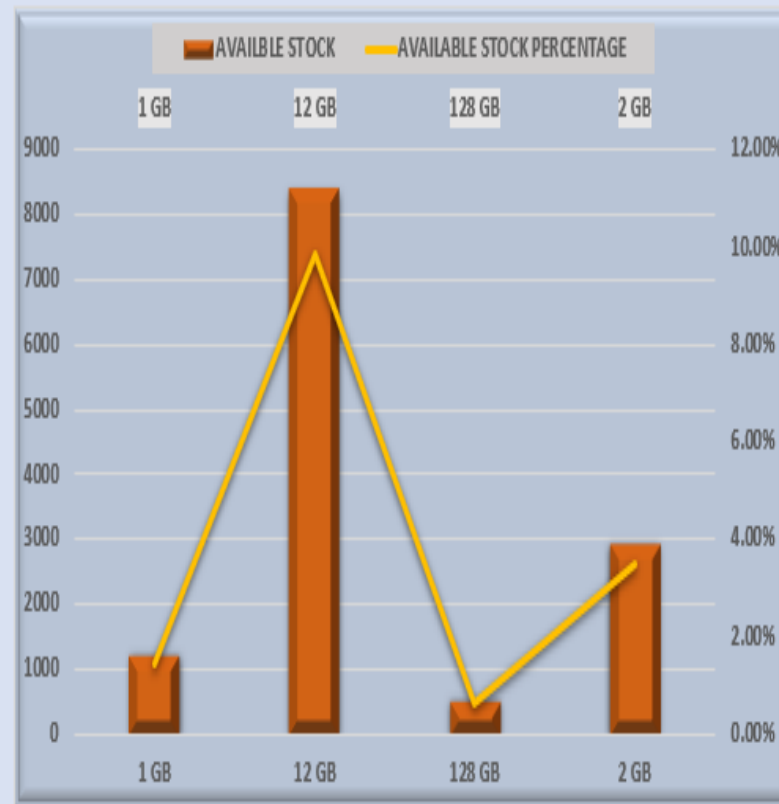
16GB

2GB

20GB

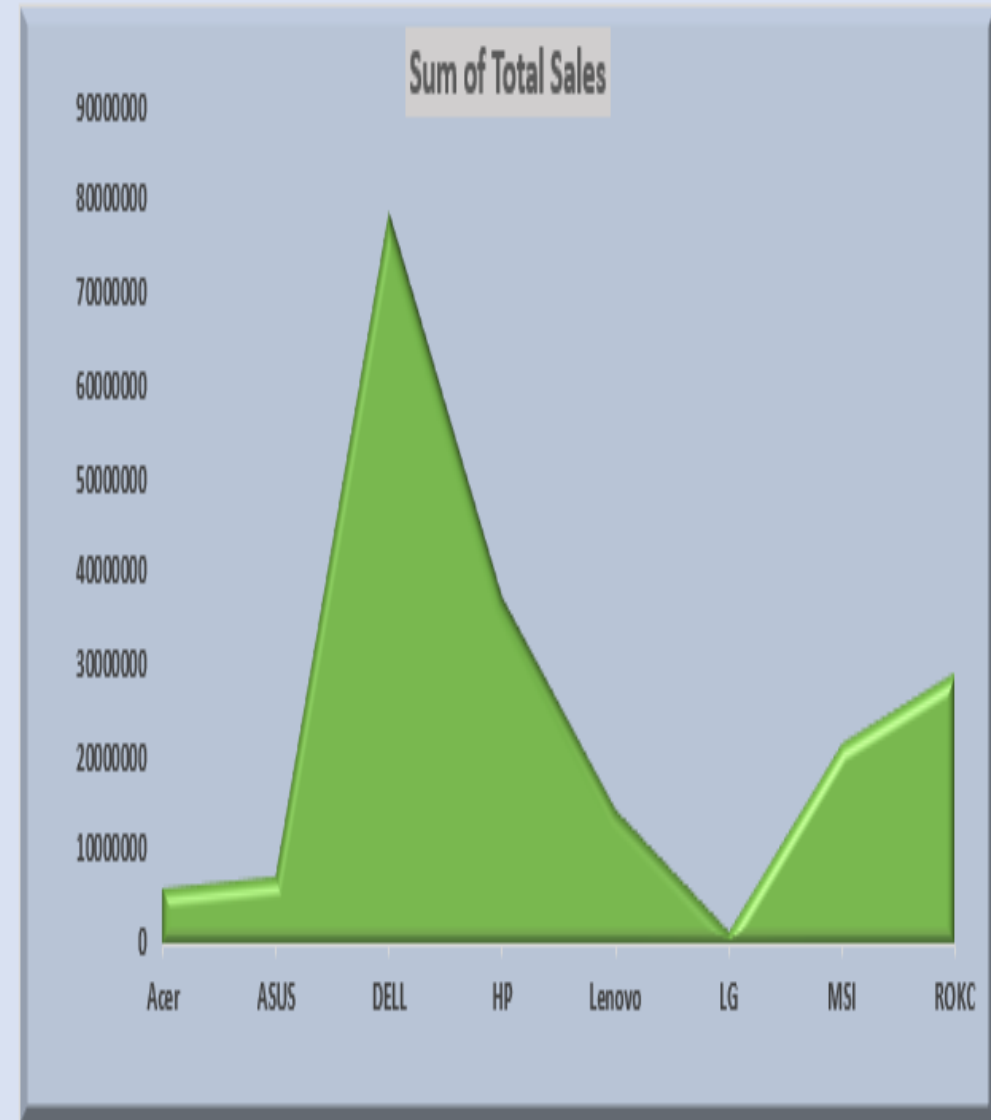
24GB

31.99GB



Row Labels	Sum of Total Sales
Acer	\$ 63,51,854.80
ASUS	\$ 77,31,346.94
DELL	\$ 7,89,06,163.44
HP	\$ 3,74,70,004.30
Lenovo	\$ 1,47,29,234.55
LG	\$ 16,42,568.44
MSI	\$ 2,20,51,310.66
ROKC	\$ 2,94,31,945.15
Grand Total	\$ 19,83,14,428.28

Row Labels	Sum of Total Sales
Acer	6351854.8
ASUS	7731346.94
DELL	78906163.44
HP	37470004.3
Lenovo	14729234.55
LG	1642568.44
MSI	22051310.66
ROKC	29431945.15



Sum of Total St	Sum of Sale Product (Sum of Total Sales	Sum of available stock
1289463	171678	\$20,50,69,552.04	1117785

TOTAL STOCK	SALES PRODUCT CO	SUM OF TOTAL SALES	TOTAL AVAILEABLE STOCK
1289463	171678	\$20,50,69,552.04	1117785

TOP 3 BRAND ANALYSIS BASED ON PRODUCT COUNT

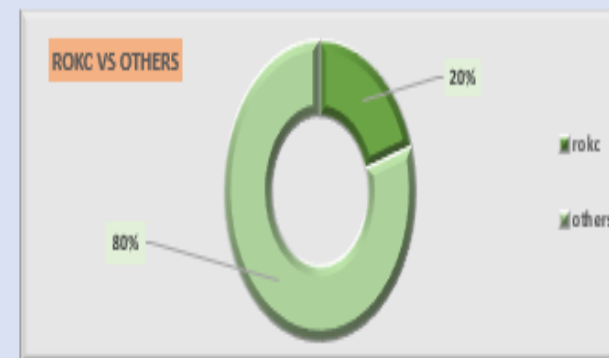
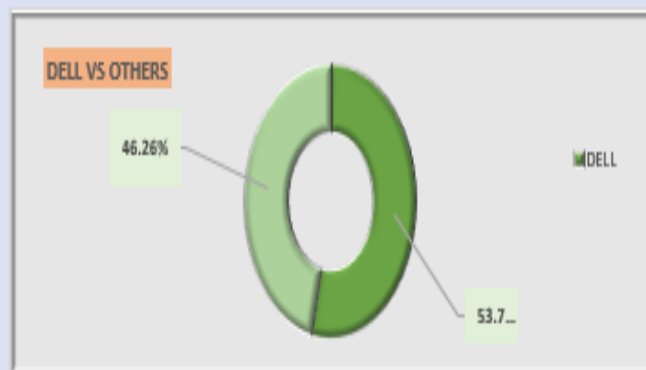
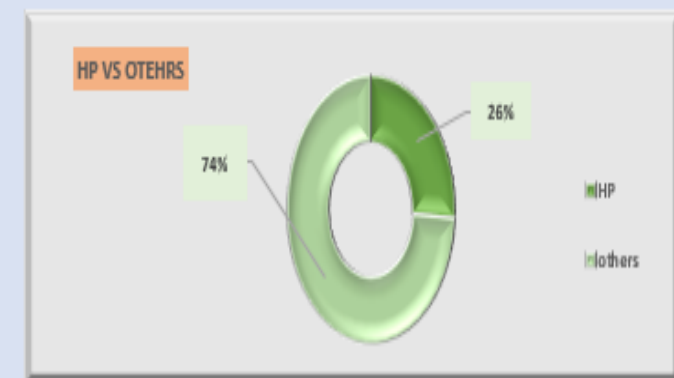
Row Labels	Sum of Sale Product Count
DELL	66210
HP	32079
ROKC	24925
Grand Total	123214



HP VS OTHERS

DELL VS OTHERS

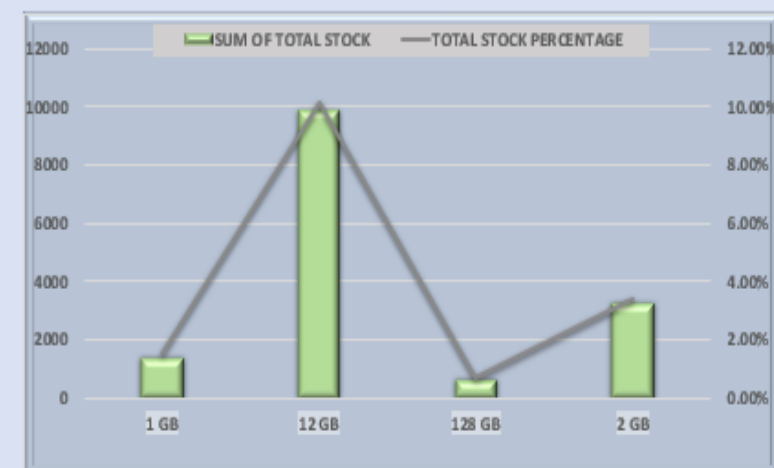
ROKC VS OTHERS



RAM	Sum of Total Stock	Sum of available stock
1 GB	1444	1235
12 GB	3952	8376
128 GB	673	545
16 GB	387434	335887
2 GB	3286	2966
20 GB	97967	85198
24 GB	4437	3656
31.99 GB	281	230
32 GB	302432	260706
4 GB	68609	53977
40 GB	2294	1828
48 GB	1539	1120
5 GB	425	374
6 GB	672	507
64 GB	151436	131641
64 MB	124	101
8 GB	241560	211267
96 GB	142	81
(blank)	14630	12030
Grand Total	1289463	1117785

RAM	SUM OF TOTAL	AVAILABLE STOCK	TOTAL STOCK PERCE	AVAILABLE STOCK PERCENTAGE
1 GB	1444	1235	1.47%	1.45%
12 GB	3952	8376	10.16%	9.83%
128 GB	673	545	1%	0.64%
16 GB	387434	335887	395.54%	394.24%
2 GB	3286	2966	3.35%	3.48%
20 GB	97967	85198	411.22%	409.64%

ram



Row Labels	Sum of Total Sales
Acer	\$ 63,51,854.80
ASUS	\$ 77,31,346.94
DELL	\$ 7,89,06,163.44
HP	\$ 3,74,70,004.30
Lenovo	\$ 1,47,29,234.55
LG	\$ 16,42,568.44
MSI	\$ 2,20,51,310.66
ROKC	\$ 2,94,31,945.15
Grand Total	\$ 19,83,14,428.28

