

US POPULATION GROWTH FROM 1974 TO 2014

Overview of Population trends

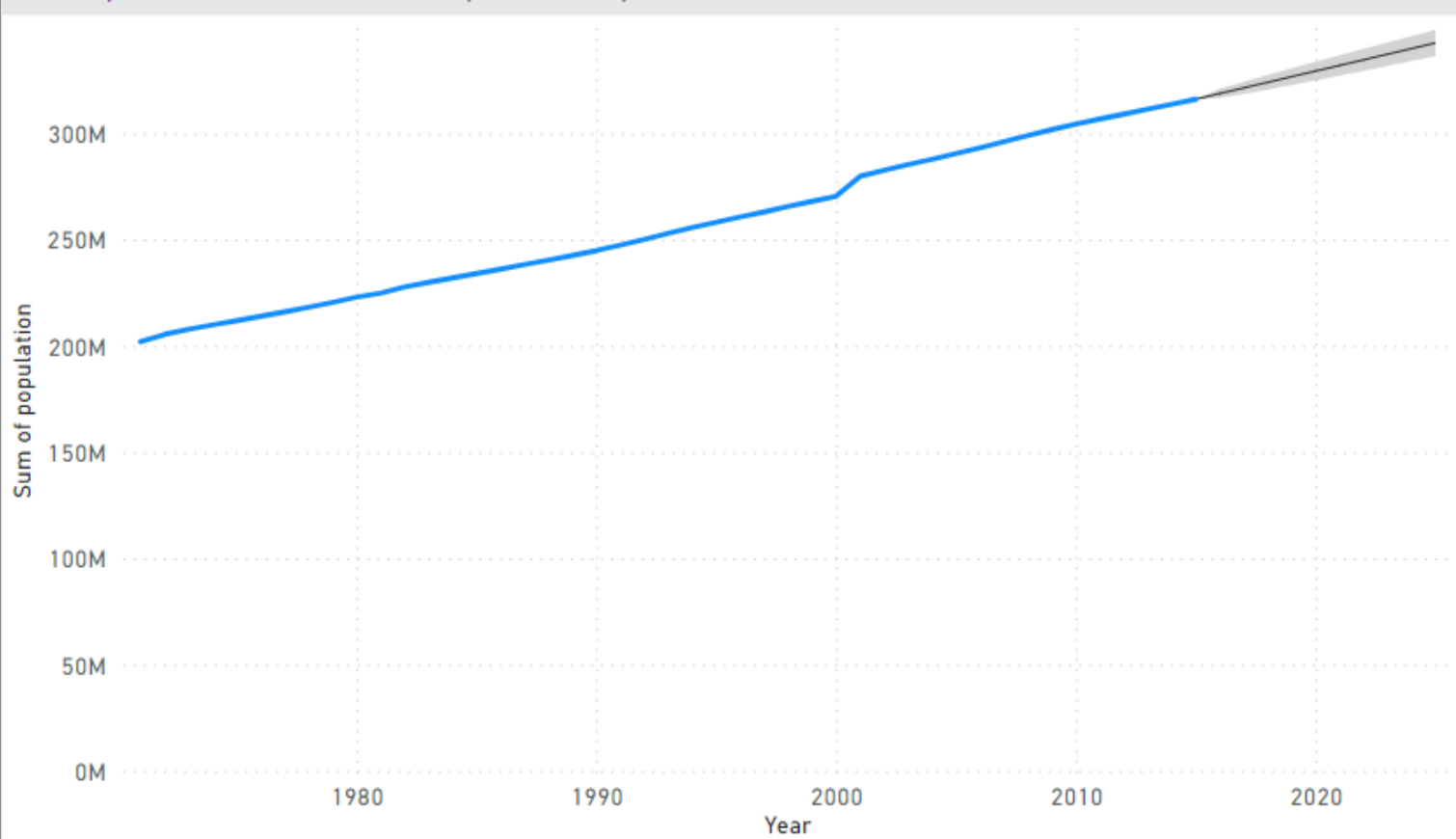
Population

12bn

Overall growth

156.49%

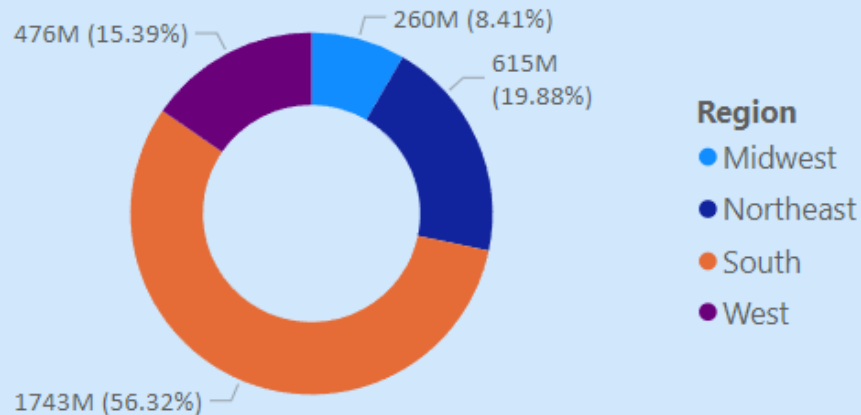
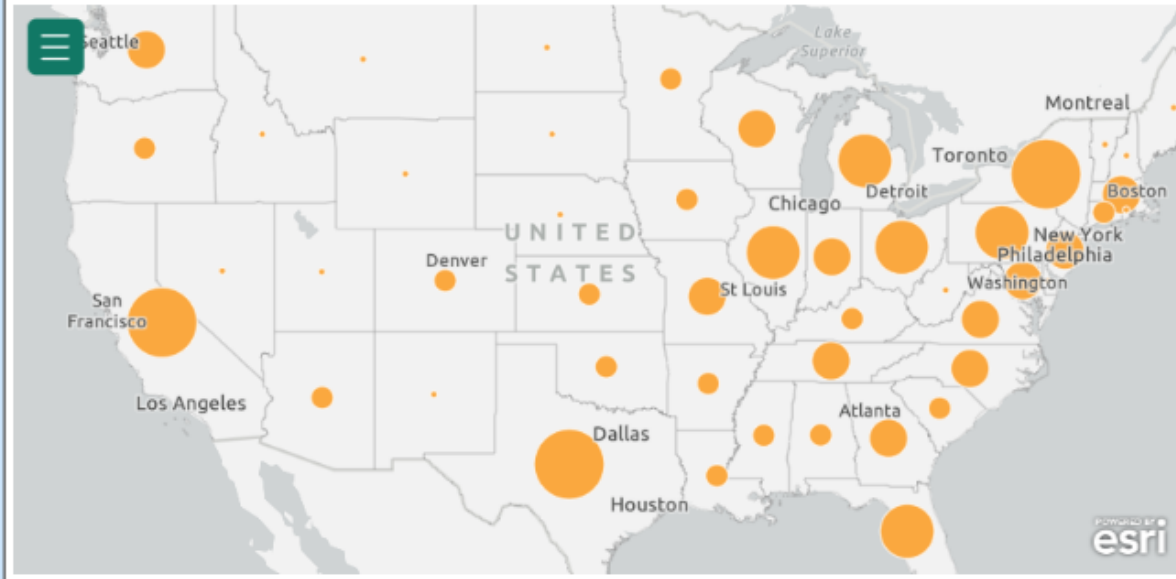
U.S. Population Trend Over Time (1970-2014)



This section presents an overarching view of the United States' population dynamics from 1970 to 2014

Geographic Analysis

Sum of population by State



1970

2014



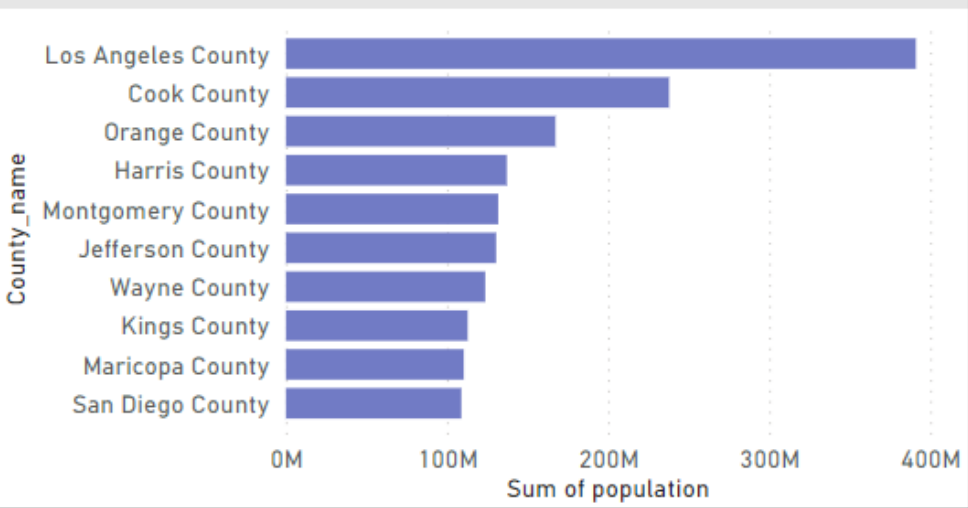
Important States

Non Important States

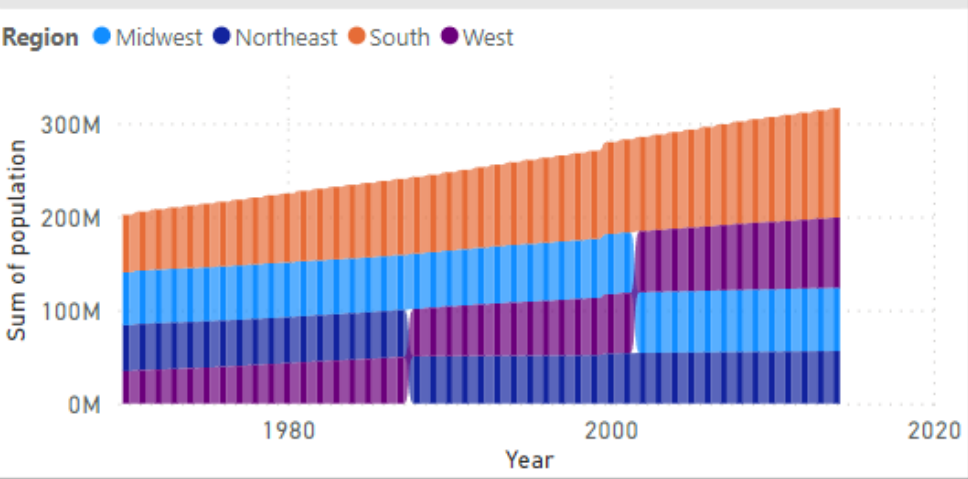
geographic patterns of population growth and distribution across various regions in the United States

Comparative and Contribution Analysis

Top 20 Population by County



Population by Region



county_name	first population	recent population	Growth %
Abbeville County	21112	24965	118.25%
Acadia Parish	52109	62486	119.91%
Accomack County	29004	33021	113.85%
Ada County	112230	426236	379.79%
Adair County	60137	74446	123.79%
Adams County	461540	825048	178.76%
Addison County	24266	37009	152.51%
Aiken County	91023	164753	181.00%
Aitkin County	11403	15771	138.31%
Alachua County	104764	256380	244.72%
Alamance County	96502	155792	161.44%
Alameda County	1071446	1610921	150.35%
Alamosa County	11422	16177	141.63%
Albany County	313173	345982	110.48%
Albemarle County	37780	104489	276.57%
Alcona County	7113	10454	146.97%
Alcorn County	27179	37380	137.53%
Alexander County	31481	44884	142.57%
Alexandria city	110927	150575	135.74%
Alfalfa County	7224	5790	80.15%
Alger County	8568	9459	110.40%
Total	201984592	316081392	156.49%

State	1971	1972	1973	1974	1975	1976	1977	1978	1979	1980	1981	1982	1983	1984	1985	1986	1987	1988	1989	1990	1991
Alabama	1.55%	1.23%	1.14%	1.30%	1.47%	1.53%	1.21%	1.36%	0.92%	0.64%	0.63%	0.17%	0.23%	0.45%	0.52%	0.48%	0.59%	0.21%	0.16%	0.45%	1.05%
Alaska	4.80%	3.52%	2.01%	3.17%	7.96%	6.36%	1.28%	1.37%	0.48%	-0.93%	4.21%	7.56%	8.80%	5.35%	3.75%	2.38%	-1.20%	0.37%	0.66%	0.80%	3.14%
Arizona	6.80%	5.94%	5.80%	4.66%	2.78%	2.69%	3.38%	3.73%	4.79%	2.95%	3.44%	2.84%	2.74%	3.31%	3.80%	3.92%	3.89%	2.85%	2.46%	1.57%	2.27%
Arkansas	2.54%	2.34%	1.99%	2.03%	2.78%	0.46%	1.79%	1.54%	1.23%	0.77%	0.30%	0.05%	0.50%	0.61%	0.31%	0.21%	0.44%	0.01%	0.16%	0.34%	0.69%
California	1.87%	1.18%	1.37%	1.46%	1.72%	1.85%	1.89%	2.19%	1.82%	1.77%	2.61%	2.20%	2.18%	1.91%	2.31%	2.50%	2.49%	2.47%	2.65%	2.51%	1.55%
Colorado	4.23%	4.42%	3.79%	1.82%	1.77%	1.77%	2.44%	2.63%	2.99%	1.40%	3.05%	2.81%	2.35%	1.16%	1.22%	0.90%	0.71%	0.06%	0.41%	0.86%	1.93%
Connecticut	0.97%	0.26%	-0.01%	0.22%	0.29%	0.04%	0.09%	0.19%	0.17%	0.24%	0.68%	0.33%	0.74%	0.56%	0.66%	0.71%	0.73%	0.76%	0.35%	0.17%	-0.01%
Delaware	3.12%	1.52%	0.92%	0.71%	0.94%	0.70%	0.34%	0.57%	0.12%	-0.76%	0.28%	0.53%	1.05%	1.01%	1.10%	1.50%	1.50%	1.68%	1.64%	1.64%	1.71%
District of Columbia	-0.80%	-0.91%	-1.36%	-1.76%	-1.46%	-1.97%	-2.08%	-1.73%	-2.15%	-2.62%	-0.24%	-0.43%	-0.27%	0.15%	0.18%	0.59%	-0.21%	-1.02%	-0.99%	-3.26%	-1.75%
Florida	5.69%	5.23%	6.09%	5.39%	2.62%	1.92%	2.43%	3.14%	3.90%	2.99%	4.44%	3.09%	2.99%	3.09%	3.12%	3.05%	3.04%	2.68%	2.79%	3.23%	2.14%
Georgia	2.66%	2.07%	2.06%	1.80%	1.28%	1.33%	1.67%	1.43%	1.99%	1.33%	1.93%	1.46%	1.39%	1.86%	2.19%	2.05%	2.04%	1.73%	1.50%	1.49%	1.76%
Hawaii	4.06%	3.30%	2.78%	1.88%	2.05%	2.00%	1.52%	1.43%	2.27%	1.53%	1.40%	1.59%	1.91%	1.50%	1.15%	1.16%	1.54%	1.12%	1.37%	1.65%	1.68%
Idaho	3.60%	3.33%	2.48%	3.31%	2.96%	2.99%	3.10%	3.10%	2.39%	1.23%	1.91%	1.20%	0.84%	0.91%	0.32%	-0.39%	-0.53%	0.07%	0.89%	1.76%	2.67%
Illinois	0.86%	0.47%	0.02%	0.13%	0.28%	0.48%	0.40%	0.25%	-0.10%	0.04%	0.14%	-0.18%	-0.13%	0.03%	-0.11%	-0.11%	0.03%	-0.01%	0.17%	0.33%	0.78%
Indiana	1.05%	0.87%	0.62%	0.40%	0.02%	0.39%	0.63%	0.76%	0.51%	0.29%	-0.18%	-0.23%	-0.32%	0.15%	0.02%	-0.09%	0.35%	0.34%	0.58%	0.57%	0.85%
Iowa	0.95%	0.29%	0.12%	0.17%	0.45%	0.79%	0.35%	0.15%	-0.09%	-0.09%	-0.20%	-0.68%	-0.61%	-0.42%	-1.01%	-1.33%	-0.89%	0.05%	0.08%	0.33%	0.41%
Kansas	-0.14%	0.42%	0.40%	0.12%	0.49%	0.90%	0.81%	0.66%	0.65%	0.70%	0.87%	0.69%	0.60%	0.35%	0.14%	0.21%	0.52%	0.68%	0.44%	0.32%	0.59%
Kentucky	2.41%	1.15%	1.05%	1.38%	1.50%	1.79%	1.25%	1.02%	0.88%	0.46%	0.27%	0.36%	0.30%	0.03%	-0.02%	-0.19%	-0.12%	-0.09%	-0.07%	0.42%	0.60%
Louisiana	1.81%	1.39%	0.72%	0.84%	1.72%	1.68%	1.61%	1.44%	1.61%	1.62%	1.83%	1.62%	0.98%	0.12%	0.17%	-0.03%	-1.42%	-1.27%	-0.84%	-0.79%	0.52%
Maine	2.21%	1.88%	1.13%	1.28%	1.25%	1.57%	1.42%	0.90%	0.85%	0.00%	0.71%	0.32%	0.71%	0.95%	0.63%	0.62%	1.23%	1.63%	1.34%	0.93%	0.34%
Maryland	2.51%	1.46%	0.68%	0.60%	0.57%	0.36%	0.54%	0.40%	0.28%	-0.15%	1.07%	0.49%	0.71%	1.20%	1.10%	1.67%	1.75%	2.02%	1.49%	1.48%	1.22%
Massachusetts	0.87%	0.41%	0.38%	-0.12%	-0.26%	-0.23%	-0.08%	-0.02%	0.06%	-0.16%	0.55%	0.04%	0.49%	0.71%	0.68%	0.37%	0.55%	0.75%	0.59%	0.05%	-0.33%
Michigan	1.01%	0.59%	0.52%	0.41%	-0.02%	0.11%	0.44%	0.49%	0.51%	0.14%	-0.57%	-1.02%	-0.74%	0.02%	0.30%	0.57%	0.65%	0.33%	0.38%	0.62%	0.91%
Minnesota	1.20%	0.38%	0.49%	0.34%	0.70%	0.79%	0.58%	0.63%	0.84%	0.94%	0.88%	0.48%	0.24%	0.39%	0.64%	0.50%	0.71%	1.44%	0.98%	1.13%	0.92%
Total	1.71%	1.17%	0.98%	0.93%	0.98%	0.97%	1.01%	1.07%	1.10%	0.87%	1.26%	0.96%	0.92%	0.87%	0.89%	0.93%	0.89%	0.90%	0.94%	1.07%	1.07%