

PIZZA SALES REPORT

Jn/15 - Dec/15

pizza_category

All

01-01-2015

31-12-2015

Home



Best/Worst sellers

BUSIEST DAYS & TIMES

Orders are highest on
weekends
Friday/Saturday
evenings.

SALES PERFORMANCE

CATEGORY

Classic Category
contribute to
maximum sales &
total orders.

SIZE

Large size pizza
contributes to
maximum sales.

818K

Total Revenue

38.31

Avg Order Value

49574

Total Pizzas sold

21350

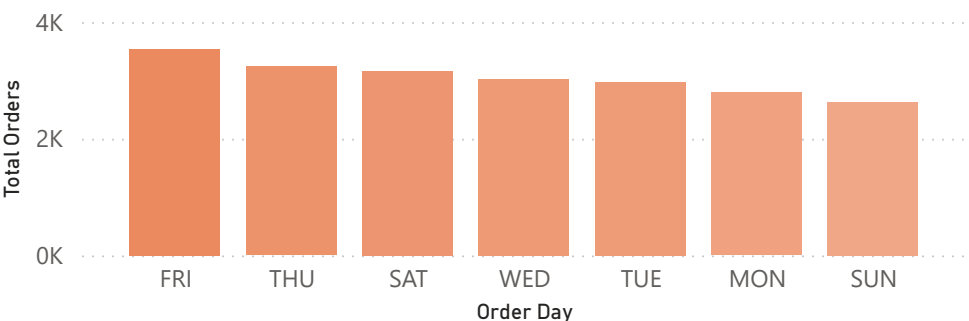
Total Orders

2.32

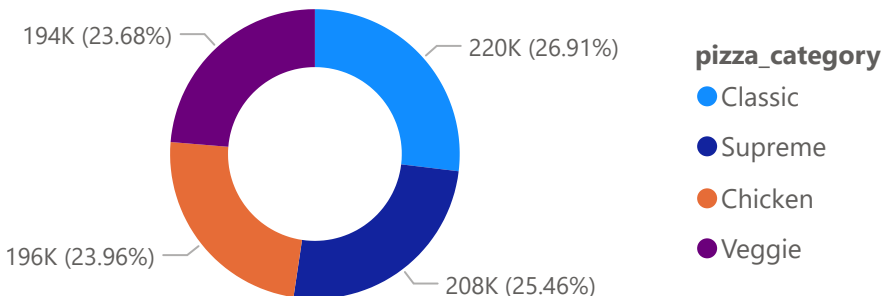
Avg Pizzas Per order

Total Orders by Order Day

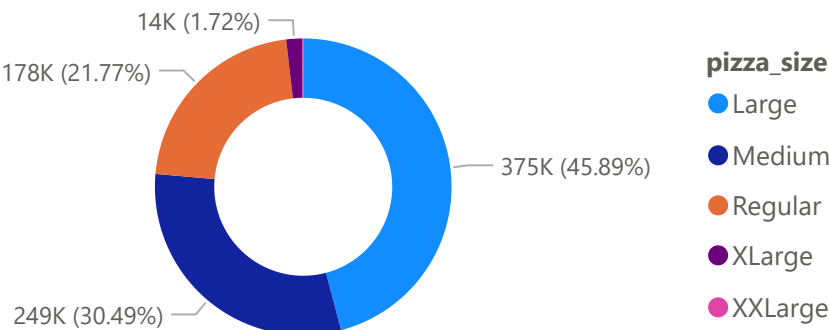
Total Orders 2.62K 3.54K



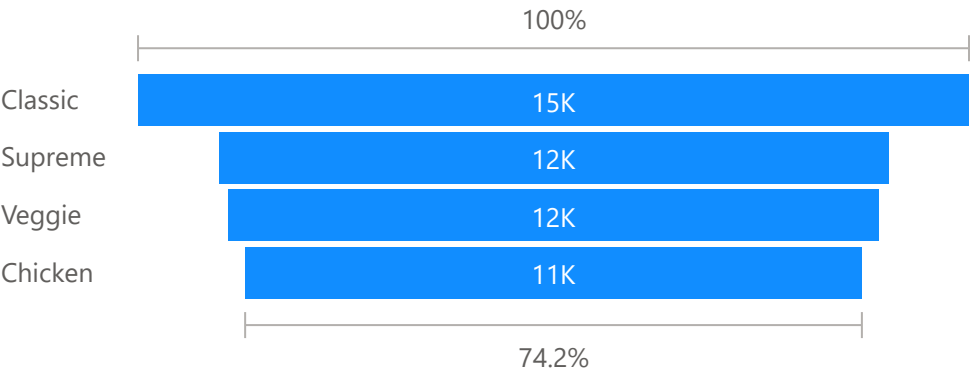
Total Revenue by pizza_category



Total Revenue by pizza_size



Total Pizzas sold by pizza_category



PIZZA SALES REPORT

Jn/15 - Dec/15

pizza_category

All

01-01-2015

31-12-2015

Home

Best/Worst sellers

BUSIEST DAYS & TIMES

Orders are highest on
weekends
Friday/Saturday
evenings.

SALES PERFORMANCE

CATEGORY

Classic Category
contribute to
maximum sales &
total orders.

SIZE

Large size pizza
contributes to
maximum sales.

818K

Total Revenue

38.31

Avg Order Value

49574

Total Pizzas sold

21350

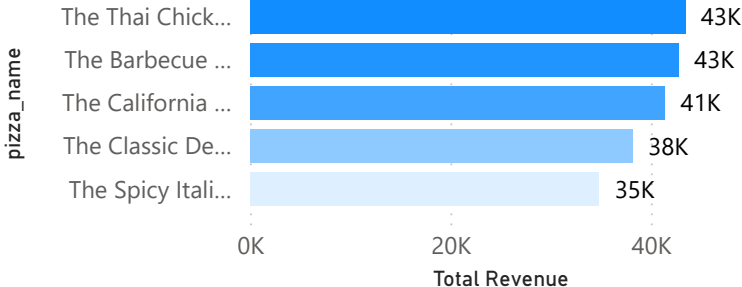
Total Orders

2.32

Avg Pizzas Per order

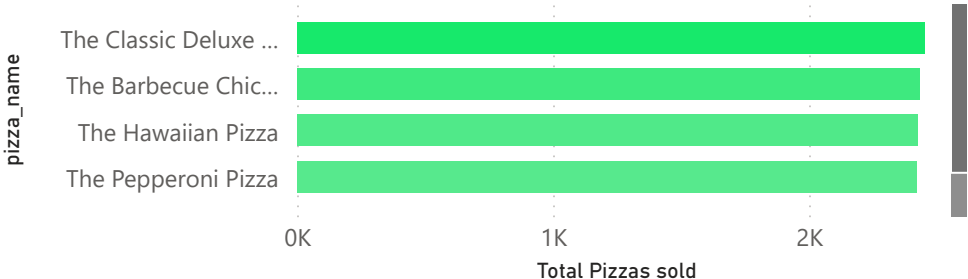
Top 5 Pizzas by Revenue

Total Revenue 34.83K 43.43K



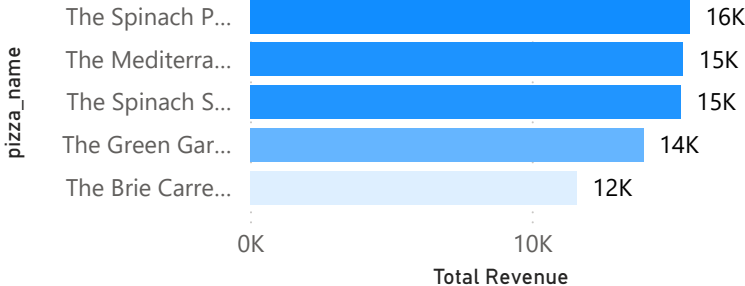
Top 5 Pizzas by Quantity

Total Pizzas sold 2.37K 2.45K



Bottom 5 Pizzas by Revenue

Total Revenue 11.59K 15.6K



Bottom 5 Pizzas by Quantity

Total Pizzas sold 490 961

