

# Blinkit

India's Last Minute App

## FILTER PANEL

### Outlet Location

- ☐ Tier 1
- ☐ Tier 2
- ☐ Tier 3

### Outlet Size

- ☐ High
- ☐ Medium
- ☐ Small

### Item Type

- ☐ Baking Goods
- ☐ Breads
- ☐ Breakfast
- ☐ Canned

\$1.20M

TOTAL SALE



\$141

AVG SALE



8523

NO. OF ITEMS



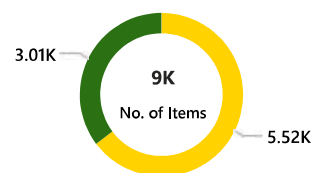
4.0

AVG RATING



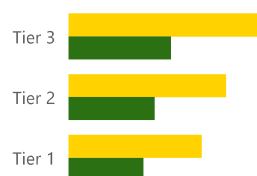
## FAT CONTENT

Low Fat Regular

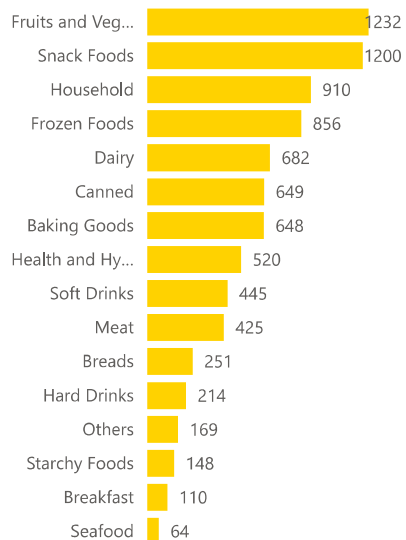


## FAT BY OUTLET

Low Fat Regular



## ITEM TYPE

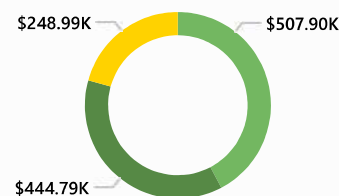


## Sum of Sales by Outlet Establishment Year

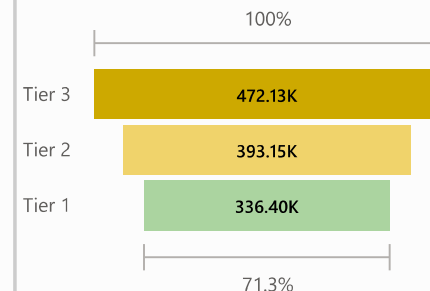


## OUTLET SIZE

Medium Small High



## OUTLET LOCATION



OUTLET TYPE	Total Sale	No. of Items	Avg Sale	Avg Rating	Item Visibility
Grocery Store	\$151.94K	1083	\$140	4.0	0.10
Supermarket Type1	\$787.55K	5577	\$141	4.0	0.06
Supermarket Type2	\$131.48K	928	\$142	4.0	0.06
Supermarket Type3	\$130.71K	935	\$140	4.0	0.06