






Data	Analytics	<
------	-----------	---

 Orders (Sample - Supers...

Search

Tables

- Abc Category
- Abc Customer ID
- Abc Customer Name
- ▼  Location
 -  Country
 -  State
 -  City
 -  Postal Code

📅	Order Date
Abc	Order ID
Abc	Product ID
Abc	Product Name
Abc	Region
#	Row ID
Abc	Segment
📅	Ship Date
Abc	Ship Mode
Abc	Sub-Category
Abc	<i>Measure Names</i>
=#	Avg Sales/Order
#	Discount

Parameters

Abc Primary Region
Abc Secondary Region

Pages

iii Columns

≡ Rows

Measure Names

Filters

Measure Names

Region: Central

Mars

 Automatic



Color


Size

T
Text

[Detail](#)

Tooltip

T Measure Values

Measure Values

AGG(Avg Sales/Ord..

CNT(Orders)

SUM(Discount)

AGG(No of Orders)

AGG(No of Product ..

AGG(No.of Custome..)

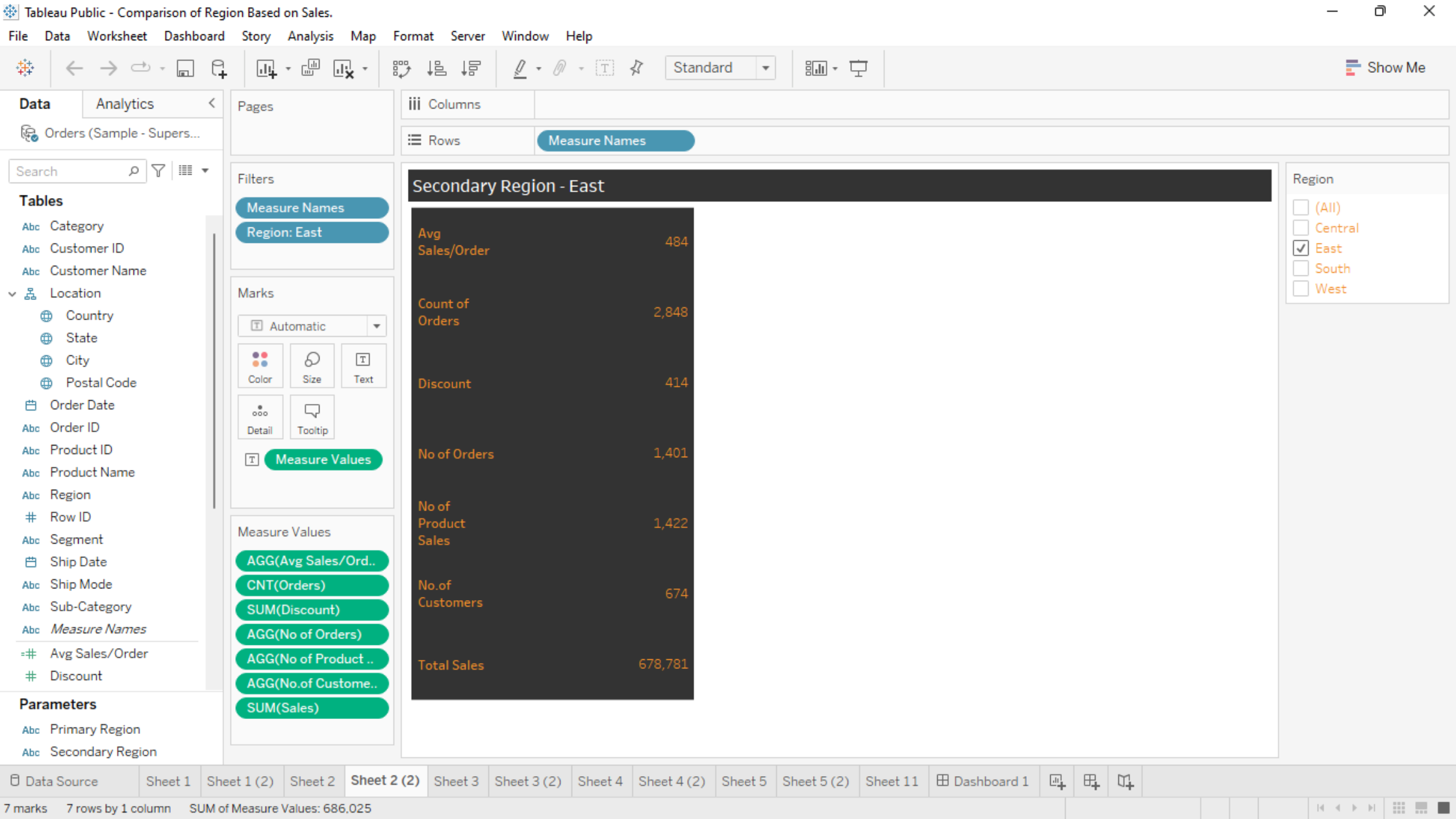
SUM(Sales)

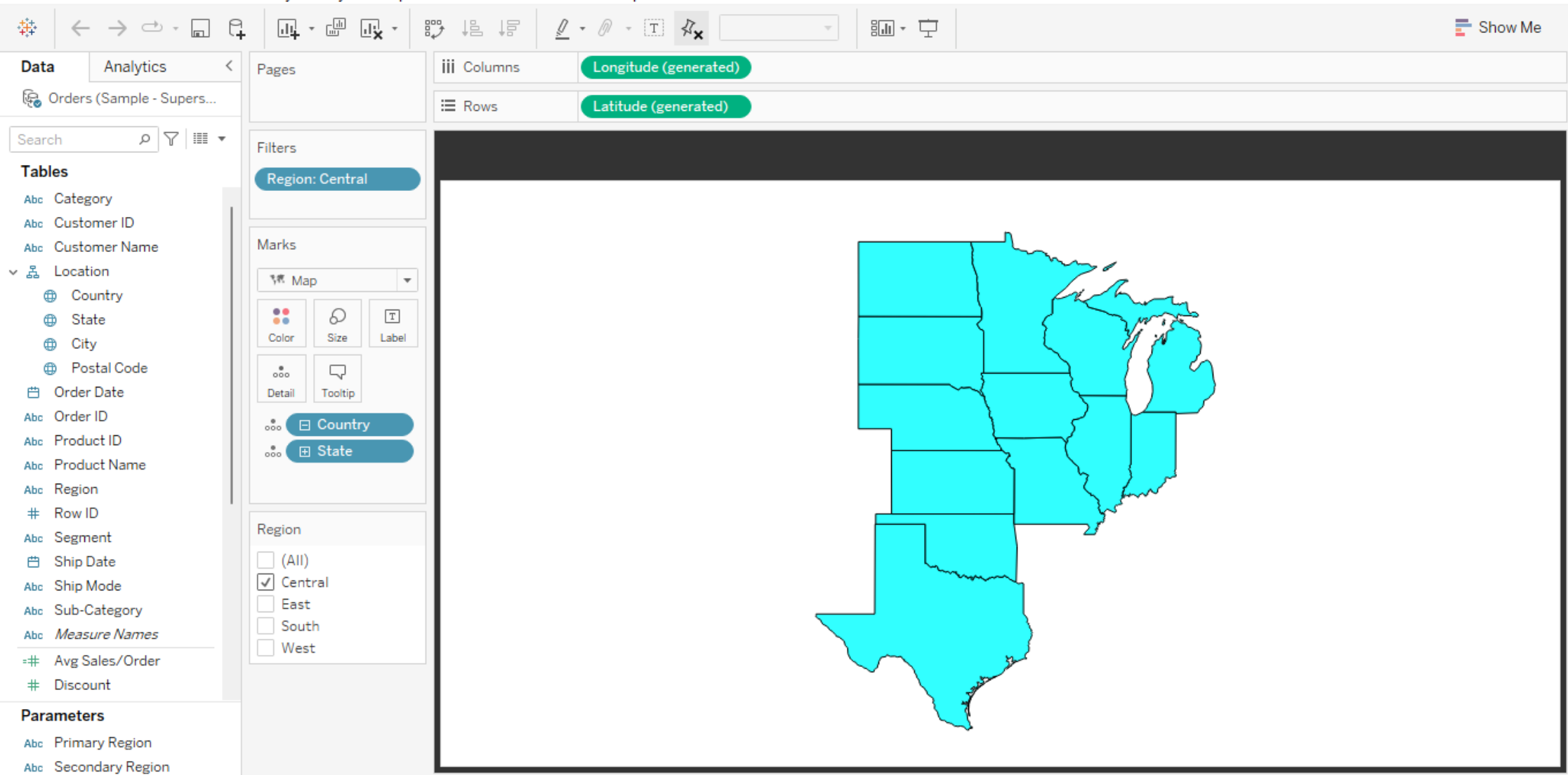
Primary Region - Central

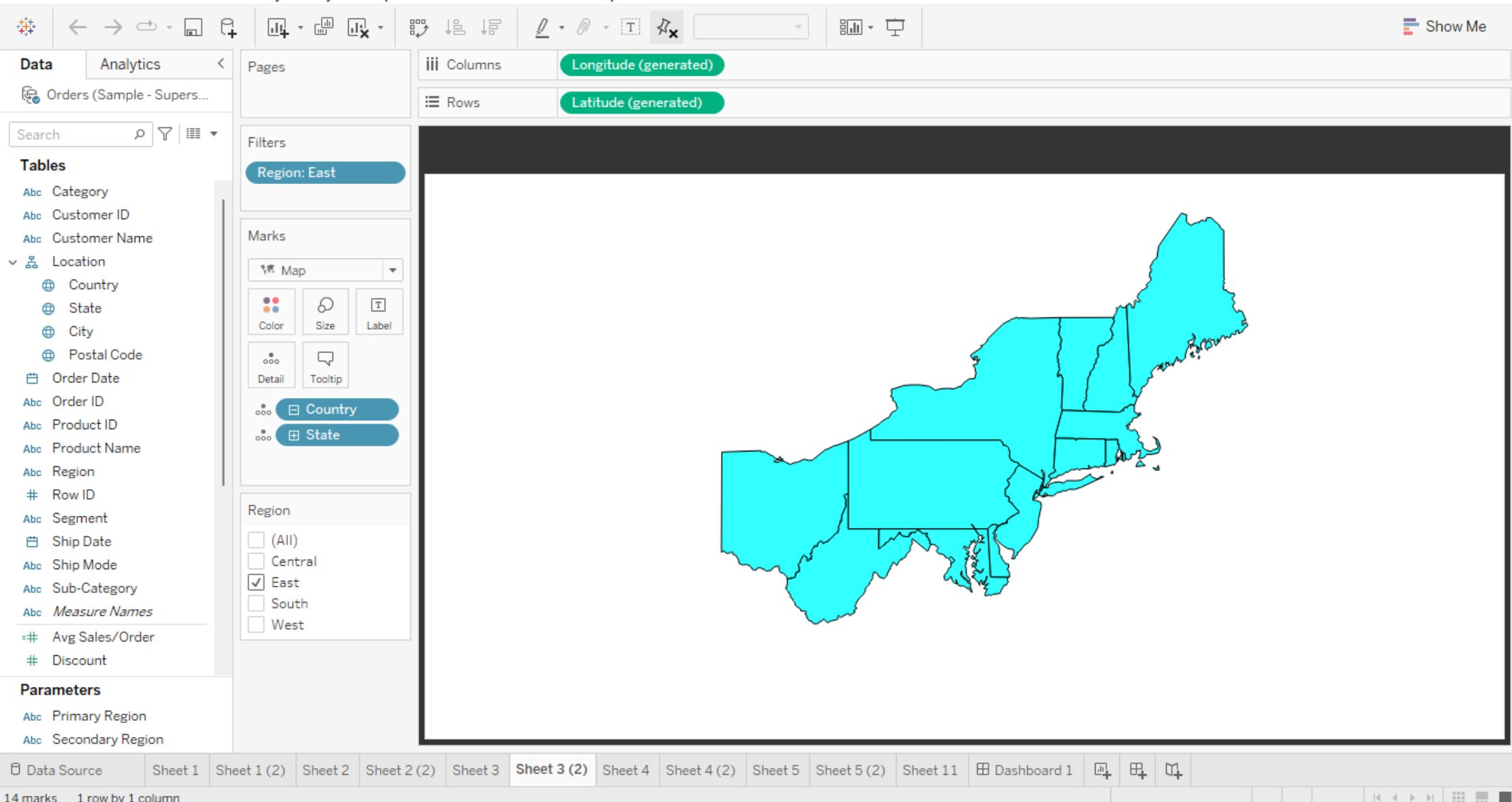
Avg Sales/Order	427
Count of Orders	2,323
Discount	558
No of Orders	1,175
No of Product Sales	1,310
No.of Customers	629
Total Sales	501,240

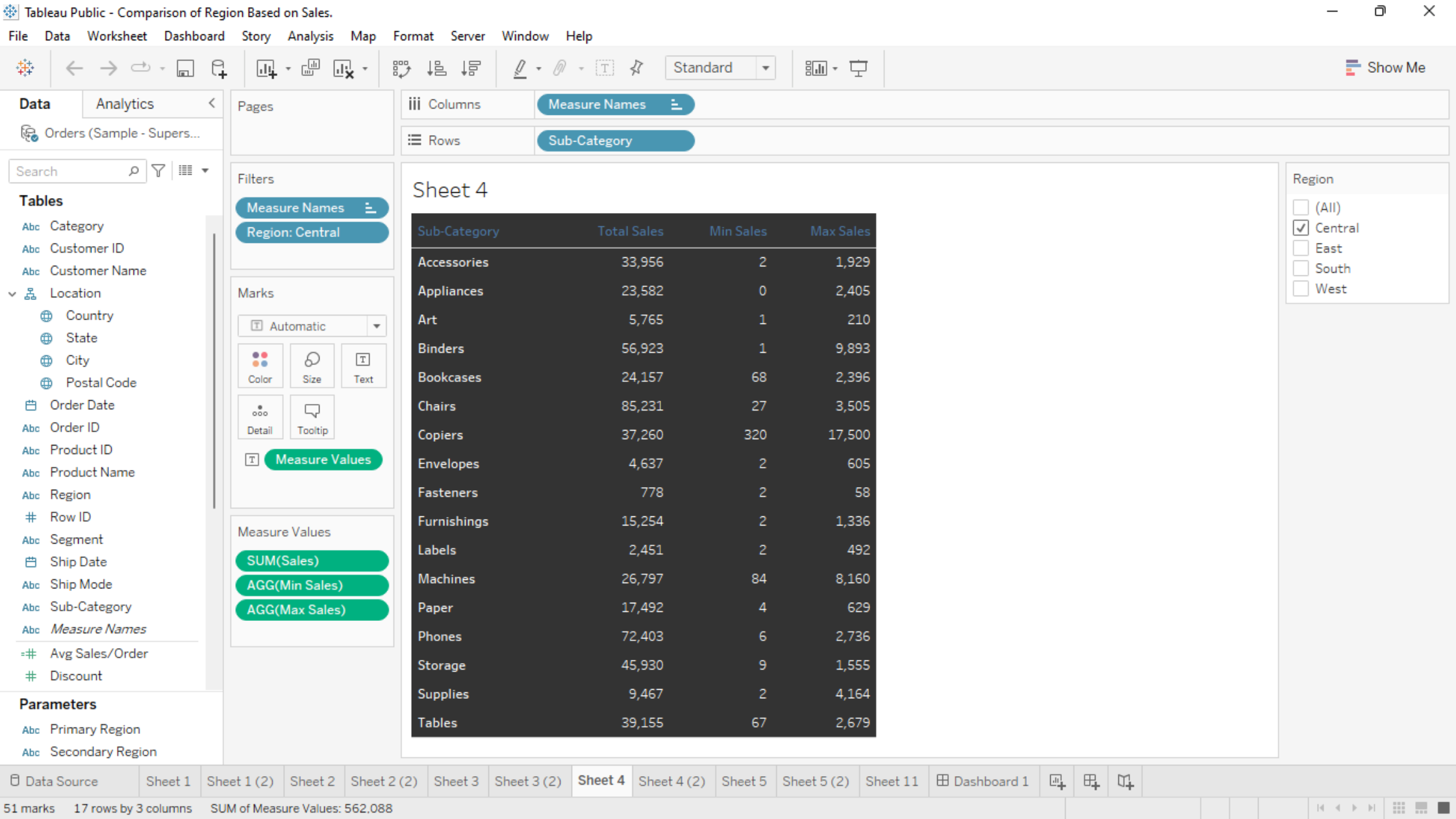
Region

☐ (All)
☒ Central
☐ East
☐ South
☐ West









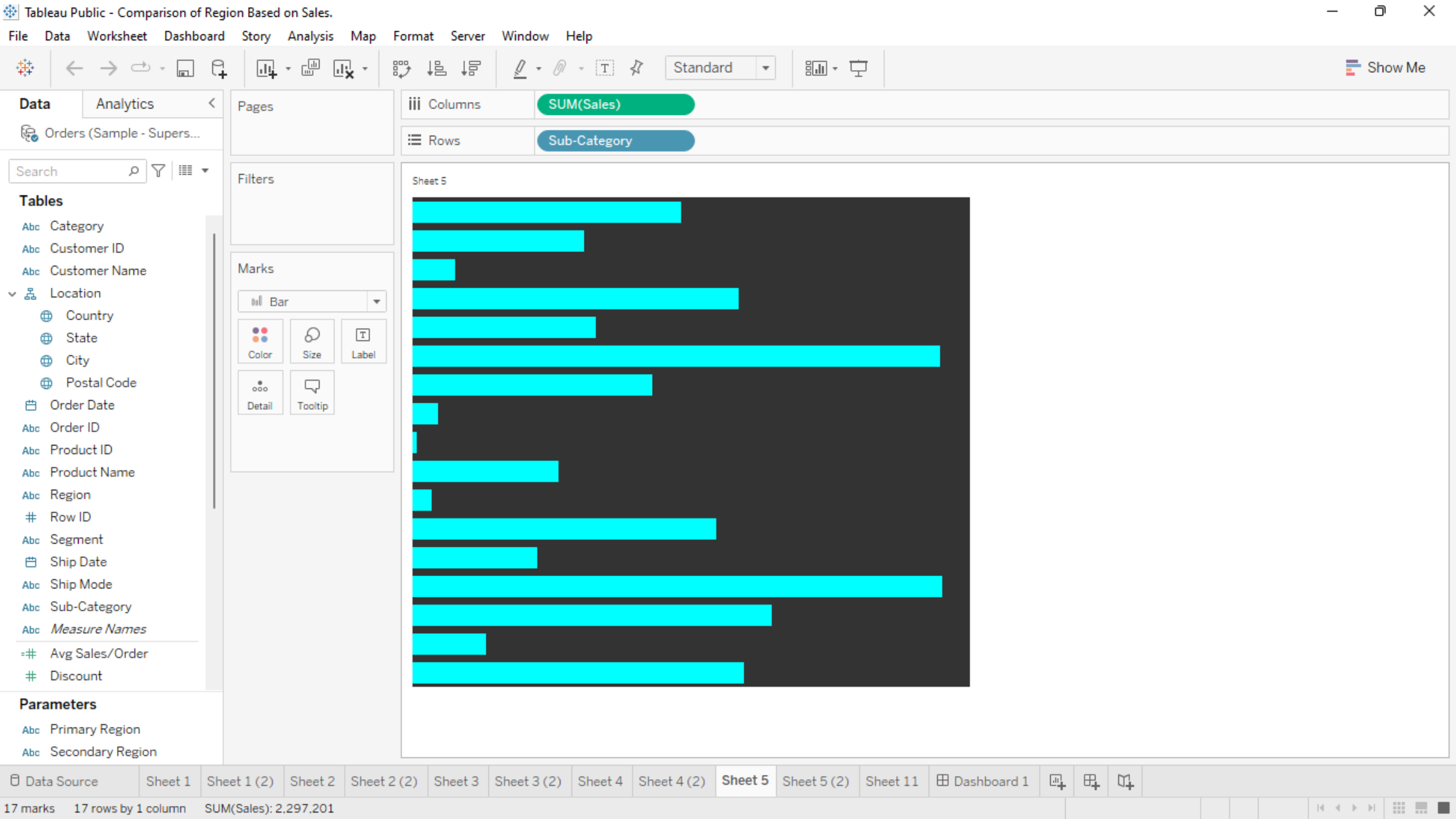


Tableau interface showing a worksheet named "Sheet 11".

Columns: AGG(First Order Date)

Rows: First Order Date

Primary Region: Central

Secondary Region: East

Mark Type: Automatic

Mark Properties: Color, Size, Label, Detail, Tooltip

Left Panel (Data Source):

- Tables
 - Category
 - Customer ID
 - Customer Name
 - Location
 - Country
 - State
 - City
 - Postal Code
 - Order Date
 - Order ID
 - Product ID
 - Product Name
 - Region
 - Row ID
 - Segment
 - Ship Date
 - Ship Mode
 - Sub-Category
 - Measure Names
 - Avg Sales/Order
 - Discount
- Parameters
 - Primary Region
 - Secondary Region

Bottom Panel:

1 mark 1 row by 1 column

Comparison of Region Based on Sales.

Primary Region - Central

Avg Sales/Order	427
Count of Orders	2,323
Discount	558
No of Orders	1,175
No of Product Sales	1,310
No.of Customers	629
Total Sales	501,240

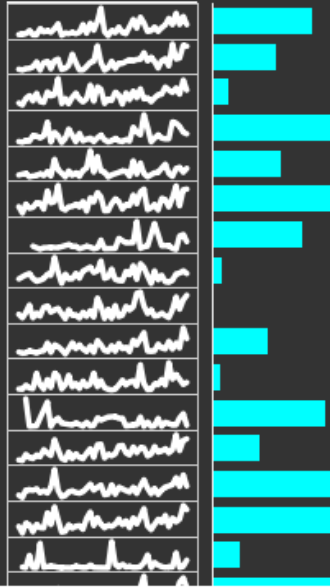


Secondary Region - East

Avg Sales/Order	484
Count of Orders	2,848
Discount	414
No of Orders	1,401
No of Product Sales	1,422
No.of Customers	674
Total Sales	678,781



Sub-Category	Total Sales	Min Sales	Max Sales
Accessories	33,956	2	1,929
Appliances	23,582	0	2,405
Art	5,765	1	210
Binders	56,923	1	9,893
Bookcases	24,157	68	2,396
Chairs	85,231	27	3,505
Copiers	37,260	320	17,500
Envelopes	4,637	2	605
Fasteners	778	2	58
Furnishings	15,254	2	1,336
Labels	2,451	2	492
Machines	26,797	84	8,160
Paper	17,492	4	629
Phones	72,403	6	2,736
Storage	45,930	9	1,555
Supplies	9,467	2	4,164



Sub-Category	Total Sales	Min Sales	Max Sales
Accessories	45,033	3	2,310
Appliances	34,188	2	2,625
Art	7,486	2	289
Binders	53,498	1	4,355
Bookcases	43,819	35	4,405
Chairs	96,261	48	4,416
Copiers	53,219	480	11,200
Envelopes	4,376	2	362
Fasteners	820	1	41
Furnishings	29,071	3	1,049
Labels	2,603	3	122
Machines	66,106	13	9,100
Paper	20,173	3	448
Phones	100,615	3	4,549
Storage	71,613	8	2,934
Supplies	10,760	3	4,664

