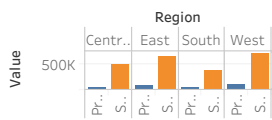


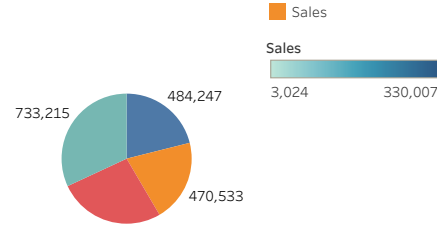
Data Visualisation

Visual report of
superstore data

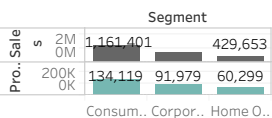
Profit by Region



Yearly Sales Trends



Segment Sales and Profit



Tree Map



Scatter Plot

