

## BANK LOAN REPORT | SUMMARY



Summary

Overview

Details

State :

All

Grade :

All

Good vs Bad Loan :

All

Total Loan Applications

38.6K

MTD 4.3K  
MoM 6.9%

Total Funded Amount

\$435.8M

MTD \$54.0M  
MoM 13.0%

Total Amount Received

\$473.1M

MTD \$58.1M  
MoM 15.8%

Average Interest Rate

12.0%

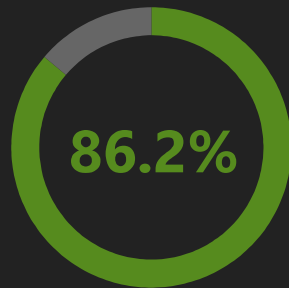
MTD 12.4%  
MoM 3.5%

Average DTI

13.3%

MTD 13.7%  
MoM 2.7%

Good Loan Issued



Good Loan Applications

33.2K

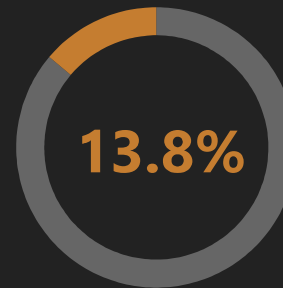
Good Loan Funded Amount

\$370.2M

Good Loan Received Amount

\$435.8M

Bad Loan Issued



Bad Loan Applications

5.3K

Bad Loan Funded Amount

\$65.5M

Bad Loan Received Amount

\$37.3M

### LOAN STATUS

Loan Status	Total Loan Applications	Total Funded Amount	Total Amount Received	MTD Funded Amount	MTD Received Amount	Avg. Interest Rate	Avg. DTI
Fully Paid	32145	\$351,358,350	\$411,586,256	\$41,302,025	\$47,815,851	11.64%	13.17%
Charged Off	5333	\$65,532,225	\$37,284,763	\$8,732,775	\$5,324,211	13.88%	14.00%
Current	1098	\$18,866,500	\$24,199,914	\$3,946,625	\$4,934,318	15.10%	14.72%
Total	38576	\$435,757,075	\$473,070,933	\$53,981,425	\$58,074,380	12.05%	13.33%

# BANK LOAN REPORT | OVERVIEW



Summary

Overview

Details

Select Measure :

Total Amount Recei... ▾

State :

All ▾

Grade :

All ▾

Good vs Bad Loan :

All ▾

Total Loan Applications

38.6K

MTD

4.3K

MoM

6.9%

Total Funded Amount

\$435.8M

MTD

\$54.0M

MoM

13.0%

Total Amount Received

\$473.1M

MTD

\$58.1M

MoM

15.8%

Average Interest Rate

12.0%

MTD

12.4%

MoM

3.5%

Average DTI

13.3%

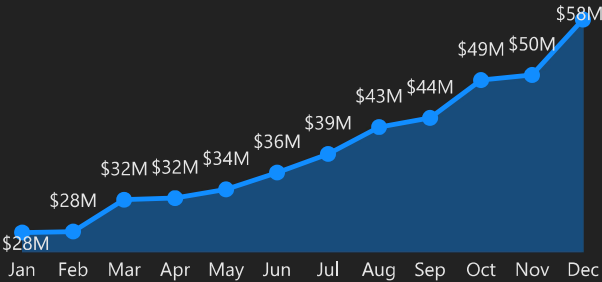
MTD

13.7%

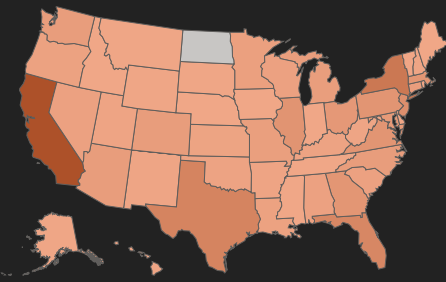
MoM

2.7%

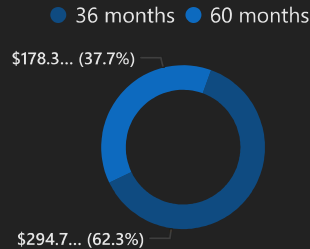
Total Amount Received by Month



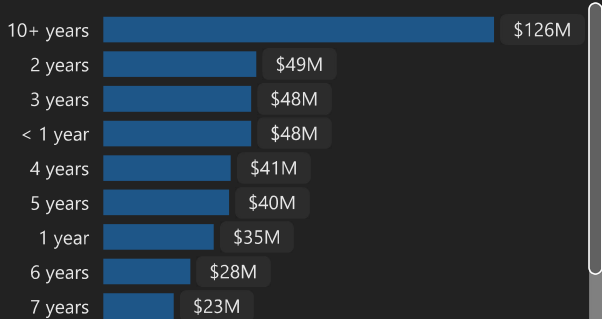
Total Amount Received by State



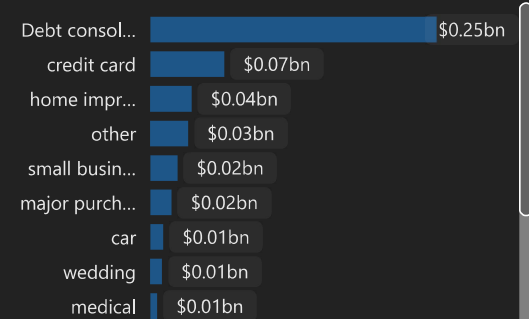
Total Amount Received by Term



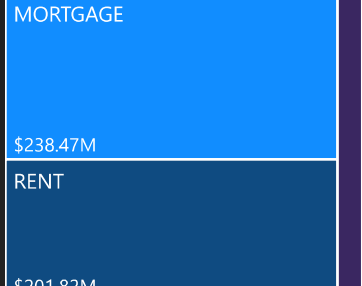
Total Amount Received by Employee Length



Total Amount Received by Purpose



Total Amount Received by Home Ownership



# BANK LOAN REPORT | DETAILS



Total Loan Applications

38.6K

MTD

4.3K

MoM

6.9%

Total Funded Amount

\$435.8M

MTD

\$54.0M

MoM

13.0%

Total Amount Received

\$473.1M

MTD

\$58.1M

MoM

15.8%

Average Interest Rate

12.0%

MTD

12.4%

MoM

3.5%

Average DTI

13.3%

MTD

13.7%

MoM

2.7%

Summary

Overview

Details

State :

All

Grade :

All

Good vs Bad Loan :

All

ID	Purpose	Home Ownership	Grade	Sub Grade	Issued Date	Funded Amount	Interest Rate	Installment	Received Amount
632417	small business	OWN	F	F1	May-11-21	\$35,000	0.20	932.17	\$10,430
653921	renewable_energy	MORTGAGE	D	D5	March-11-21	\$35,000	0.16	851.51	\$39,846
668166	credit card	MORTGAGE	G	G2	February-11-21	\$35,000	0.20	936.66	\$53,494
670409	Debt consolidation	RENT	F	F3	February-11-21	\$35,000	0.19	907.73	\$49,122
672549	credit card	MORTGAGE	E	E3	February-11-21	\$35,000	0.17	872.48	\$52,349
672680	Debt consolidation	OWN	E	E1	February-11-21	\$35,000	0.16	858.59	\$35,479
673070	Debt consolidation	MORTGAGE	E	E4	February-11-21	\$35,000	0.18	879.47	\$3,511
673667	credit card	MORTGAGE	D	D5	February-11-21	\$35,000	0.16	851.51	\$41,509
674426	Debt consolidation	MORTGAGE	F	F1	March-11-21	\$35,000	0.18	893.54	\$53,612
674448	Debt consolidation	MORTGAGE	G	G2	February-11-21	\$35,000	0.20	936.66	\$56,199
674846	home improvement	MORTGAGE	C	C4	February-11-21	\$35,000	0.14	1,192.83	\$41,819
674982	Debt consolidation	MORTGAGE	G	G4	February-11-21	\$35,000	0.21	951.21	\$14,374
675763	home improvement	MORTGAGE	E	E4	February-11-21	\$35,000	0.18	879.47	\$43,703
676268	Debt consolidation	MORTGAGE	C	C1	February-11-21	\$35,000	0.13	1,173.91	\$41,341
676756	Debt consolidation	MORTGAGE	E	E3	February-11-21	\$35,000	0.17	872.48	\$49,760
678088	home improvement	MORTGAGE	E	E4	March-11-21	\$35,000	0.18	879.47	\$41,630
678292	Debt consolidation	MORTGAGE	E	E2	February-11-21	\$35,000	0.17	865.52	\$45,468