

blinkit

India's Last Minute App

FILTER PANEL

Item Type

All

Item Identifier

All

Outlet Location...

All

Outlet Size

All

RESET

1.20M

TOTAL SALES



\$140.99

AVERAGE SALES



9K

NUMBER OF ITEMS



3.92

AVERAGE RATING



Total Sales

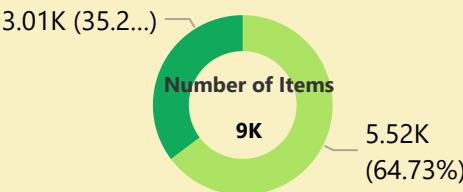
Average Sales

Number of I...

Average Rati...

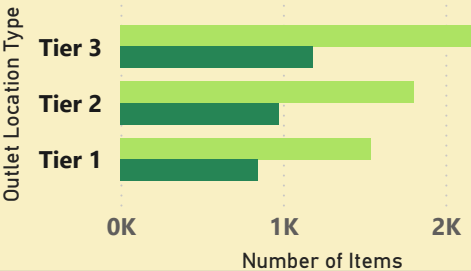
Item Fat Content

Item Fat... Low Fat Regular

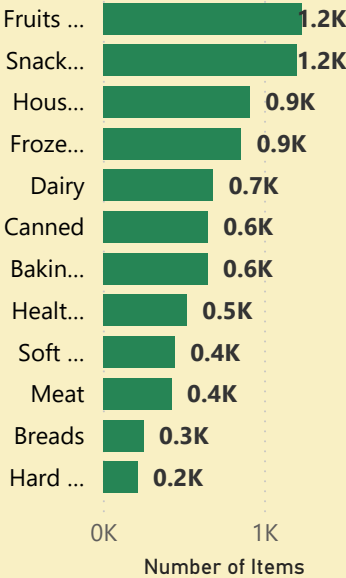


Item Fat Content by Outlet

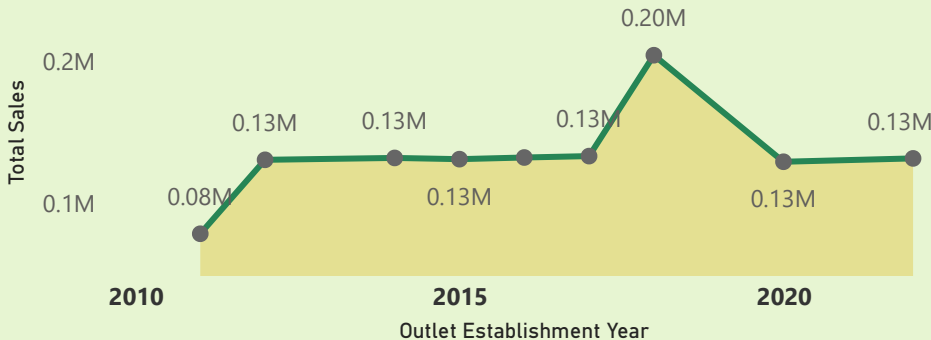
Item Fa... Low Fat Regular



Number of Items by Item Type

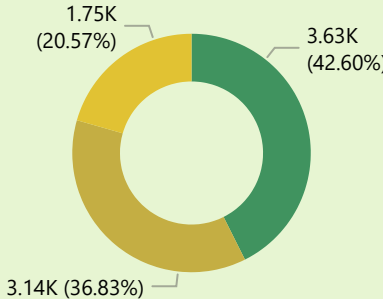


Total Sales by Outlet Establishment Year

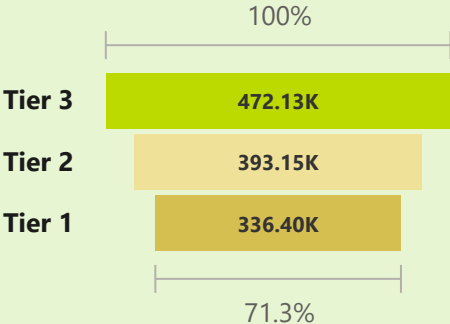


Outlet Size

Outl... Medium Small High



Total Sales by Outlet Location



OUTLET TYPE

Outlet Type	Total Sales	Avg Sales	Avg Rating	No. of Items	Item Visibility
Supermarket Type3	130.71K	\$139.80	3.91	935	54.80
Supermarket Type2	131.48K	\$141.68	3.93	928	56.62
Supermarket Type1	787.55K	\$141.21	3.92	5577	338.65
Grocery Store	151.94K	\$140.29	3.93	1083	113.57