

Credit Card Transaction Report

Q4

806.45M

Q3

734.04M

Q2

715.38M

Q1

710.63M

Revenue

57M

Amount

46M

Total Interest

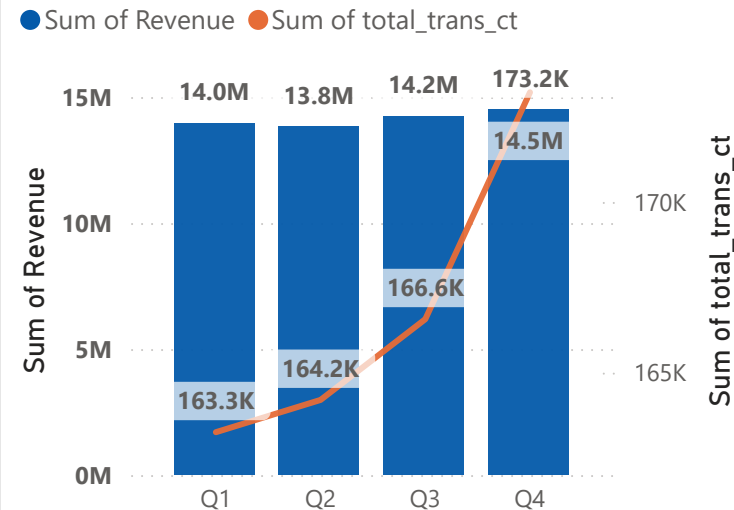
8M

Count

667K

card_category	Sum of Revenue	Sum of total_trans_amt	Sum of interest_earned
Blue	47188612	37840749	6614173
Gold	2533682	2091362	384755
Platinum	1135608	953314	161629
Silver	5659109	4647596	821923
Total	56517011	45533021	7982480

QTR Revenue and total trans count



week_start_date

All

F

M

Gold

Silver

Blue

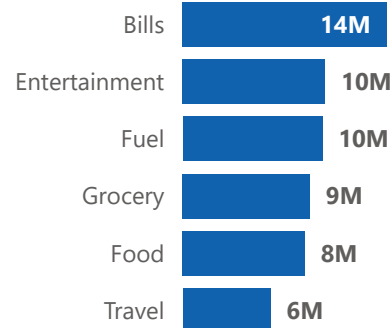
Platinum

Low

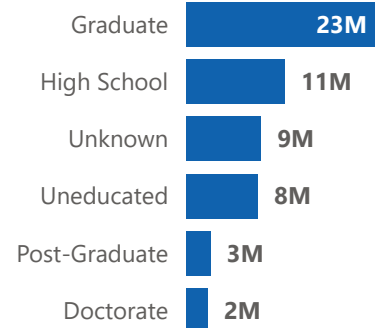
Med

High

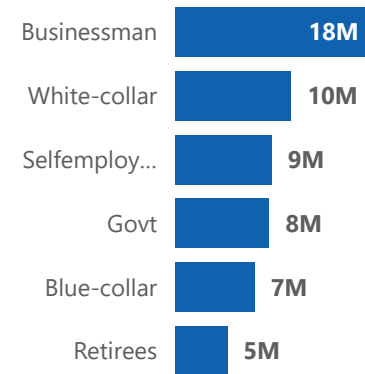
Revenue by Expenditure type



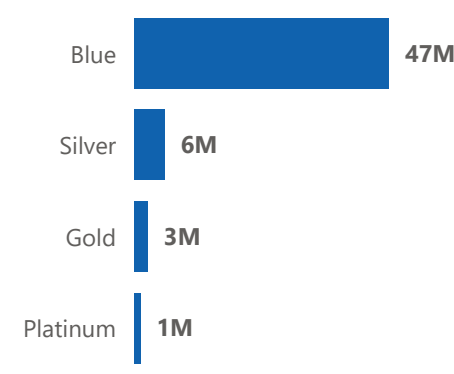
Revenue by Education type



Revenue by Job type



Revenue by Card type



Revenue by Chip Usage

