

Credit Card Customer Report

Q4

Q3

Q2

Q1

Week_Start_Date

All

Revenue

57M

Total Interest

8.0M

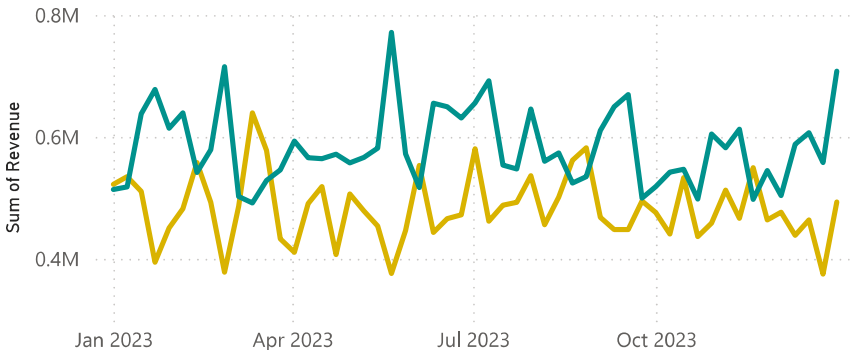
Income

588M

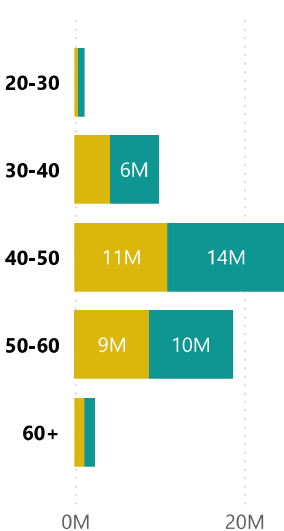
CSS

3.19

Revenue by Week



Age Group



M

31M

F

26M

Gold

Silver

Blue

Platinum

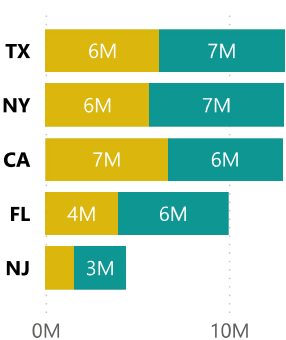
Swipe

Online

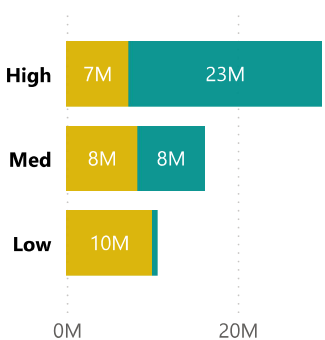
Chip

Customer_Job	Sum of Revenue	Sum of Interest_Earned	Sum of Income
Blue-collar	70,40,606	9,67,751.42	73516911
Businessman	1,76,97,472	25,84,604.01	190350431
Govt	83,35,534	11,82,230.84	90834727
Retirees	46,17,448	6,41,692.22	49619308
Selfemployeed	85,42,826	11,41,510.40	77659931
White-collar	1,02,83,124	14,64,690.92	105618475
Total	5,65,17,011	79,82,479.81	587599783

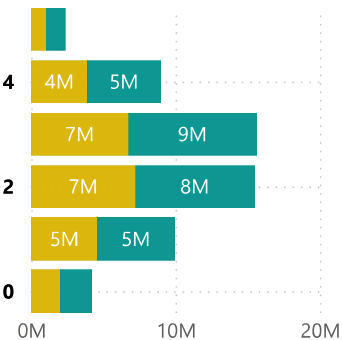
Top 5 States



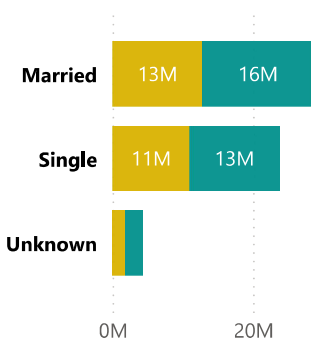
Salary Group



Dependent Count



Marital Status



Education Level

