



## BANK LOAN REPORT | SUMMARY

Total Loan Application

38.6K

MTD

4.3K

MoM

6.9%

Total Funded Amount

\$435.8M

MTD

\$54.0M

MoM

13.0%

Total Amount Received

\$473.1M

MTD

\$58.1M

MoM

15.8%

Average Interest Rate

12.05%

MTD

12.4%

MoM

3.5%

Average DTI

13.33%

MTD

13.7%

MoM

2.7%

Summary

Details

Overview

Purpose

All

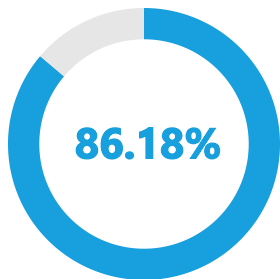
Grade

All

State

All

### Good Loan Issued



Good Loan Application

33.2K

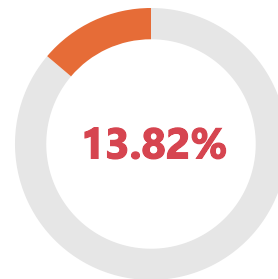
Good Loan Funded Amount

\$370.2M

Good Loan Amount Received

\$435.8M

### Bad Loan Issued



Bad Loan Application

5.3K

Bad Loan Funded Amount

\$65.5M

Bad Loan Amount Received

\$37.3M

### Loan Status

Loan Status	Total Loan Application	Total Funded Amount	Total Amount Received	MTD Total Funded Amount	MTD Total Amount Received	Avg Interest Rate	Avt DTI
Fully Paid	32,145	\$351,358,350	\$411,586,256	\$41,302,025	\$47,815,851	11.64%	13.17%
Current	1,098	\$18,866,500	\$24,199,914	\$3,946,625	\$4,934,318	15.10%	14.72%
Charged Off	5,333	\$65,532,225	\$37,284,763	\$8,732,775	\$5,324,211	13.88%	14.00%
Grand Total	38,576	\$435,757,075	\$473,070,933	\$53,981,425	\$58,074,380	12.05%	13.33%



## BANK LOAN REPORT | DETAILS

Total Loan Application

38.6K

MTD

4.3K

MoM

6.9%

Total Funded Amount

\$435.8M

MTD

\$54.0M

MoM

13.0%

Total Amount Received

\$473.1M

MTD

\$58.1M

MoM

15.8%

Average Interest Rate

12.05%

MTD

12.4%

MoM

3.5%

Average DTI

13.33%

MTD

13.7%

MoM

2.7%

Summary

Details

Overview

Good Vs Bad Loan

All



Grade

All



State

All



Id	Purpose	Grade	Sub Grade	Issue Date	Total Funded Amount	Interest Rate	Installment	Total Amount Received
54734	Debt consolidation	B	B4	Monday, August 09, 2021	\$25,000	0.12	829.10	\$29,330
55742	credit card	B	B5	Saturday, May 08, 2021	\$7,000	0.11	228.22	\$8,216
57245	Debt consolidation	C	C2	Wednesday, March 10, 2021	\$1,200	0.13	40.50	\$1,458
57416	Debt consolidation	C	C3	Tuesday, November 09, 2021	\$10,800	0.14	366.86	\$13,208
58915	Debt consolidation	B	B3	Thursday, April 08, 2021	\$7,500	0.10	162.34	\$5,844
59006	credit card	C	C5	Thursday, September 09, 2021	\$3,000	0.14	102.92	\$3,705
61390	credit card	A	A5	Wednesday, February 10, 2021	\$4,000	0.08	125.13	\$4,452
61419	Debt consolidation	D	D2	Wednesday, February 10, 2021	\$5,600	0.15	194.02	\$6,475
62102	Debt consolidation	B	B1	Saturday, April 10, 2021	\$3,200	0.10	103.08	\$3,414
65426	car	B	B1	Monday, August 09, 2021	\$4,000	0.11	131.22	\$2,755
65640	home improvement	C	C2	Saturday, May 08, 2021	\$5,000	0.11	87.19	\$3,154
66431	Debt consolidation	B	B5	Tuesday, February 09, 2021	\$2,525	0.12	84.12	\$3,028
66749	Debt consolidation	C	C4	Wednesday, December 08, 2021	\$10,625	0.13	360.43	\$12,975
66942	Debt consolidation	B	B4	Tuesday, August 10, 2021	\$2,800	0.11	61.57	\$2,144



BANK LOAN REPORT | OVERVIEW

Total Loan Application

38.6K

MTD

4.3K

MoM

6.9%

Total Funded Amount

\$435.8M

MTD

\$54.0M

MoM

13.0%

Total Amount Received

\$473.1M

MTD

\$58.1M

MoM

15.8%

Average Interest Rate

12.05%

MTD

12.4%

MoM

3.5%

Average DTI

13.33%

MTD

13.7%

MoM

2.7%

Summary

Details

Overview

Select Measure

Total Loan Appli... ▾

Good Vs Bad Loan

All ▾

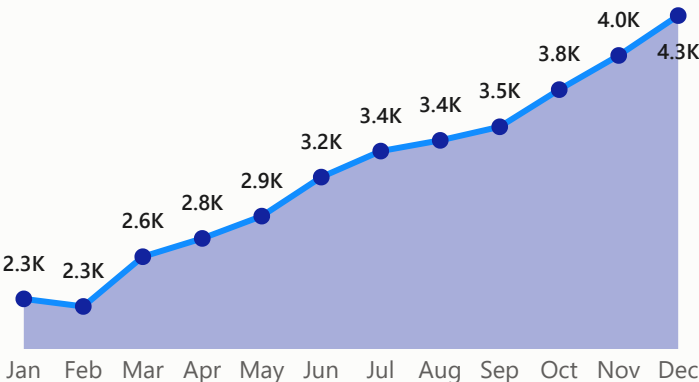
Grade

All ▾

State

All ▾

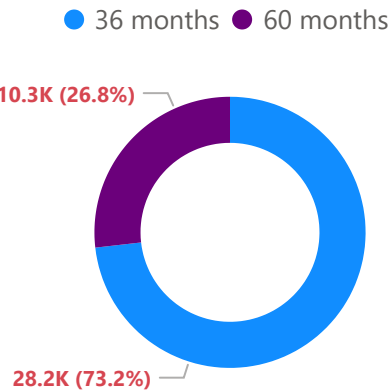
Total Loan Application by Month



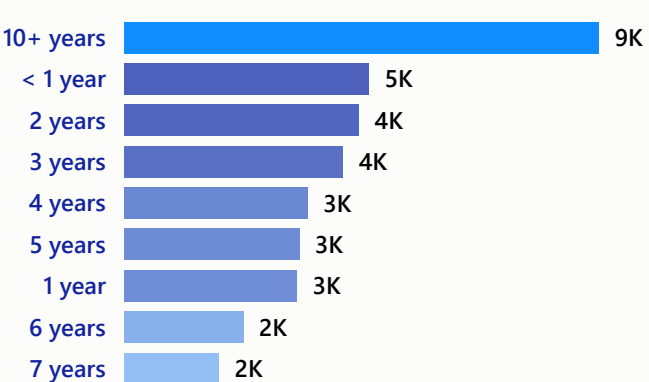
Total Loan Application by State



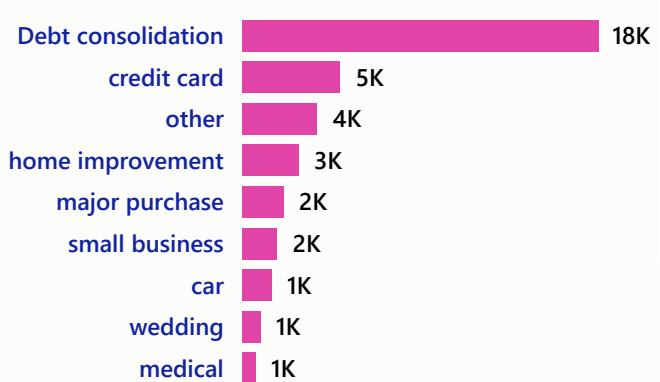
Total Loan Application by Term



Total Loan Application by Employee Length



Total Loan Application by Purpose



Total Loan Application by Home Ownership

