



Overall



Vehicle
Type



Revenue



Cancellati
on



Ratings

DATE

7/1/2024



7/31/2024



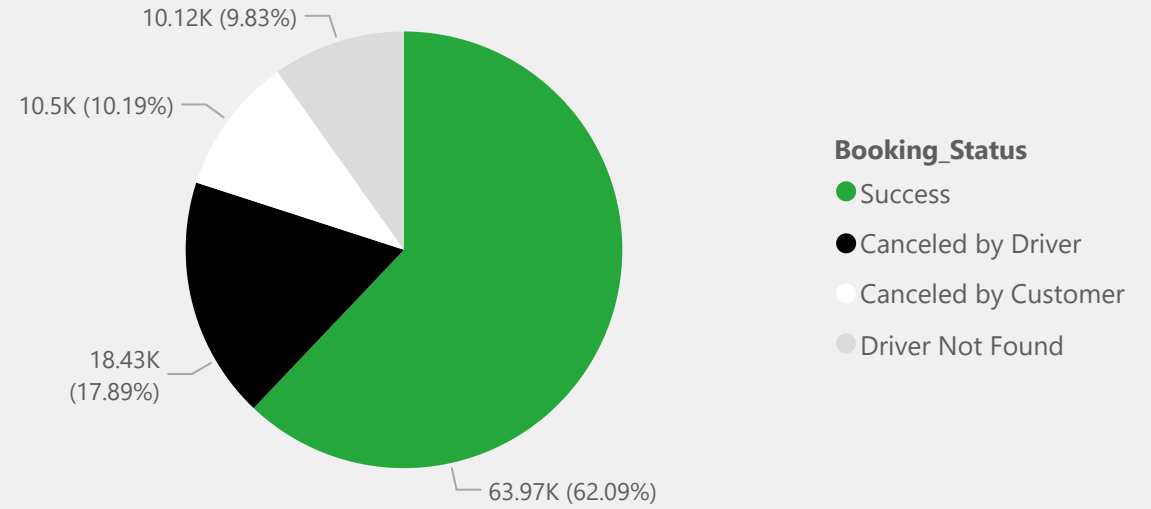
TOTAL BOOKING

103024

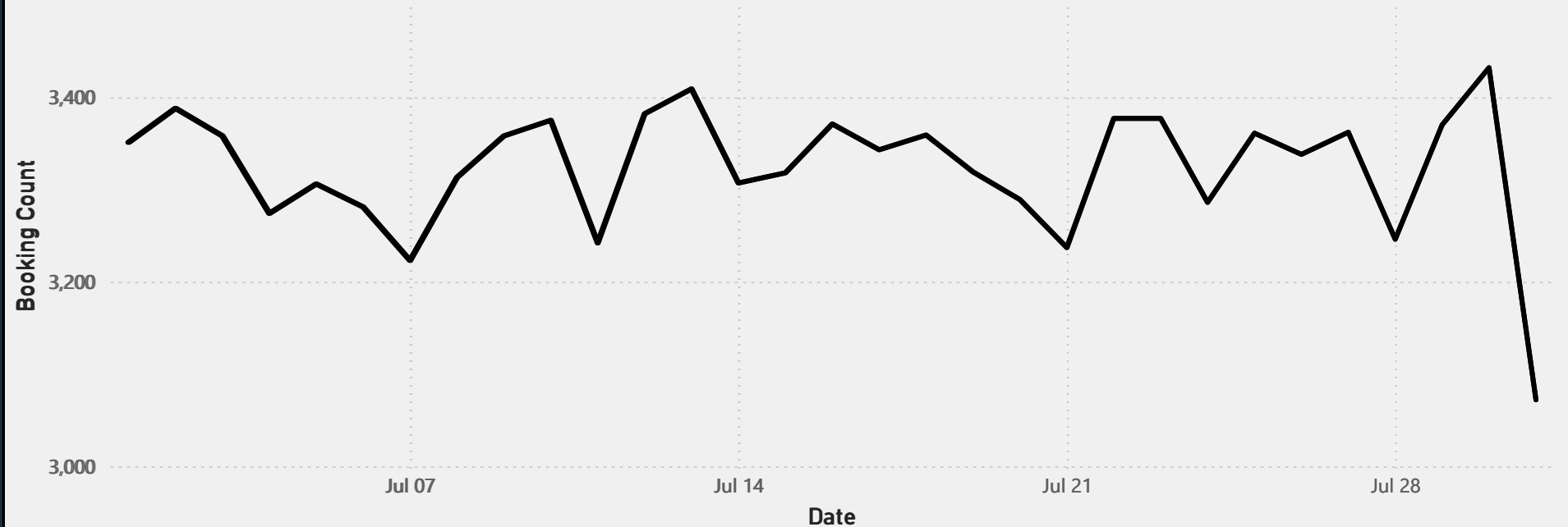
TOTAL BOOKING VALUE

35M

BOOKING STATUS BACKGROUND



RIDE VOLUME OVER TIME





Overall



Vehicle
Type



Revenue



Cancellati
on



Ratings

7/1/2024



7/31/2024



Vehicle Type	Total Booking Value	Success Booking Value	Avg. Distance Travelled	Total Distance Travelled
 Prime Sedan	8.30M	5.22M	25.01	235K
 Prime SUV	7.93M	4.88M	24.88	224K
 Prime Plus	8.05M	5.02M	25.03	227K
 Mini	7.99M	4.89M	24.98	226K
 Auto	8.09M	5.05M	10.04	92K
 Bike	7.99M	4.97M	24.93	228K
 E-Bike	8.18M	5.05M	25.15	231K



Overall



Vehicle
Type



Revenue

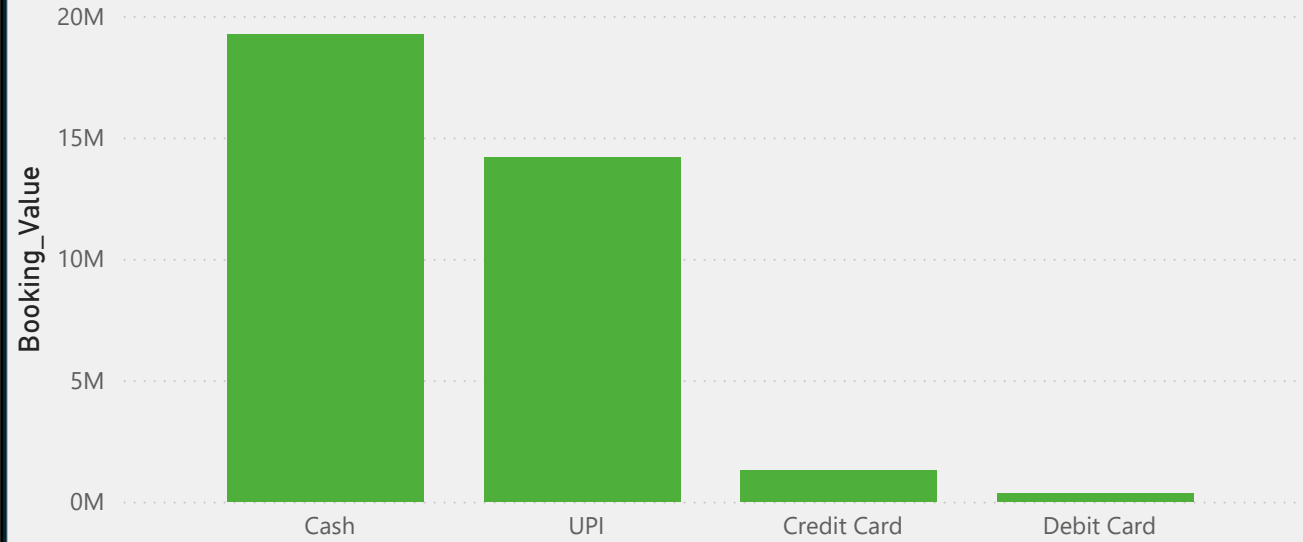


Cancellati
on



Ratings

Revenue by Payment_Method



DATE

7/1/2024



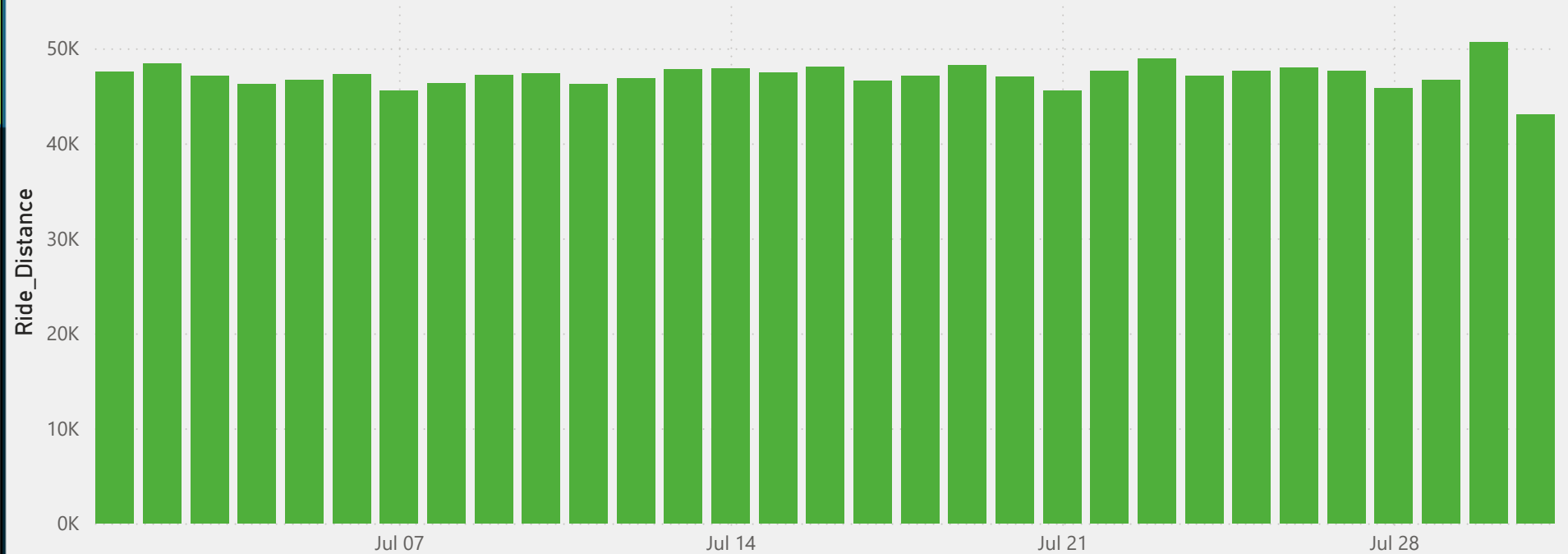
7/31/2024



TOP 5 CUSTOMER

Customer_ID	Sum of Booking_Value
CID308763	6281
CID353074	6110
CID734557	6177
CID785112	8025
CID836942	6019
Total	32612

Revenue by Payment_Method





Overall



Vehicle
Type



Revenue



Cancellati
on



Ratings

DATE

7/1/2024



7/31/2024



TOTAL BOOKING

103024

SUCCEEDED BOOKING

63967

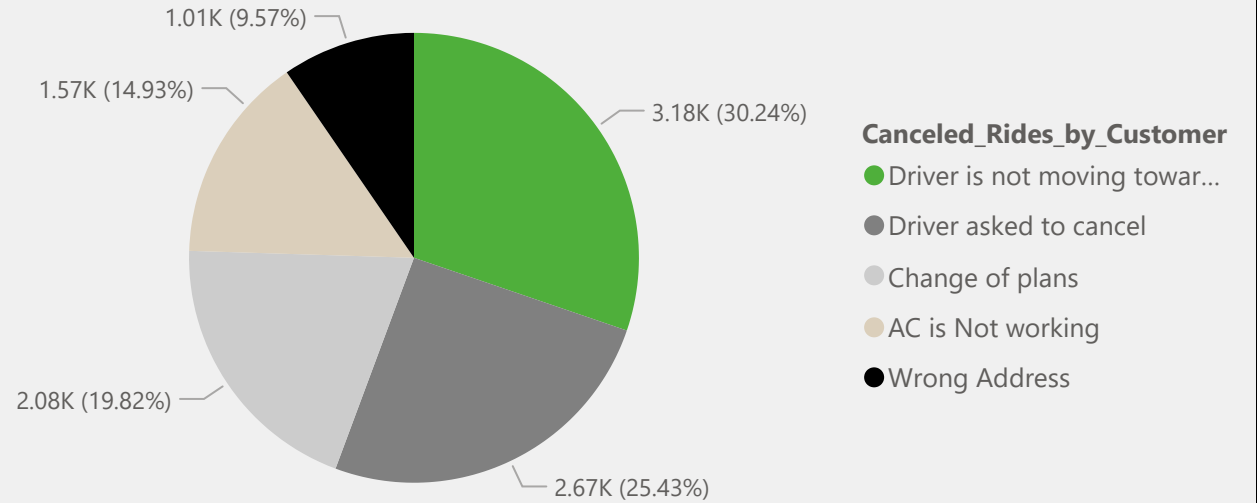
CANCELED BOOKING

28933

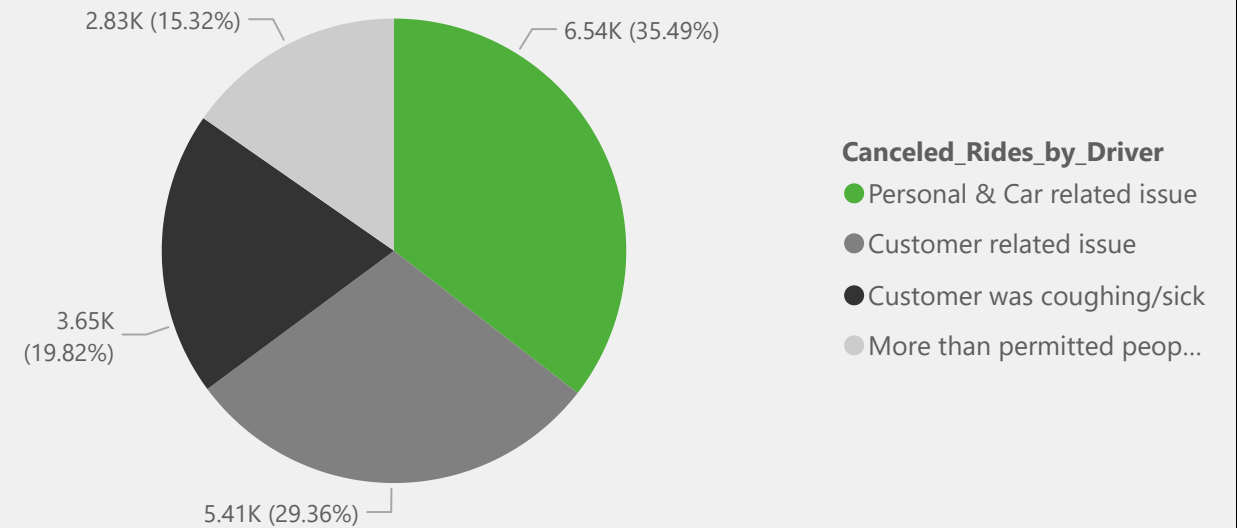
CANCELLATION RATE

28.08

CANCELLED RIDES BY CUSTOMERS



CANCELLED BY DRIVER





Overall



Vehicle
Type



Revenue



Cancellati
on



Ratings

DATE


7/1/2024



7/31/2024



DRIVER RATINGS

 Prime Sedan	 Prime SUV	 Prime Plus	 Mini	 Auto	 Bike	 E-Bike
3.99	4.01	4.00	3.99	4.00	3.99	4.00

CUSTOMER RATINGS

 Prime Sedan	 Prime SUV	 Prime Plus	 Mini	 Auto	 Bike	 E-Bike
4.00	4.00	4.00	3.99	4.00	3.98	4.01