

INTRODUCTION

Overview

In our project be able to create all base data including School Management, Student , Parent

Description

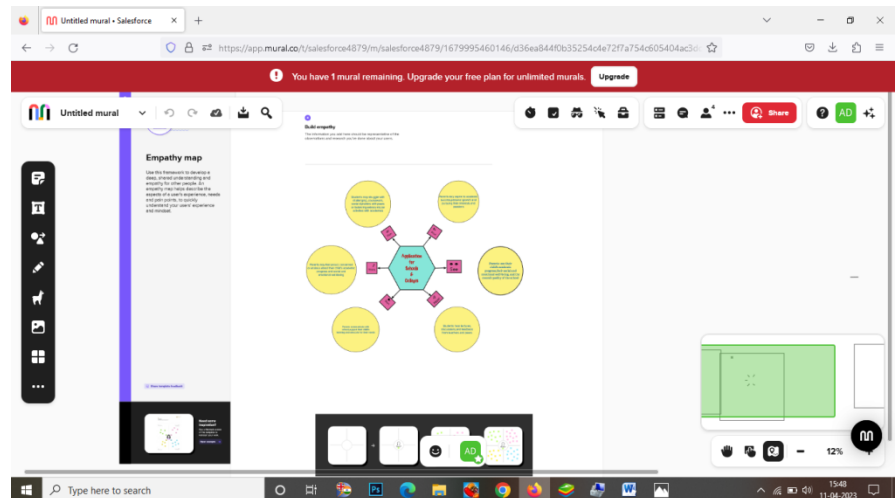
This project is given to a student improve their knowledge about a subject.

Purpose

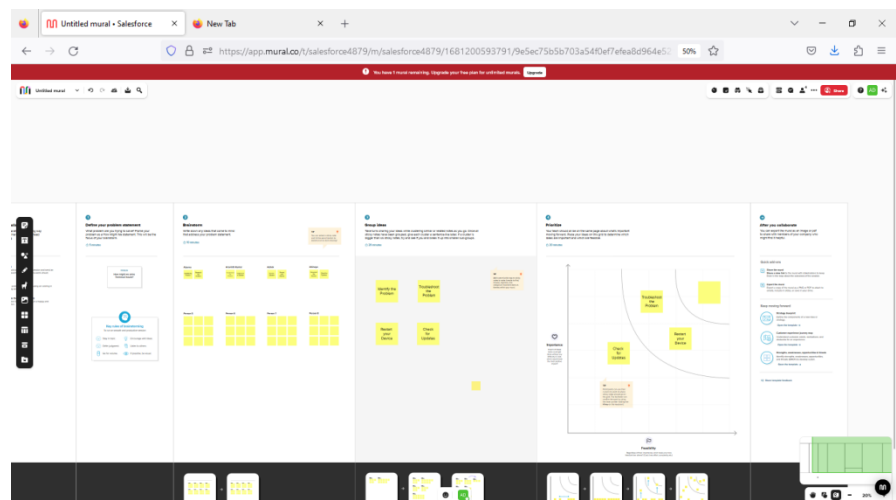
The main idea behind project work is to make sure that the learner does their own research and comes up with practical solutions to the concept they are trying to learn or the problem that they are trying to solve.

2 Problem Definition & Design Thinking

Empathy Map



Ideation & Brainstorming Map



Project Report Template

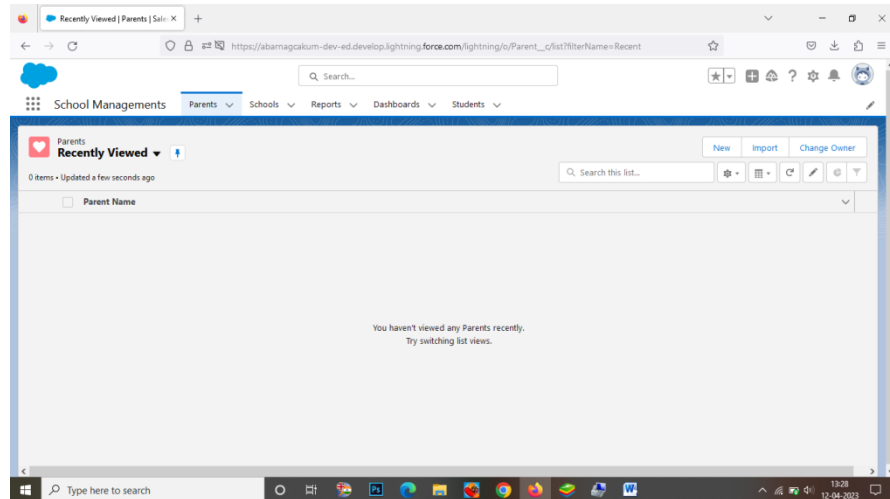
3 RESULT

Data Model:

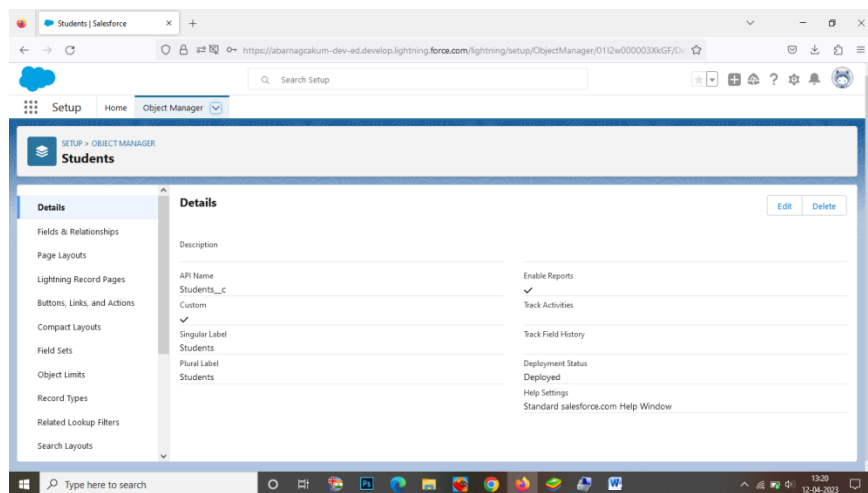
School Object		
	Field Lable	Data Type
	Address	Text Type
	District	Text Type
	State	Text Type
	School Websites	Text Type
	Phone Number	Phone
	Number of Students	Roll up Summary
	Highest Marks	Roll up summary
Parent Object		
	Field Lable	Data Type
	Phone Number	Phone
	School	Master Detail Relationship
	Results	Picklist
	Class	Number
	Marks	Number

Activity & Screenshot

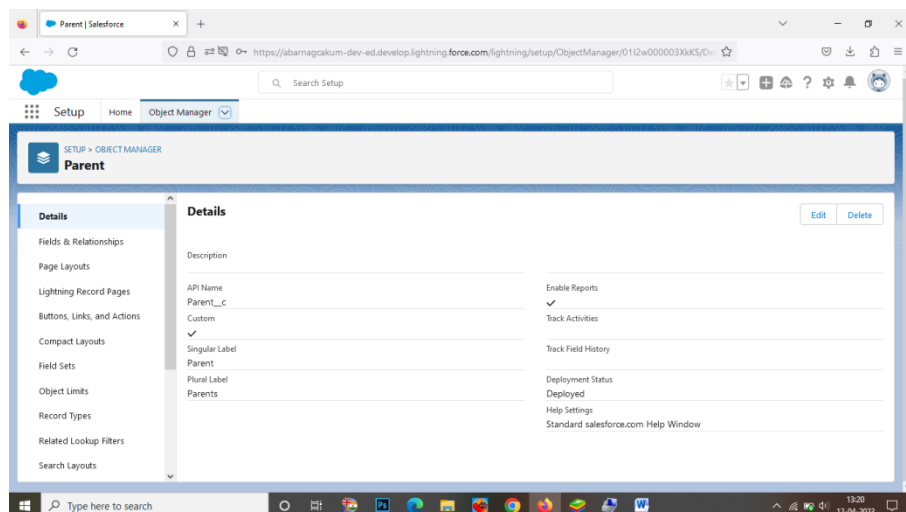
Project Report Template



Creation of Objects for School Management

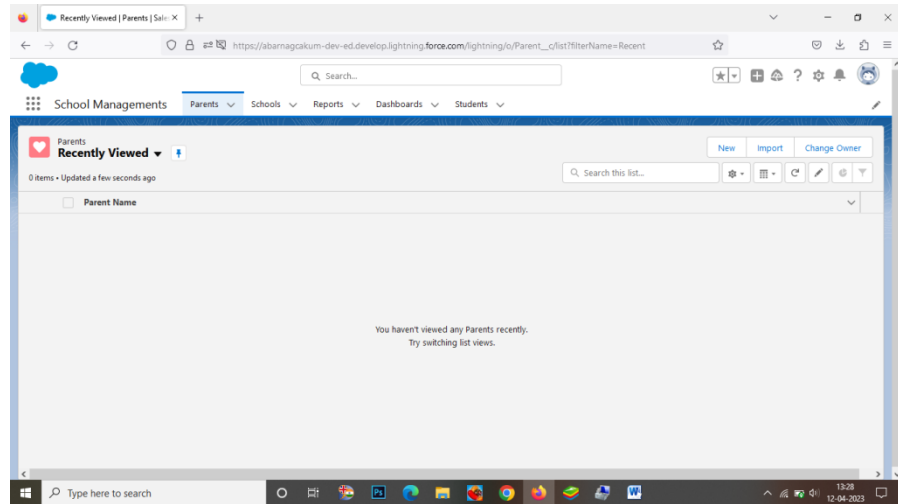


Student Object

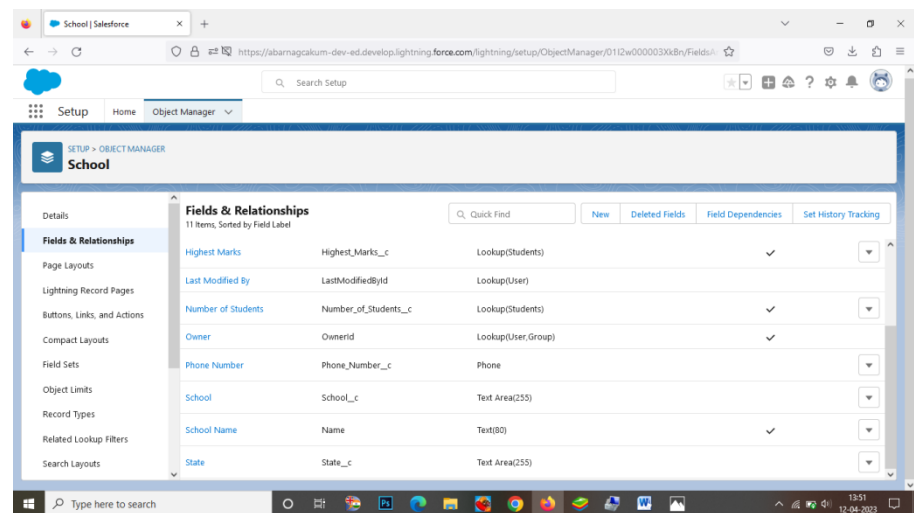
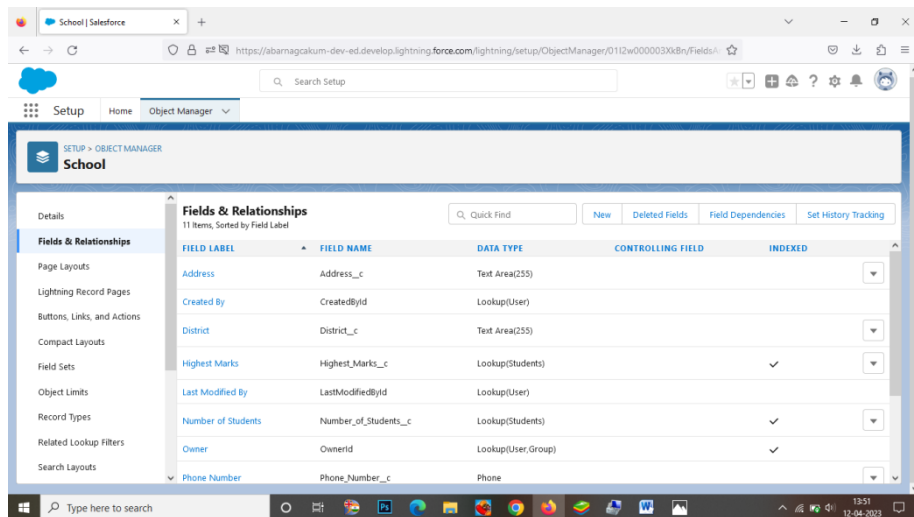


Parent Object

Project Report Template

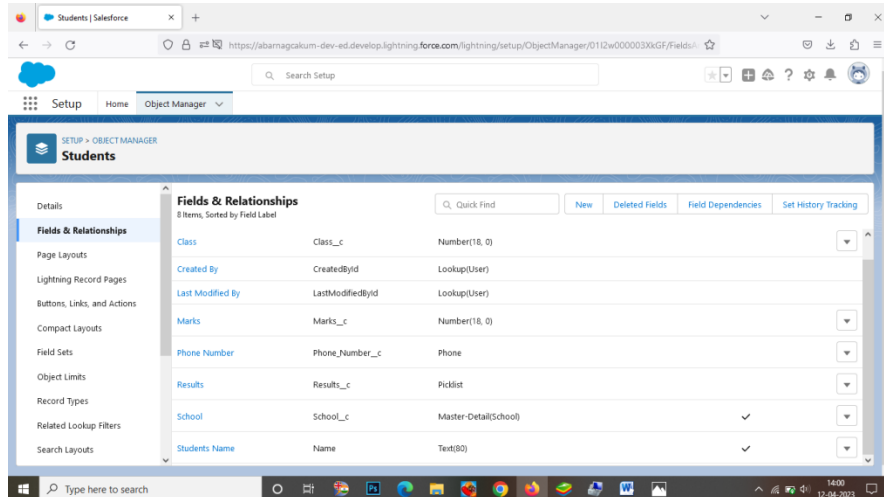


School Management App

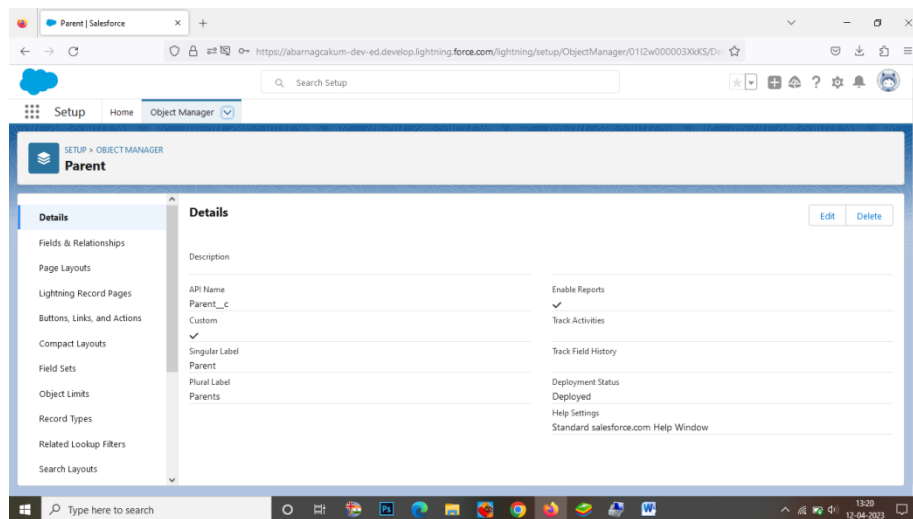


Creation fields for the school objects

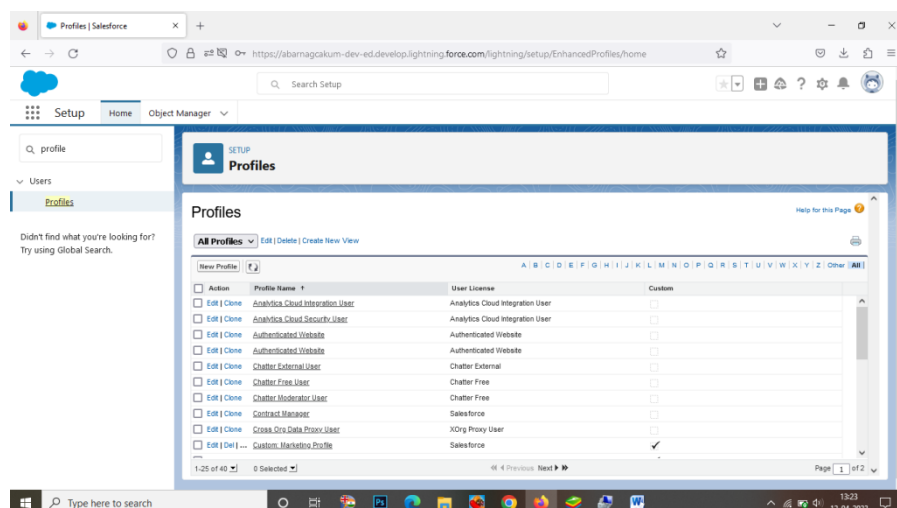
Project Report Template



Creation of fields for the students objects

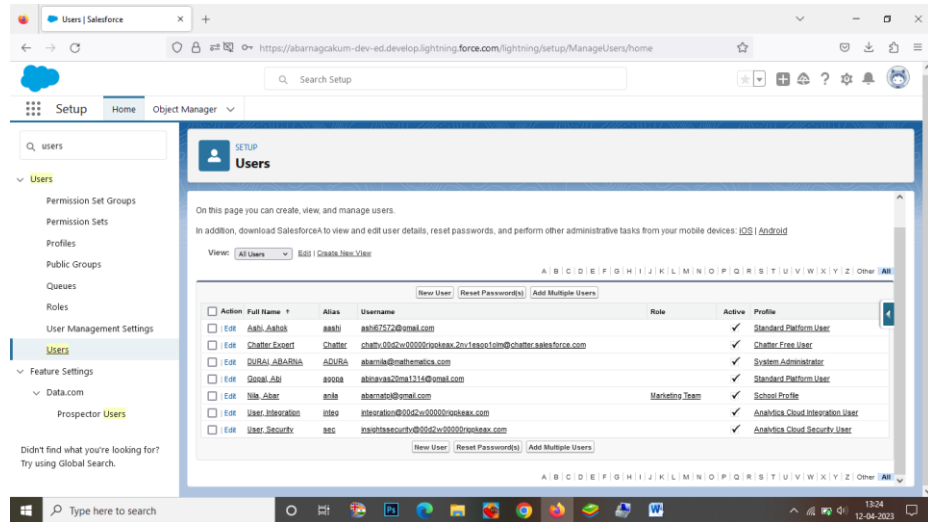


Creation of fields for the parent objects



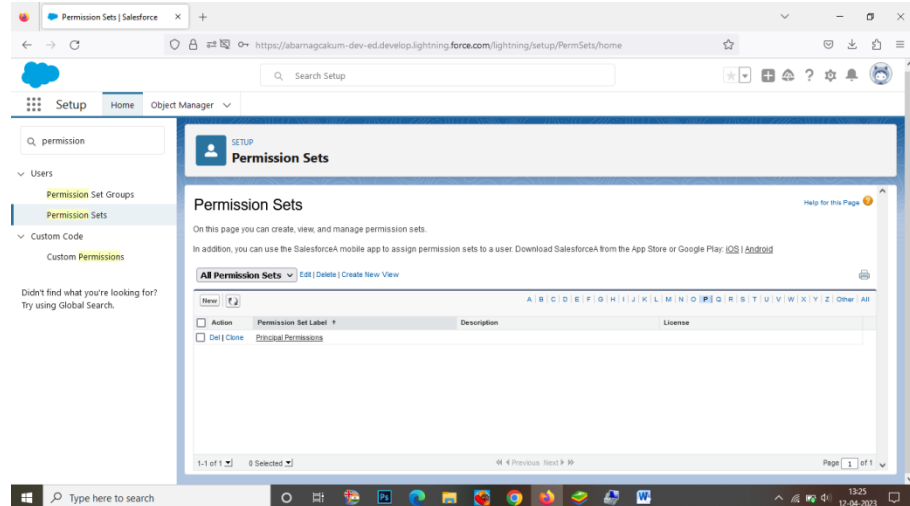
Project Report Template

Profile

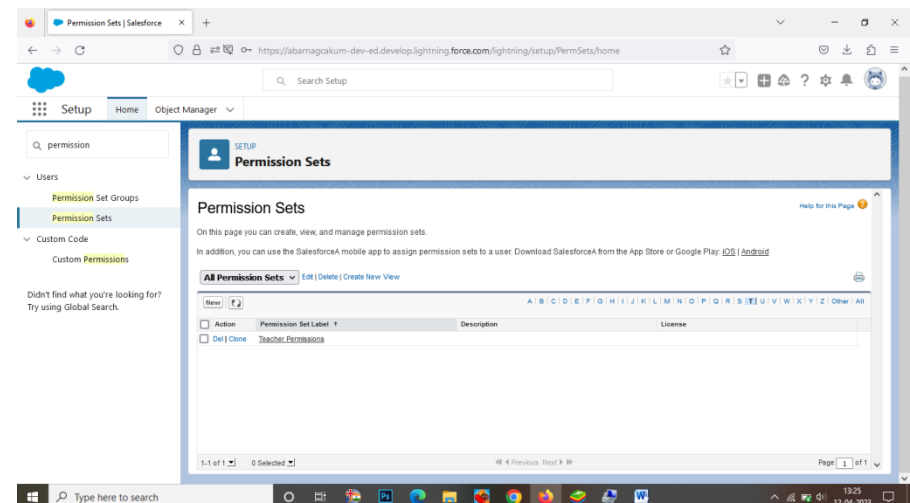


The screenshot shows the Salesforce Setup interface for managing users. The left sidebar contains navigation links for Setup, Home, and Object Manager. The main content area is titled 'Users' and includes a search bar, a 'View' dropdown set to 'All Users', and a 'Create New User' button. Below these are buttons for 'New User', 'Reset Password(s)', and 'Add Multiple Users'. A table lists existing users with columns for Action, Full Name, Alias, Username, Role, Active status, and Profile. The table contains several entries, including 'Standard Platform User', 'Chatter Free User', 'System Administrator', and 'Analytics Cloud Security User'. At the bottom, there are links for 'New User', 'Reset Password(s)', and 'Add Multiple Users'.

Users

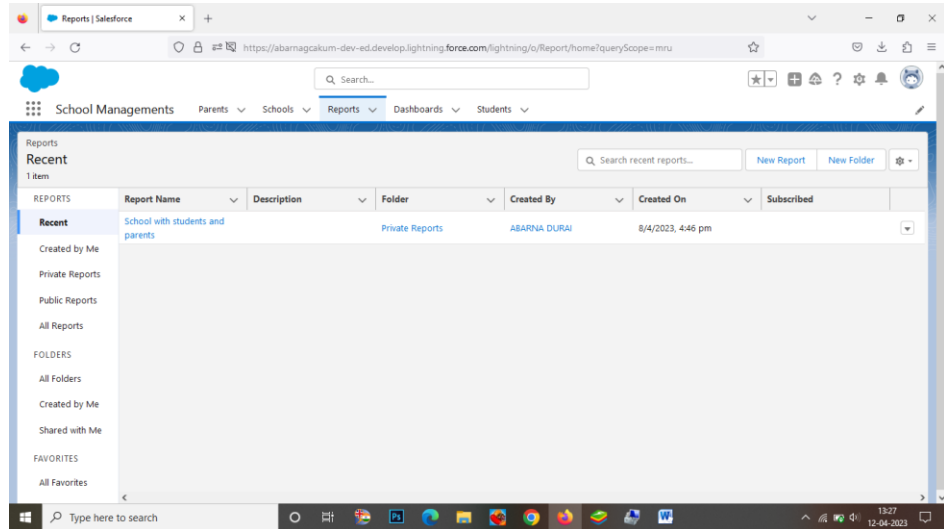


The screenshot shows the Salesforce Setup interface for managing permission sets. The left sidebar contains navigation links for Setup, Home, and Object Manager. The main content area is titled 'Permission Sets' and includes a search bar, a 'View' dropdown set to 'All Permission Sets', and a 'Create New View' button. Below these are buttons for 'New', 'Delete', and 'Create New View'. A table lists existing permission sets with columns for Action, Permission Set Label, Description, and License. The table contains one entry, 'Principal Permissions'. At the bottom, there are links for 'New', 'Delete', and 'Create New View'.



The screenshot shows the Salesforce Setup interface for managing permission sets. The left sidebar contains navigation links for Setup, Home, and Object Manager. The main content area is titled 'Permission Sets' and includes a search bar, a 'View' dropdown set to 'All Permission Sets', and a 'Create New View' button. Below these are buttons for 'New', 'Delete', and 'Create New View'. A table lists existing permission sets with columns for Action, Permission Set Label, Description, and License. The table contains one entry, 'Teacher Permissions'. At the bottom, there are links for 'New', 'Delete', and 'Create New View'.

Permissions Sets



Report

4

Trailhead Profile Public URL

Team Lead - <https://trailblazer.me/id/adurai26>

Team Member 1 - <https://trailblazer.me/id/arajendrean>

Team Member 2 - <https://trailblazer.me/id/atejasri3>

Team Member 3 <https://trailblazer.me/id/aselvaraj40>

5 ADVANTAGES

- Easier Parent –School Communication
- Interactive Learning

DISADVANTAGES

- Larger Class Sizes
- Disproportionate Resources

6 APPLICATIONS

- It is used in all educational institutes
- It helps to pick a more data about the students

7 CONCLUSION

- To enhance the efficiency of the app

8 FUTURE SCOPE

In the 21st century each and every fields is computerized and all works are done by using the modern technologies so it has a good future.