



Performance Analytics Dashboard

Product Analysis | Bussines Year 2020 - 2023

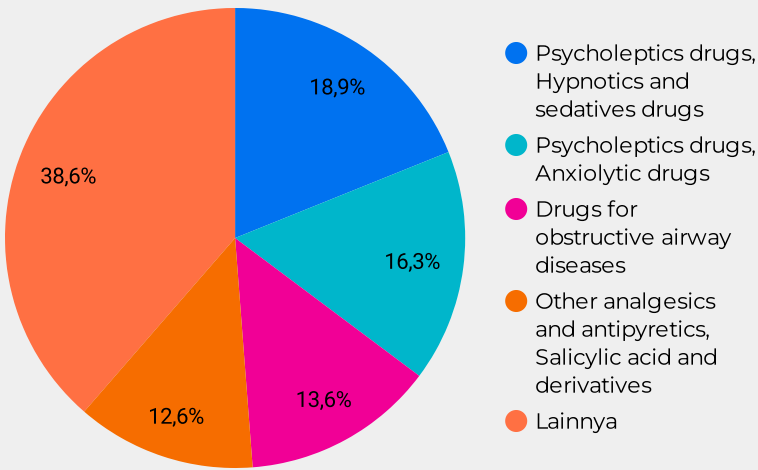
1 Jan 2020 - 31 Des 20

Kota

Provi...

Branch ...

Highest Margin Product



Summary

Nett Sales
240,7 M
-0.1%

Jumlah Customer
264,6 rb

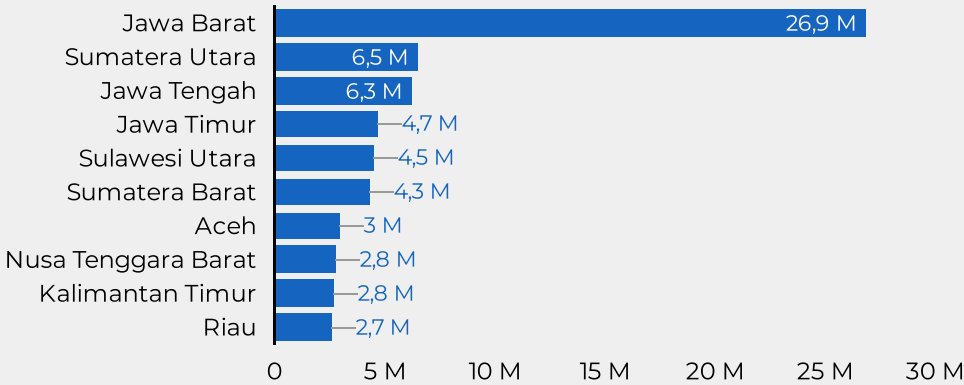
Nett Profit
91,2 M
33.2%

Gros Laba
172,3 rb

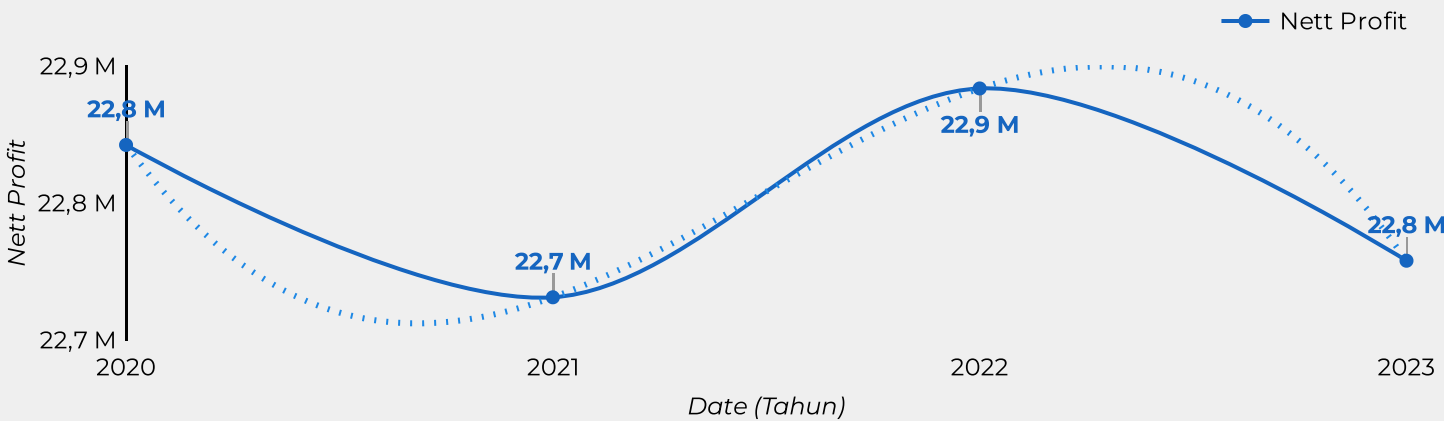
Rating Transaksi
2,7 jt
33.1%

Jumlah Product
672,5 rb

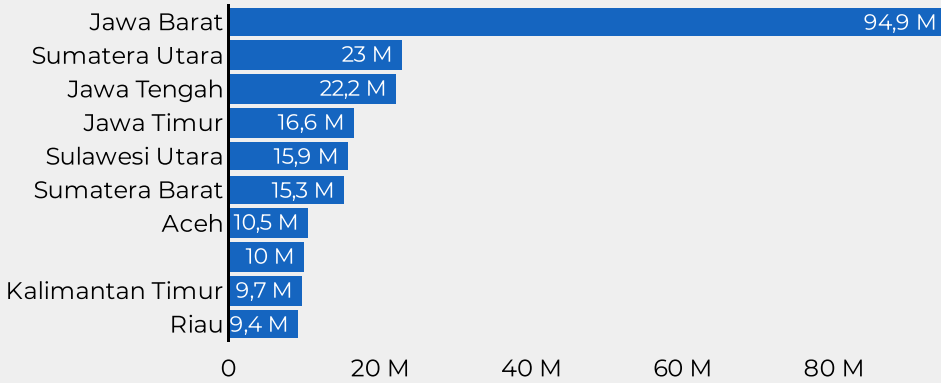
Top 10 Provinces By Transaction



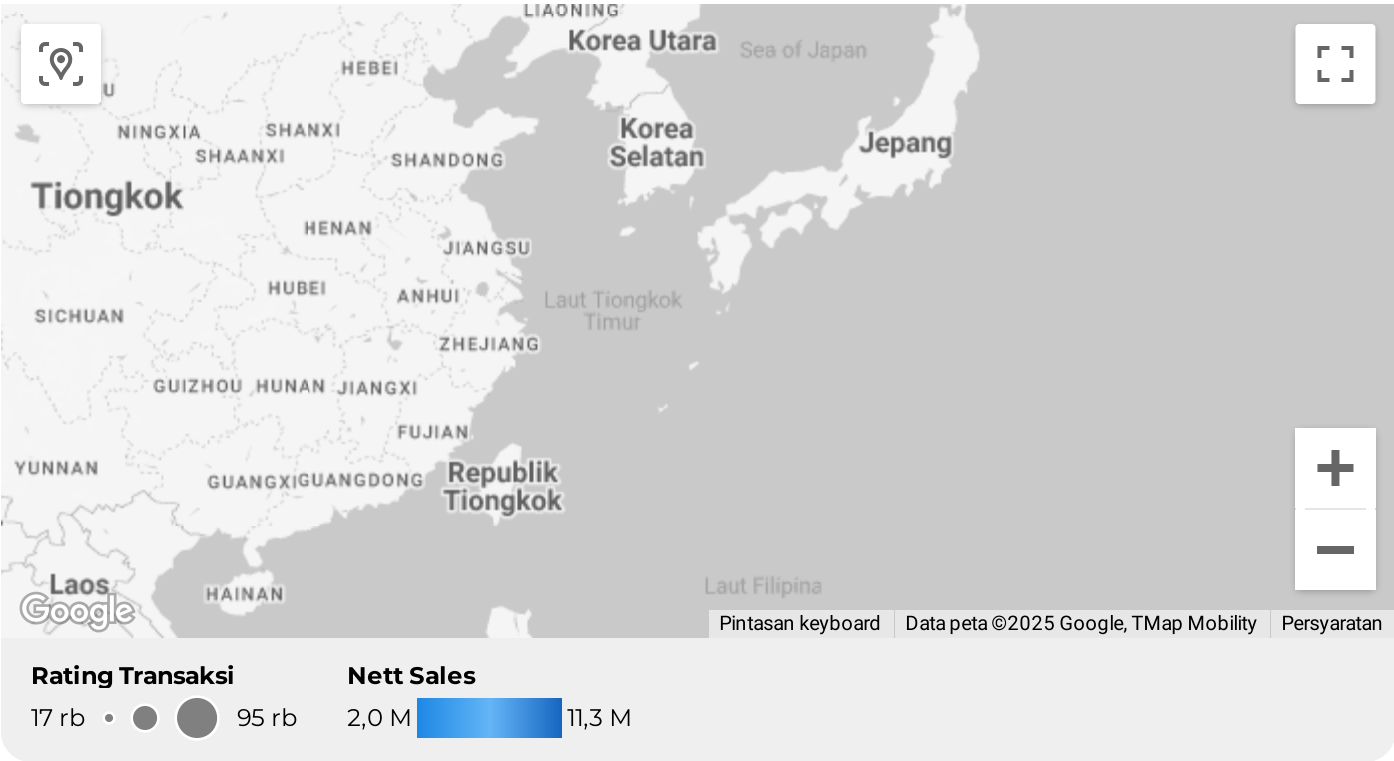
Annual Revenue Repot



Top 10 Provinces By Net Sales



Geographical Map of Total Profit By Province



Top 5 Braches With High Ratings But Low Rating Transacti...

	Branch Name	Provinsi	Rating Cabang	Rating Transaksi
1.	Kimia Farma - Kli...	Kalimantan Ti...	4.2	4.5
2.	Kimia Farma - Kli...	Nusa Tenggara ...	5	4.3
3.	Kimia Farma - Kli...	Sumatera Selat...	4.7	4
4.	Kimia Farma - Kli...	Kalimantan Ti...	4.1	3.8

1 - 100 / 14364

Customer Resume

	Jumlah Customer	Nett Sales
1.	Michael Smith	150.454.037
2.	David Smith	111.728.714
3.	Michael Johnson	101.925.951
4.	John Smith	97.908.561

1 - 100 / 264601