

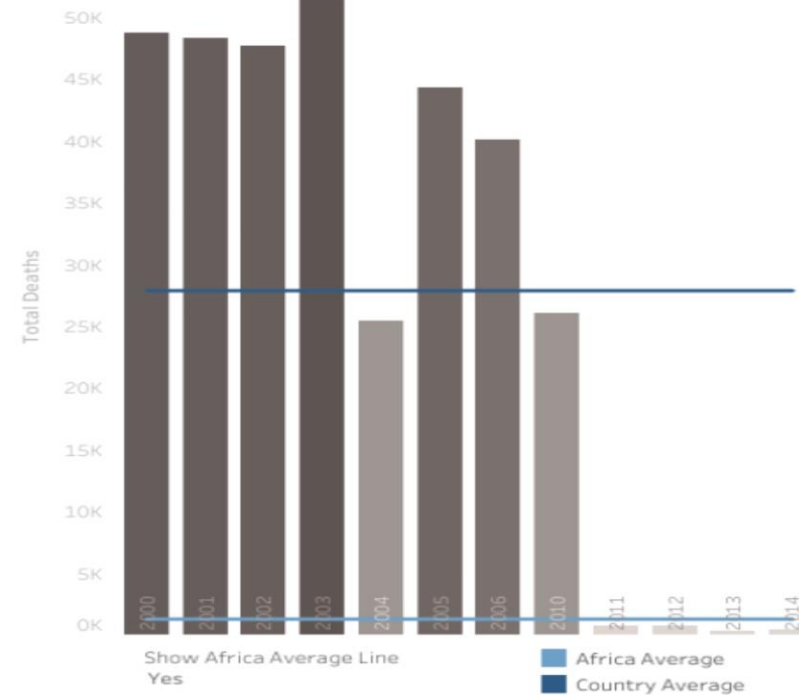
## Malaria Deaths in Africa: 2000-2014

Which countries are most affected?



Darker shading marks a higher number of deaths caused by Malaria. Select a country on the map to explore how the number of malaria deaths have changed over time.

How have the number of malaria deaths changed over time in Kenya?

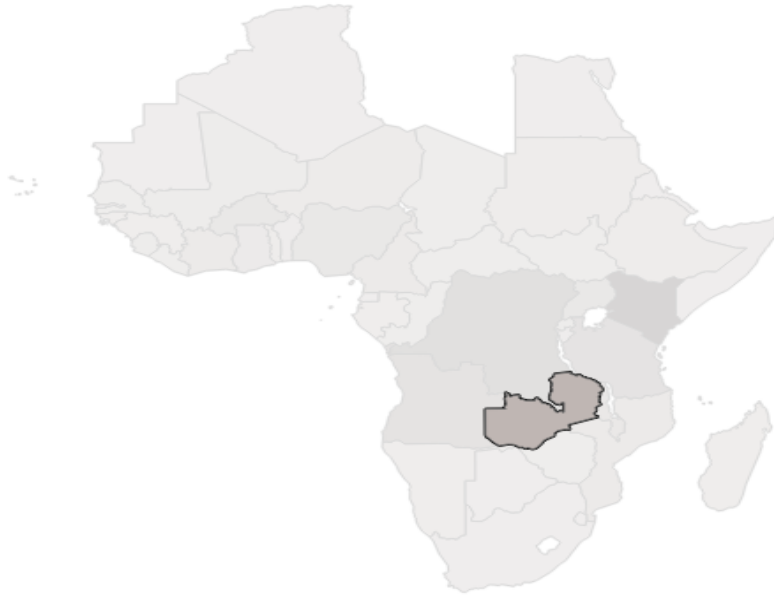


Malaria deaths are easily preventable. Help today: <https://www.malarianomore.org.uk/>

Deaths per year due to malaria in Kenya have been halved since 2010. From that dashboard, I clicked on Kenya on the map, this showed deaths due to malaria for each year from 2000 to 2014. Before 2010, there were about 25000-28000 deaths per year. After 2010, starting in 2011, deaths were reduced to about 1000-1500 per year

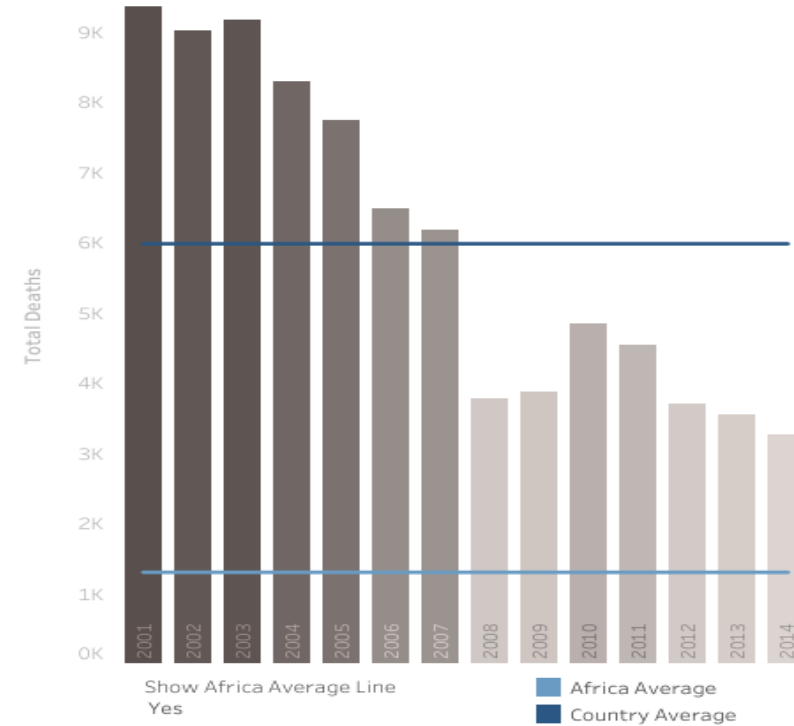
## Malaria Deaths in Africa: 2000-2014

Which countries are most affected?



Darker shading marks a higher number of deaths caused by Malaria. Select a country on the map to explore how the number of malaria deaths have changed over time.

How have the number of malaria deaths changed over time in Zambia?



Malaria deaths are easily preventable. Help today: <https://www.malarianomore.org.uk/>

Deaths per year due to malaria in Zambia have been halved since 2007. From that dashboard, I clicked on Zambia on the map, this showed deaths due to malaria for each year from 2001 to 2014. Before 2010, there were about 6000-8000 deaths per year. After 2010, starting in 2011, deaths were reduced to about 4000-5000 per year

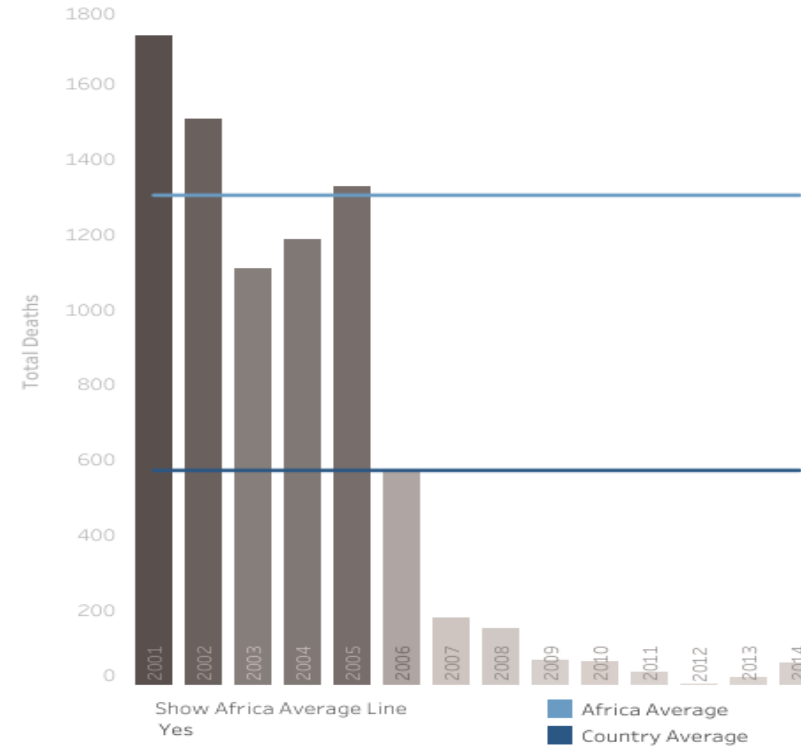
## Malaria Deaths in Africa: 2000-2014

Which countries are most affected?



Darker shading marks a higher number of deaths caused by Malaria. Select a country on the map to explore how the number of malaria deaths have changed over time.

How have the number of malaria deaths changed over time in **Namibia**?



Malaria deaths are easily preventable. Help today: <https://www.malarianomore.org.uk/>

Deaths per year due to malaria in Namibia have been halved since 2007. From that dashboard, I clicked on Namibia on the map, this showed deaths due to malaria for each year from 2001 to 2014. Before 2007, there were about 1400-1800 deaths per year. After 2006, starting in 2007, deaths were reduced to about 50-200 per year