


\$92,8...

Revenue

234K

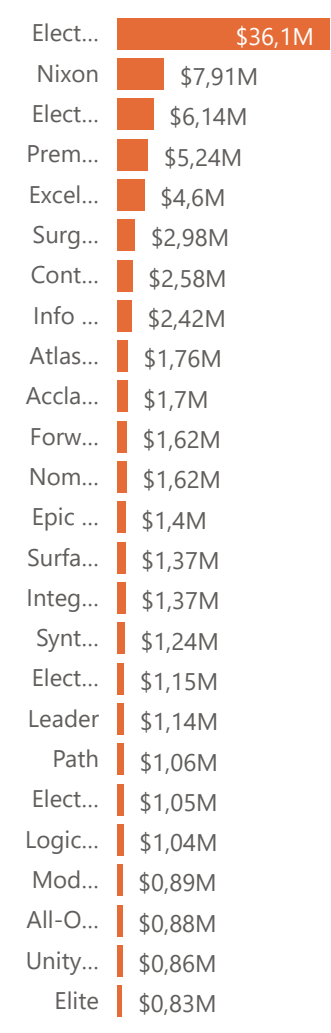
Sales Qtv



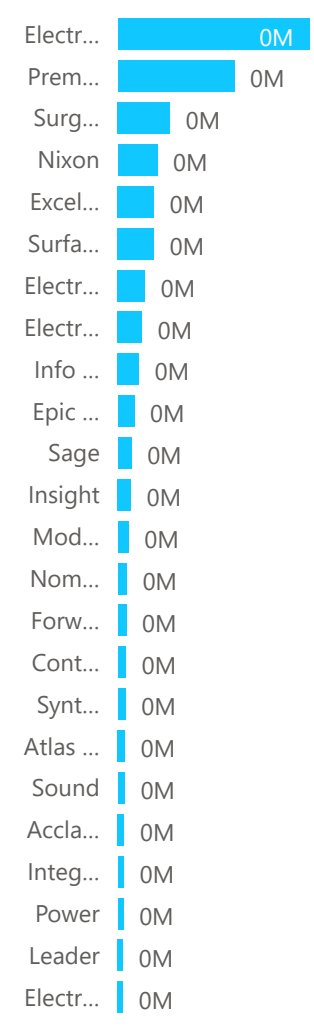
Top 5 Customers

Top 5 Products

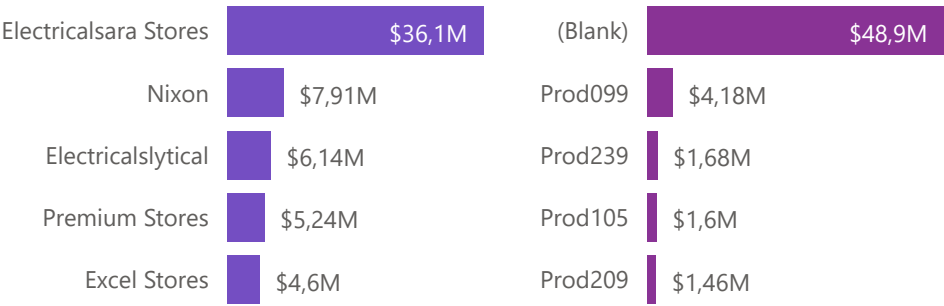
Revenue by custmer



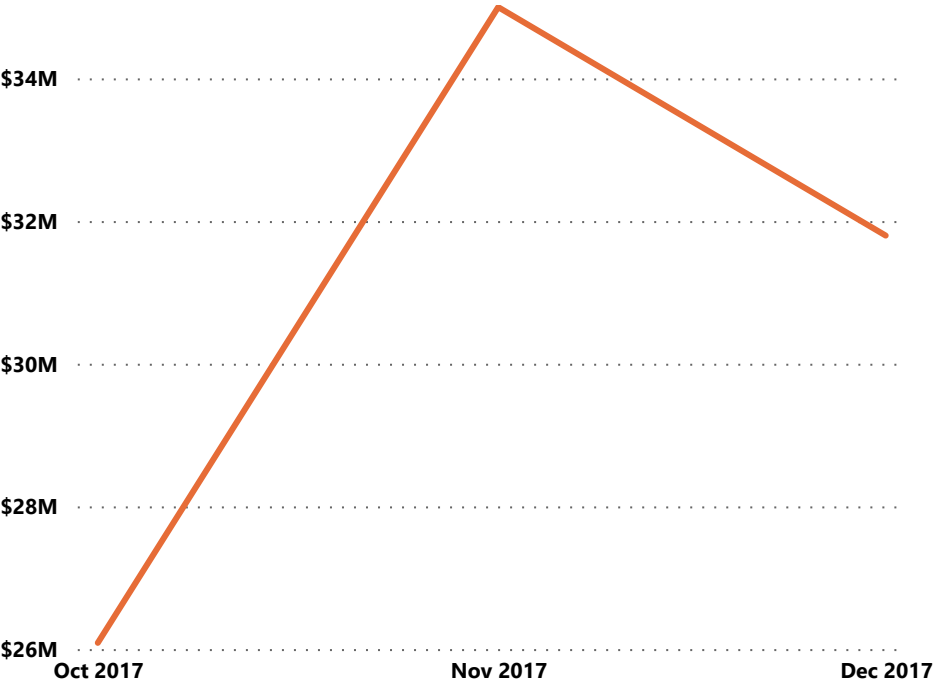
Sales Qty by custmer



Revenue by region



Revenue Trend



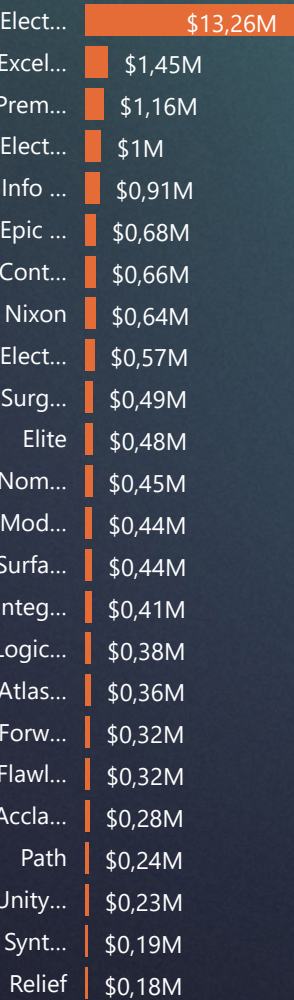
Revenue

\$26M

Currency

INR

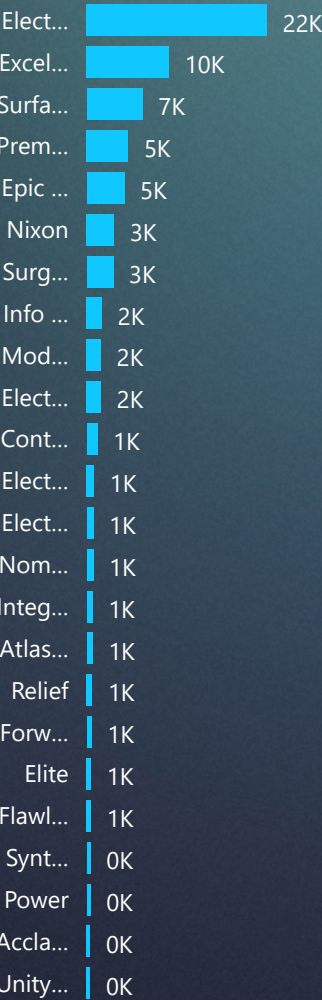
Revenue by custmer



Sales Qlty

73K

Sales Qty by custmer



2020

Jan 20

Feb 20

Mar 20

Apr 20

May 20

Jun 20

Revenue by region




Sales Qnty by region



Top 5 Customers



Top 5 Products



Revenue Trend

\$30M

\$20M

Mar 2020

Customer_name by Sales Qnty



2017

2018

2019

2020

Jan 19

Feb 19

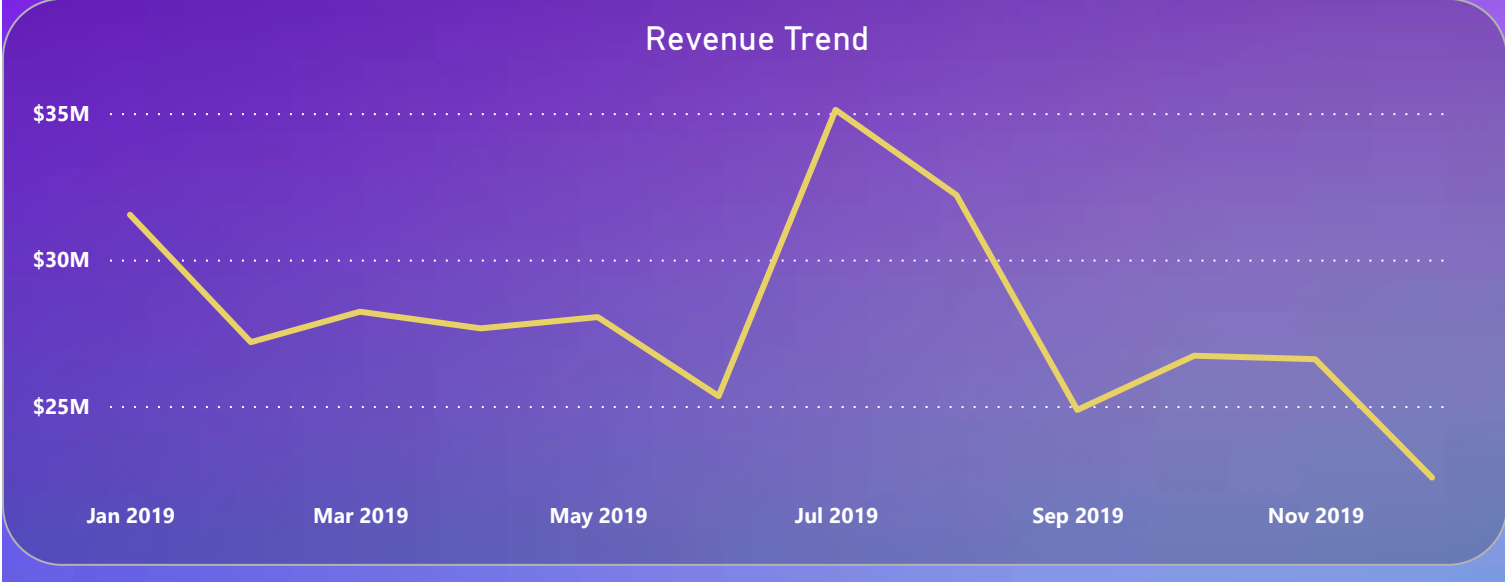
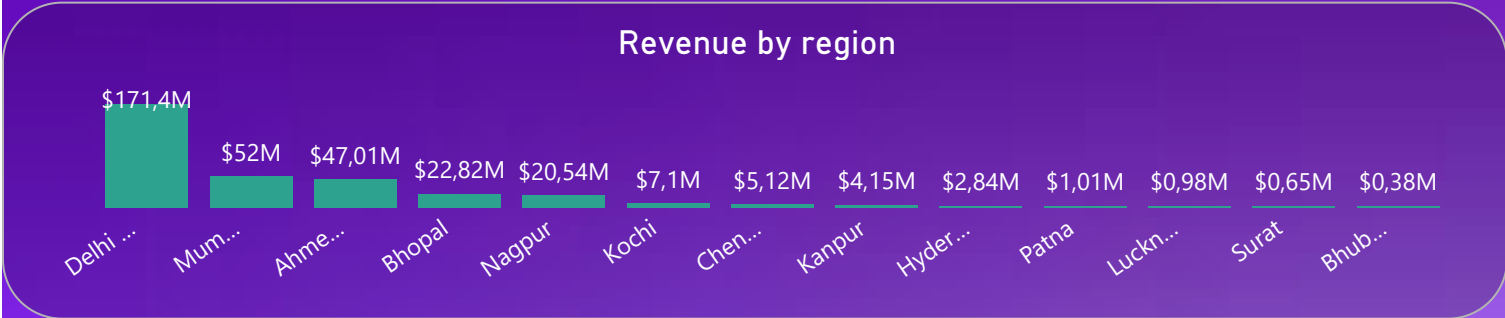
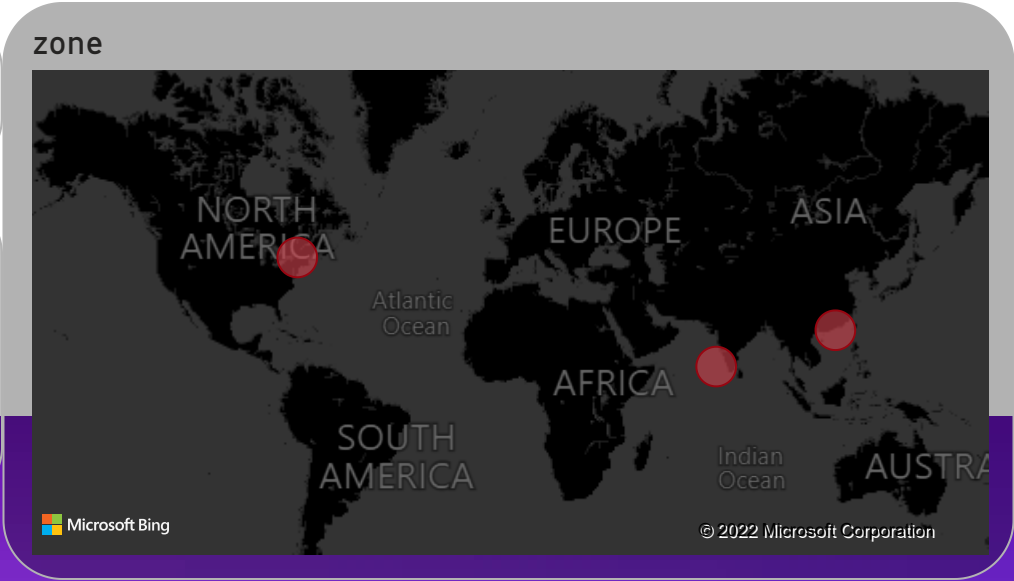
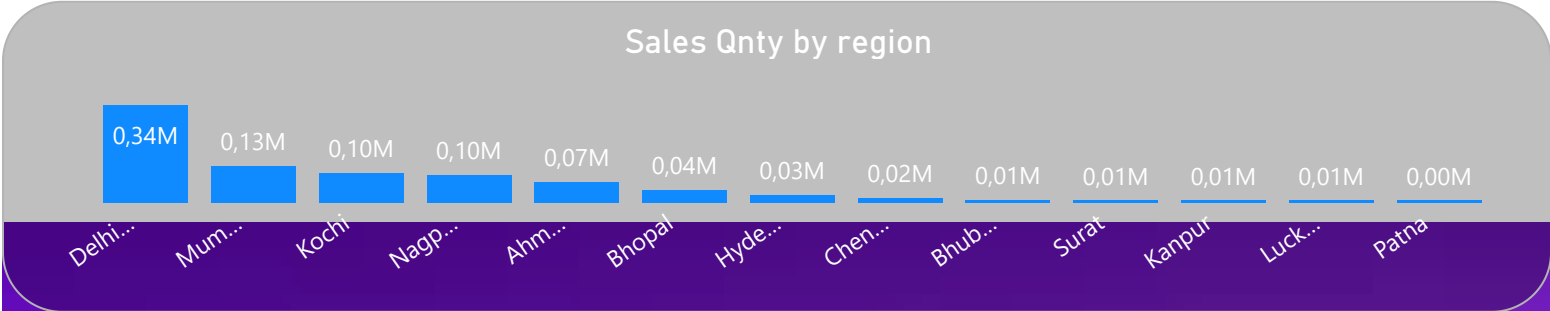
Mar 19

Apr 19

>

Sales Qnty

847K



At a glance

markets_name	custmer_name	Revenue	sales_amount	Sales Qt
Kanpur	Acclaimed Stores	\$2.330.054	\$2.330.054	2.85
Mumbai	Acclaimed Stores	\$4.709.310	\$4.709.310	6.51
Kanpur	All-Out	\$1.165.355	\$1.165.355	1.62
Nagpur	All-Out	\$892.887	\$892.887	2.47
Ahmedabad	Atlas Stores	\$6.282.743	\$6.282.743	9.50
Mumbai	Atlas Stores	\$85.049	\$85.049	60
Ahmedabad	Control	\$9.352.160	\$9.352.160	11.53
Surat	Control	\$652.344	\$652.344	6.07
Bhopal	Electricalsara Stores	\$528.843	\$528.843	1.88
Delhi NCR	Electricalsara Stores	\$137.459.582	\$137.459.582	214.45
Mumbai	Electricalsara Stores	\$553.790	\$553.790	4.78
Ahmedabad	Electricalsbea Stores	\$9.686	\$9.686	
Bhopal	Electricalsbea Stores	\$145.090	\$145.090	20
Nagpur	Electricalsbea Stores	\$273	\$273	
Delhi NCR	Electricalslance Stores	\$644.444	\$644.444	4.00
Nagpur	Electricalslance Stores	\$124.677	\$124.677	2.04
Total		\$336.019.102	\$336.019.102	847.08