

CPO_Revenue	currency_clh	currency_cpo	^
3,35 €	EUR	EUR	
2,34 €	EUR	EUR	
5,14 €	EUR	EUR	
13,16 €	EUR	EUR	
1,87 €	EUR	EUR	
2,83 €	EUR	EUR	
0,28 €	EUR	EUR	
9,86 €	EUR	EUR	
3,11 €	EUR	EUR	
11,59 €	EUR	EUR	
25.856,80 €			∨
<			>

Year

Select all

April

July

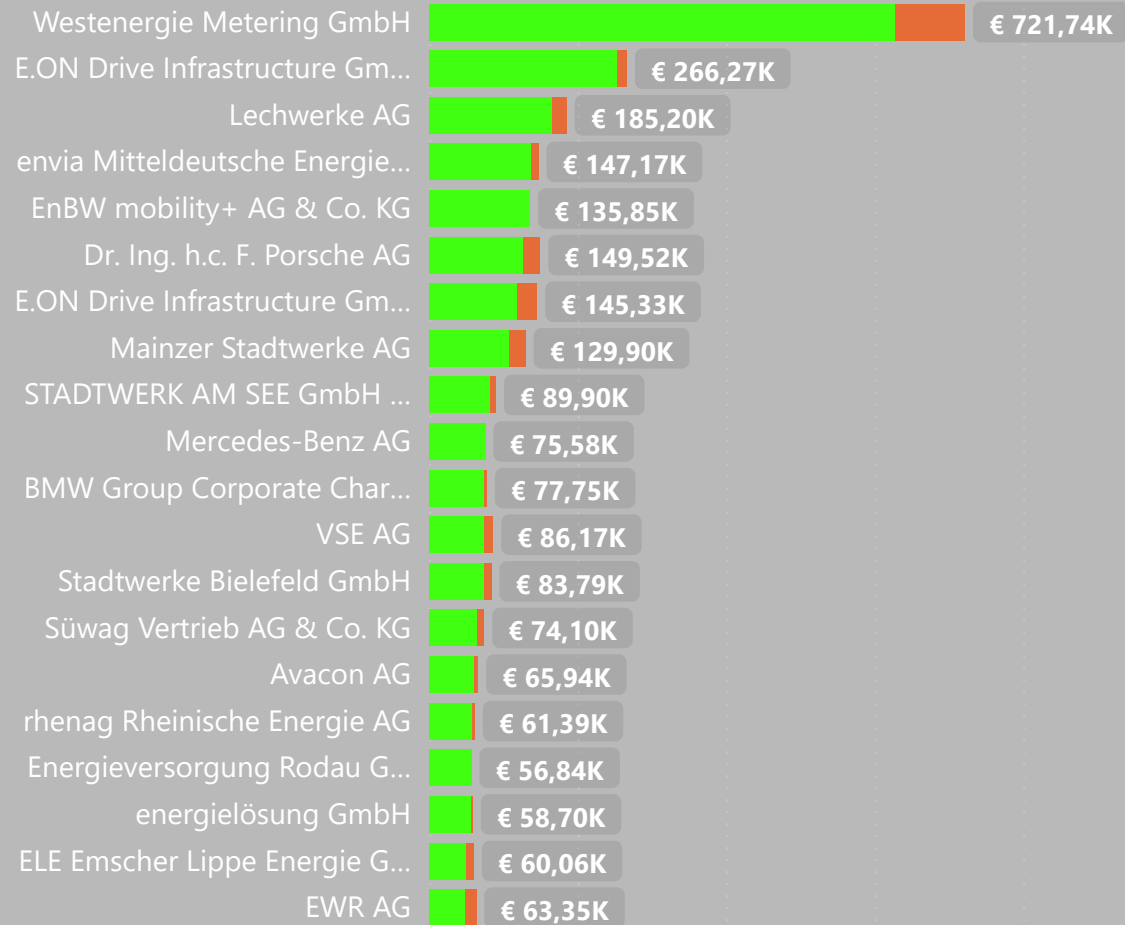
June

May

Top 20 CPO Revenue view

● netamount_emp ● netamount_cus

CPO NAME

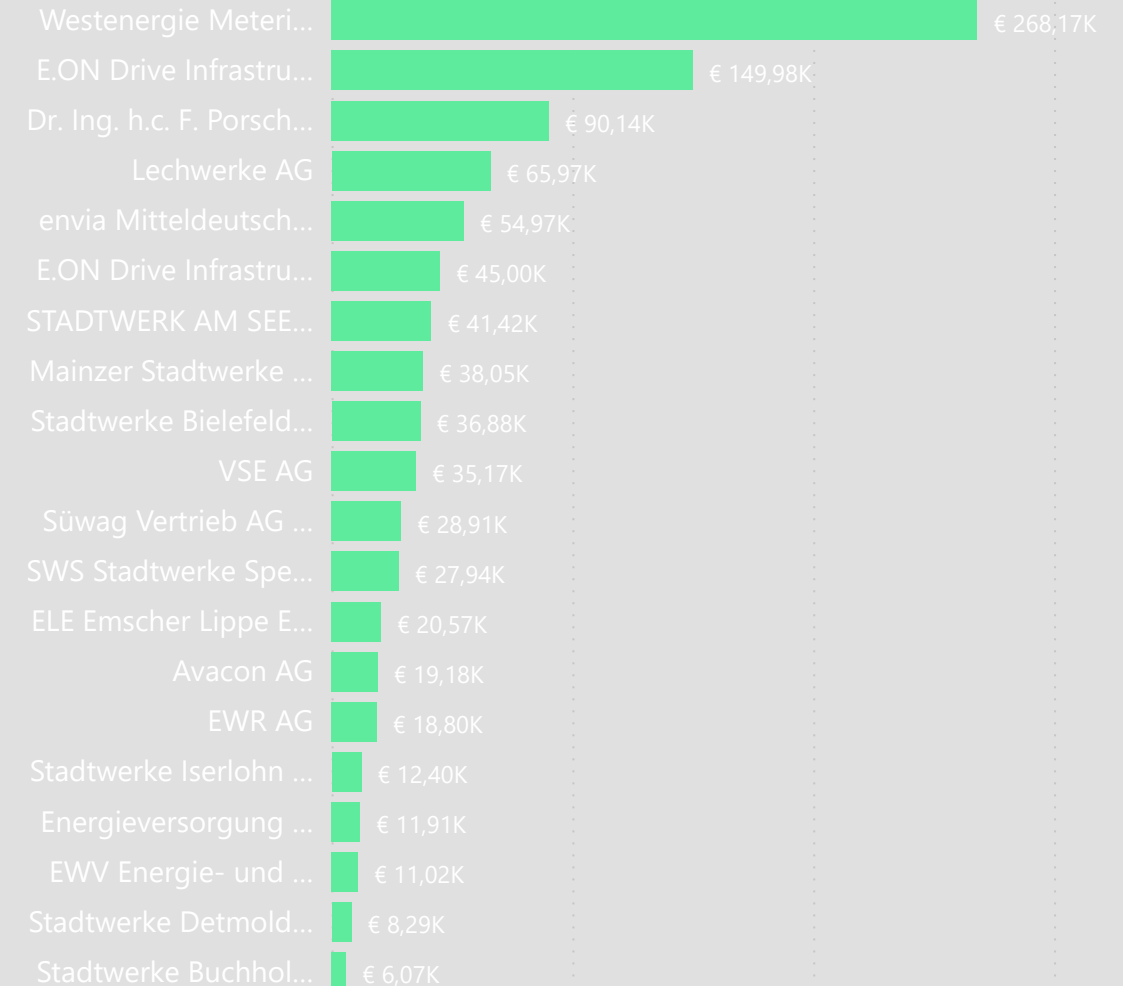


€ 0K € 200K € 400K € 600K € 800K

Net amount emp and Customer

Margin CPO overview

cpo name



€ 0K € 100K € 200K € 300K

Net amount clh

Year

Select all

April

July

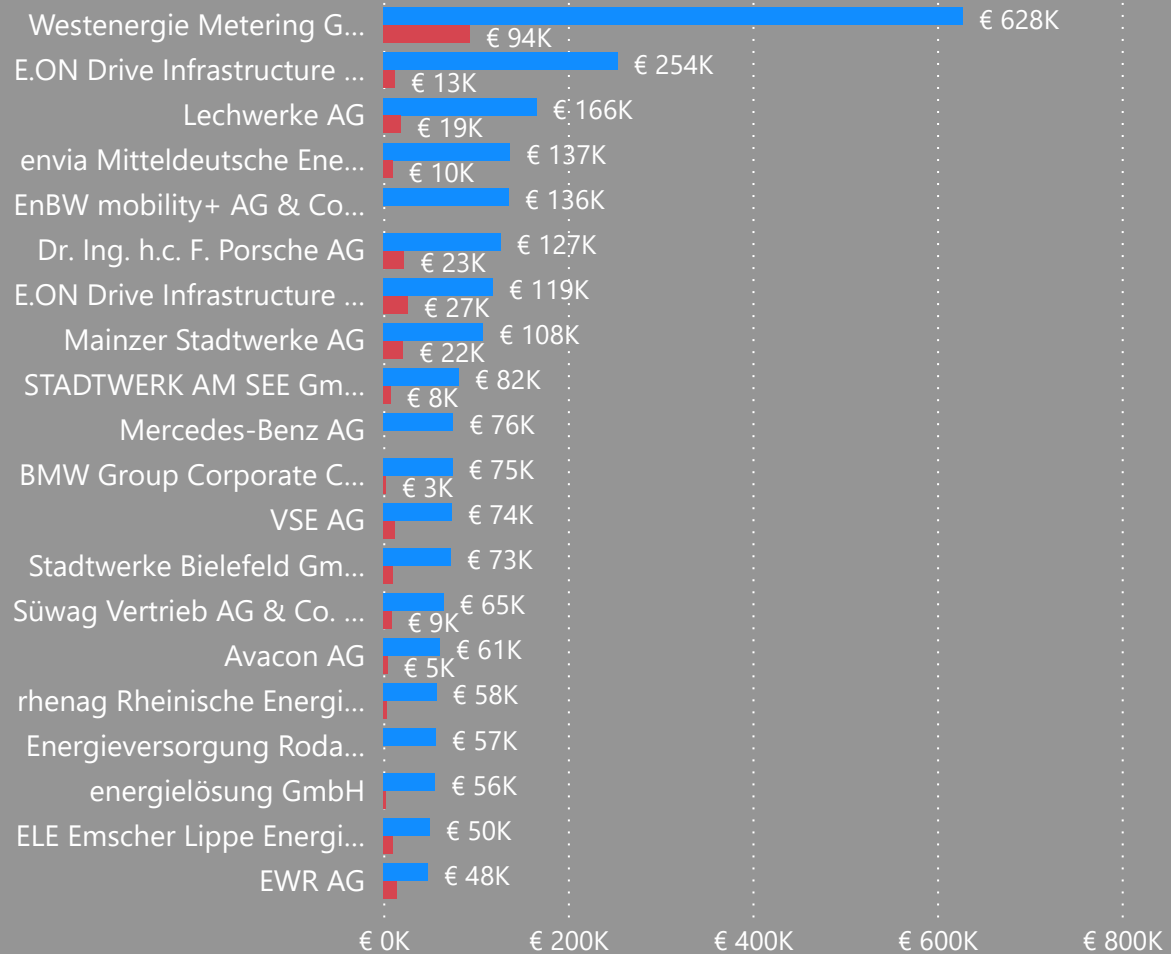
June

May

Top 20 CPO Revenue view

● netamount_emp ● netamount_cus

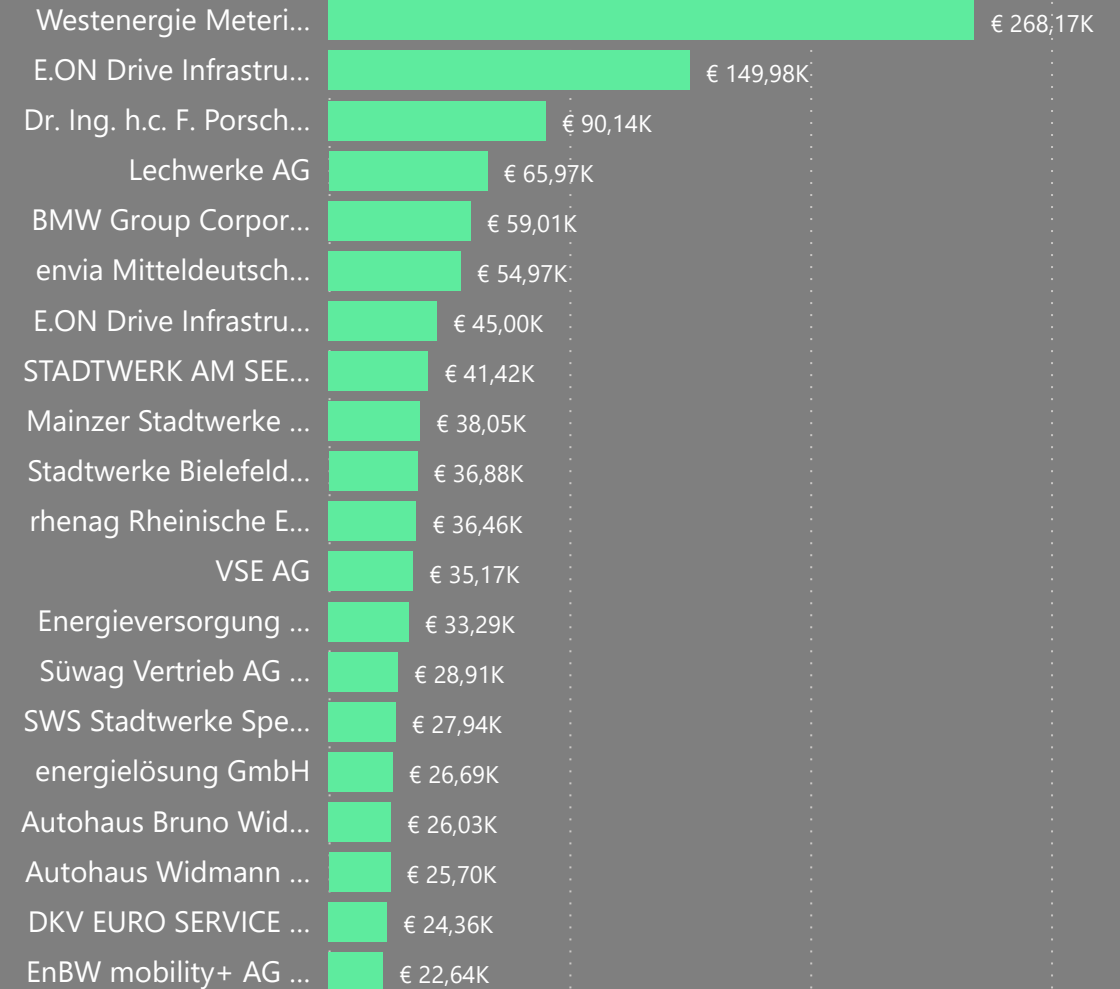
CPO NAME



Net amount emp and Customer

Margin CPO overview

cpo_name



netamount_clh

Year

Select all

(Blank)

17er
Oberlandener

ABT Sportsline
GmbH

AIS UG & Co. KG

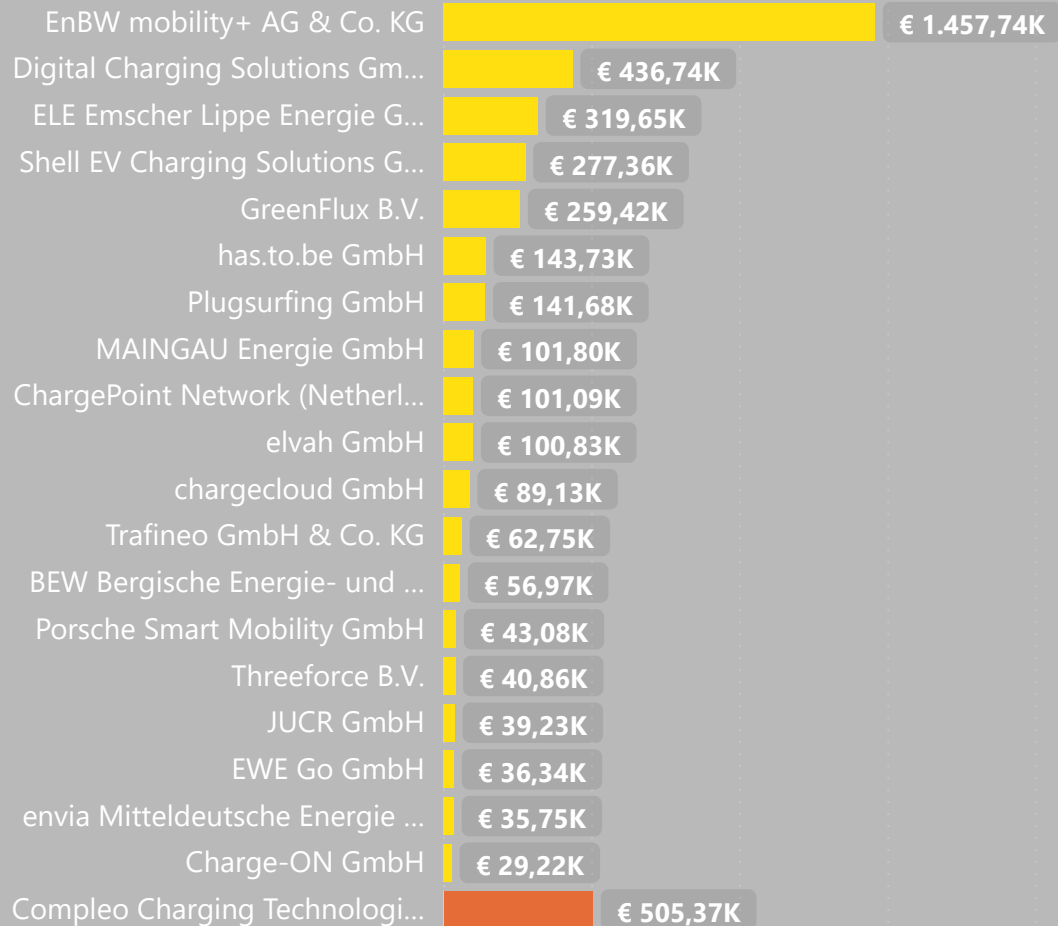
aktiv-markt
Manfred Geba



Top 20 EMP Revenue view

● netamount_emp ● netamount_cus

EMP NAME

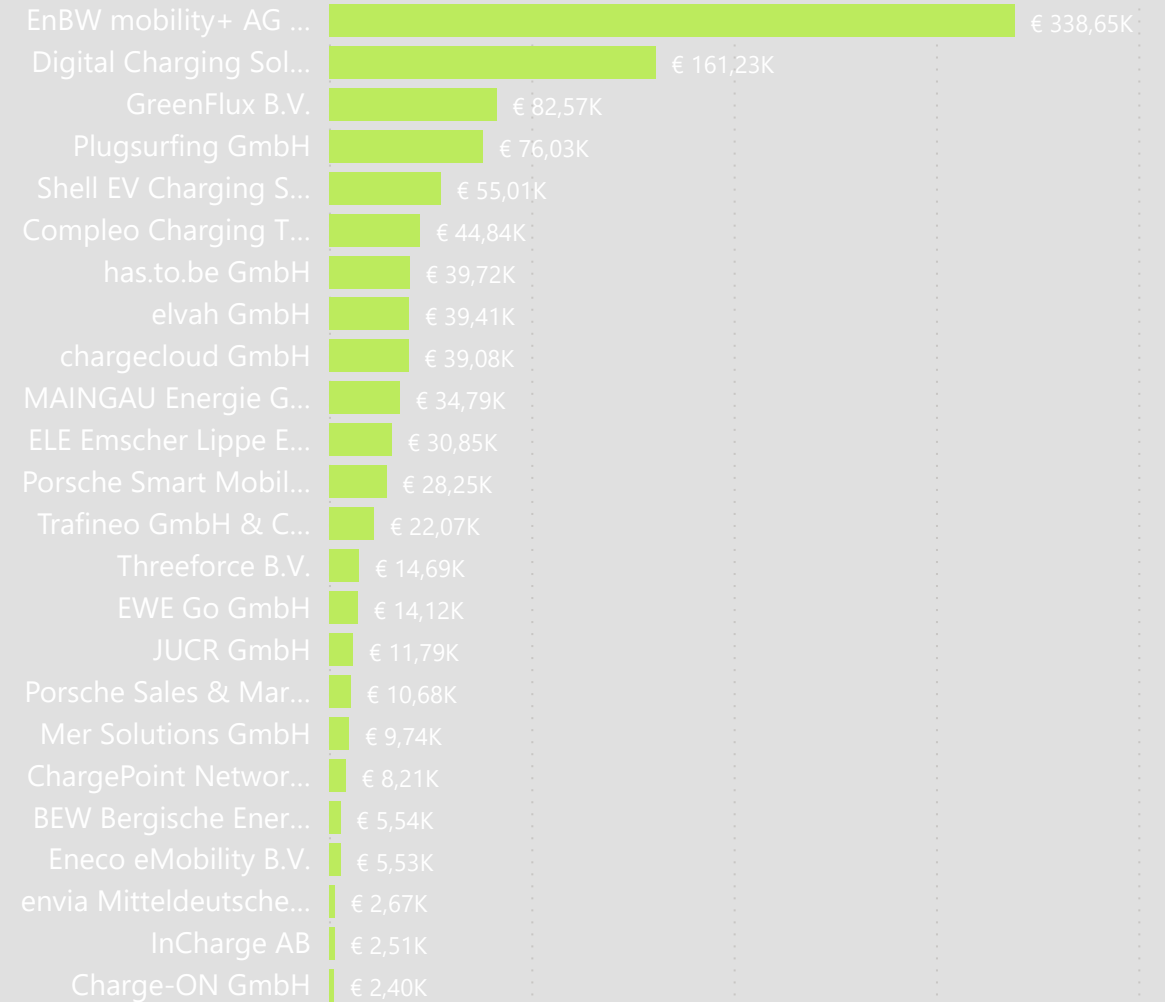


€ 0K € 500K € 1.000K € 1.500K € 2.000K

Net amount emp and Customer

Margin EMP overview

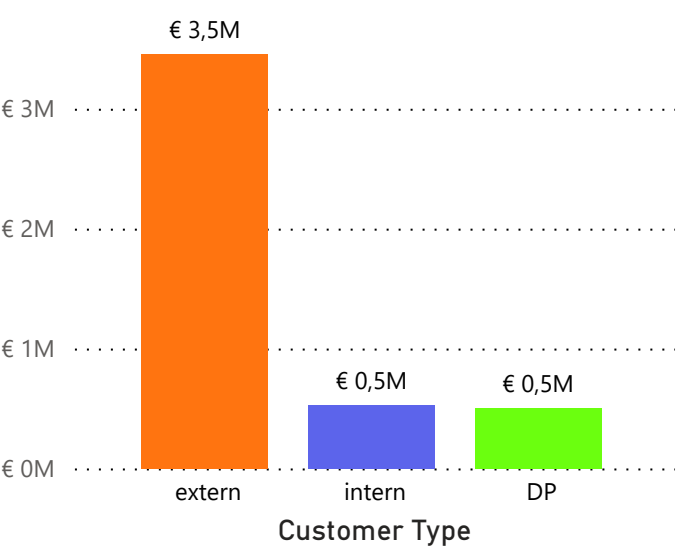
EMP name



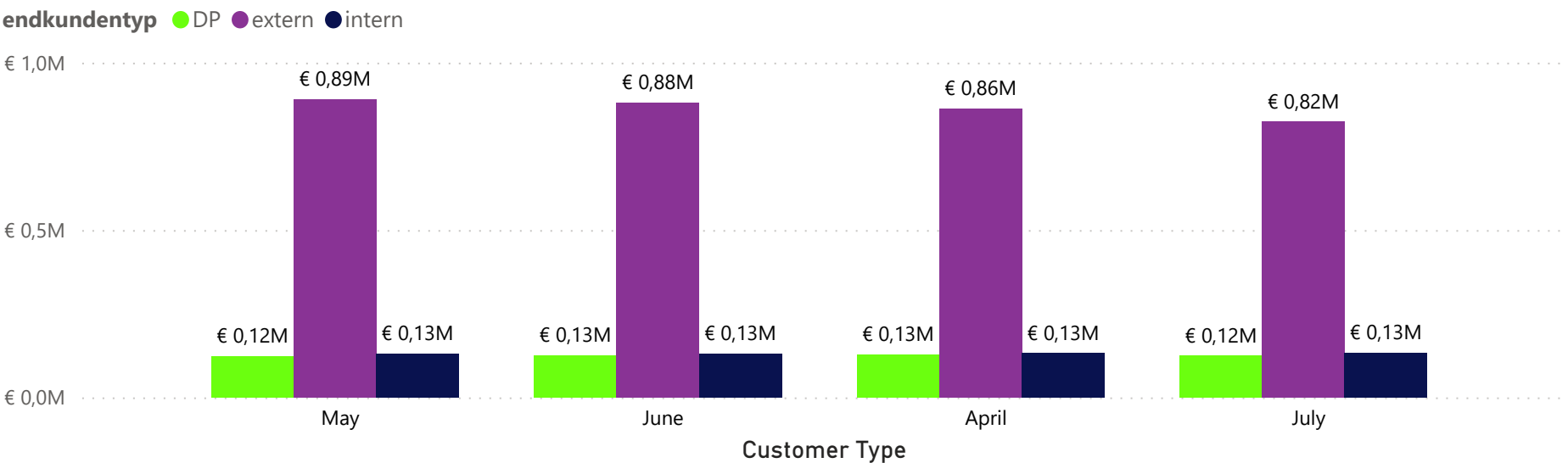
€ 0K € 100K € 200K € 300K € 400K

Net amount clh

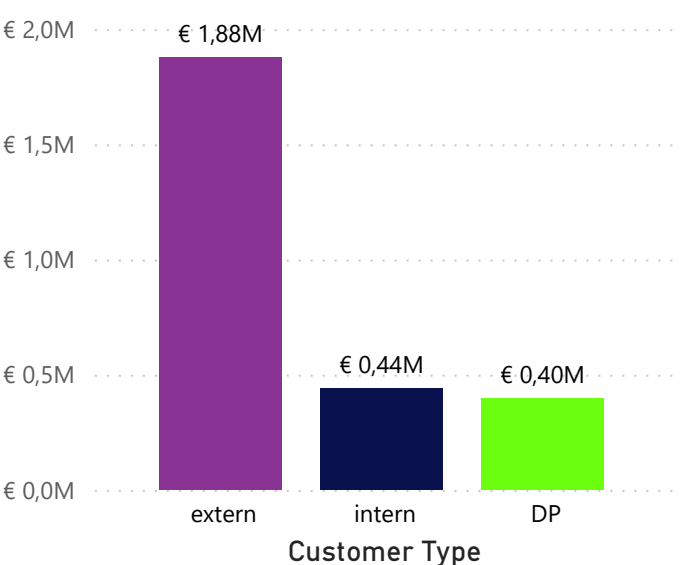
Revenue by customer type



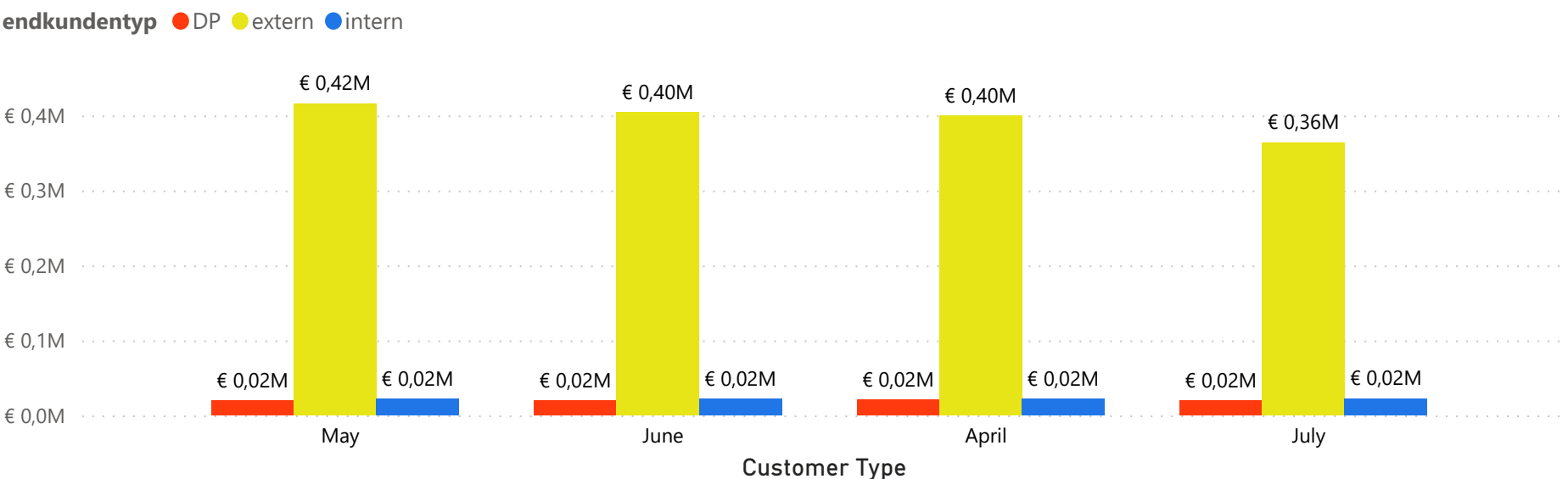
Revenue by customer type



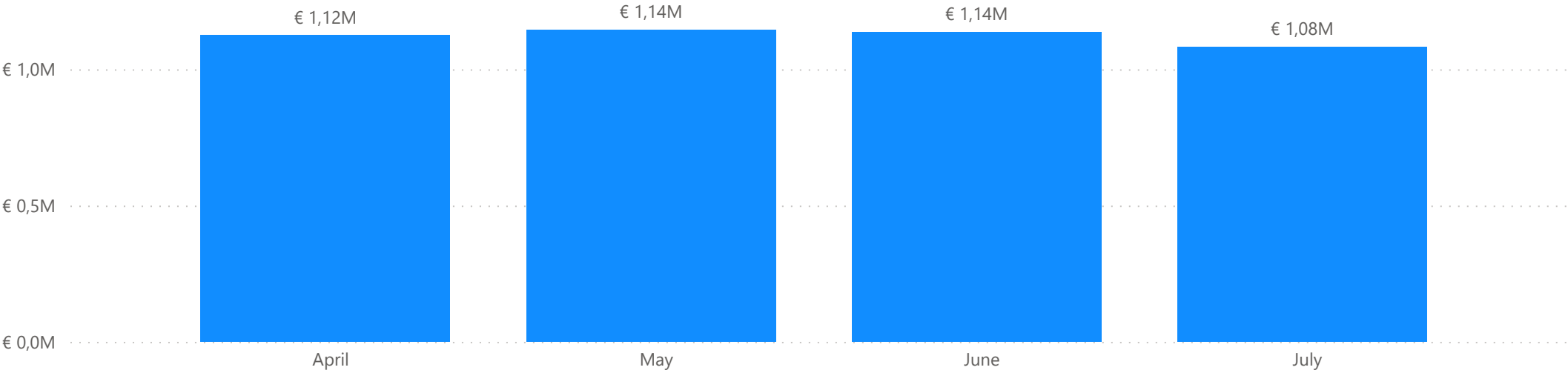
Revenue by customer type



Margin of customer type

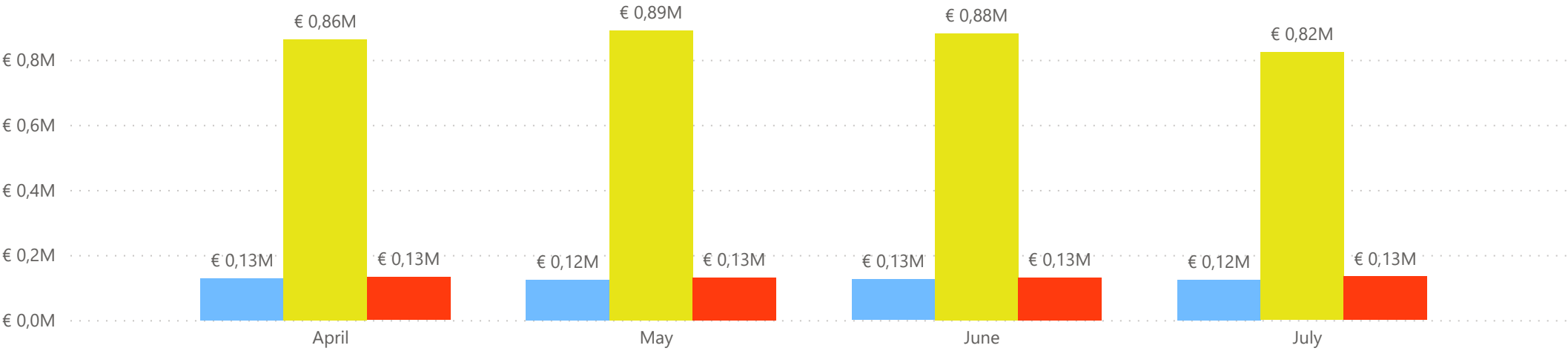


Monthly revenue growth rate



Monthly revenue growth rate

endkumentyp DP extern intern



cpo_name

All

Session Start	Session End	Total Net amount of CPO	Total Energy Charged	Total Minutes Charged
April	April	€ 674.308,70	2.190.331,91	28.374.949,00
Total		€ 674.308,70	2.190.331,91	28.374.949,00

Session Start	Session End	Total Net amount of CPO	Total Energy Charged	Total Minutes Charged
May	May	€ 677.788,33	2.209.321,15	29.998.164,00
Total		€ 677.788,33	2.209.321,15	29.998.164,00

Session Start	Session End	Total Net amount of CPO	Total Energy Charged	Total Minutes Charged
June	June	€ 680.979,47	2.182.560,89	28.620.177,00
Total		€ 680.979,47	2.182.560,89	28.620.177,00

Session Start	Session End	Total Net amount of CPO	Total Energy Charged	Total Minutes Charged
July	July	€ 669.258,66	2.142.825,27	27.252.111,00
Total		€ 669.258,66	2.142.825,27	27.252.111,00

Month	Charging Session End	Charging Session Start	Total Net amount of CPO	Total Energy Charged	Total Minutes Charged
April	188	08:54:00	€ 988,70	3.388,41	39.550,00
June	202	07:55:00	€ 983,20	3.424,69	46.948,00
April	188	07:58:00	€ 963,27	3.396,20	44.765,00
June	190	08:42:00	€ 941,33	3.230,71	45.519,00
May	200	08:26:00	€ 939,54	3.217,40	49.169,00
May	200	07:53:00	€ 916,97	3.347,93	54.430,00
May	175	08:07:00	€ 916,86	3.171,90	41.986,00
May	194	07:42:00	€ 912,43	3.281,56	62.510,00
July	171	08:46:00	€ 911,15	3.010,95	32.944,00
May	187	07:52:00	€ 910,30	3.323,59	47.748,00
May	208	07:56:00	€ 897,20	3.187,39	52.702,00
April	183	07:55:00	€ 896,39	3.230,00	48.148,00
May	183	08:44:00	€ 878,76	3.019,41	40.892,00
May	184	08:23:00	€ 878,20	3.042,79	45.329,00
May	171	08:11:00	€ 877,34	2.964,81	40.485,00
June	184	08:01:00	€ 873,12	3.072,96	44.957,00
May	173	08:09:00	€ 872,31	3.019,82	39.560,00
June	168	08:31:00	€ 869,40	2.941,48	41.350,00
June	165	08:06:00	€ 860,40	3.044,40	38.196,00
Total	568258		€ 2.710.439,31	8.751.958,81	115.450.619,00

